entitled to the benefit of the filing date of the parent or prior application for purposes of overcoming prior art.

You can also file a continuation of a continuation. In fact, it's theoretically possible to file an unlimited sequence of continuation applications. The PTO has attempted, but so far failed, to implement rules to limit the number of continuations. Also, if an issue has been reached in a parent application, the examiner can, and often will, make the first OA final in a continuation application or will make the next OA final after a continuation is filed. In other words, a continuation application will be quickly rejected unless you truly come up with a different slant on or definition of your invention that was not previously considered by the PTO.

If you want to delete any inventors when you file a continuation, you may do so by including a simple request on a separate form. All inventors named in the prior application should sign the form.

As with a regular application, you'll receive your email acknowledgment or postcard back with the filing date of (and a new serial number for) your continuation. Thereafter, you'll receive a filing receipt and the first Office Action in due course.

If the claims that are finally allowed in a continuation application, or divisional application (see Section D, below), differ significantly from the claims originally presented in the parent application, file a Supplemental Declaration (Form 13-3) before or when you pay the issue fee.

Filing a continuation application is very similar to filing a regular, original application. You must prepare the continuation like an original application as in Chapter 10. I.e., provide a complete new copy of the specification and claims, and drawings. You should amend the specification at the beginning (under "CROSS-REFERENCE TO RELATED APPLICATIONS") with the following sentence:

"This is a co	ntinuation of application	ı Ser. Nr
/	, Filed	, <i>now</i>
abandoned	[or now Patent Nr	[fill in later],
granted	[fill in later]]."	

Rewrite the claims as you want them and number them from number 1, and so forth. Prepare and sign a new patent application declaration (PAD—Form 10-1). If you are going to file by mail, fill out a Patent Application Transmittal (Form 10-2) and a Fee Transmittal (Form 10-3) as before, except you should also fill out Block 18 in Form 10-2 to refer to the parent case. Don't forget the return postcard. You must get the continuation application on file while the parent case is pending, so if mailing it, make sure you allow enough mailing time, or you can use Express Mail with Form 10-2 as explained in Chapter 10. (Don't use a Certificate of Mailing.) If you want to file the continuation electronically, go to the PTO's electronic filing website as instructed in Chapter 10 and fill out the forms and a new ADS (application data sheet) on your computer and file the specification, claims, drawings, declaration, and ADS in PDF format as before. In the ADS, in the "Domestic Benefit/National Stage Information," under "Prior Application Status" select "Pending"; for "Continuity Type" select "Continuation of"; and fill in the Prior Application's Ser. Nr. and Filing date. Your continuation will receive a new serial number and filing date, but it will be entitled to the filing date of the parent case.

You also have to file an IDS again. If you're filing by mail, prepare the cover letter (Form 10-5) and the actual IDS Forms (10-6) (use a photocopy of the IDS in your parent case but change the Serial Number and the filing Date), but you don't have to file the references again if your IDS cover letter refers to the IDS in the prior case. Just type the following on Form 10-5:—"Pursuant to Rule 98(d), the references listed on attached Forms SB/08 (A and B) are not enclosed because these were supplied in the parent case, Ser. Nr. \_\_\_/\_\_\_\_\_." If you're filing electronically follow the instructions in Chapter 13 for filing an IDS online. You may file the IDS when you file or up to three months later.

**Changing Examiners.** If you feel that the examiner in your parent case was unduly tough, it may be possible to get a different examiner in your continuation case by claiming your invention differently. The examining division to which a patent application is assigned is determined by the class and subclass to which the application is assigned. The class and subclass is in turn determined by the subject matter of the narrowest (longest or most specific) claim in the case.

TIP

**EXAMPLE:** Suppose you've invented a new gear for a bicycle and the narrowest claim of your parent case recites the fine details of the gear per se. Your case will be assigned to an examining division in the "gear" arts. If your "gear" examiner is a hardnose, you'll probably be able to get it into bicycles, a different examining division, by adding the bicycle to your narrowest claim. You can do this by providing a "bicycle" preamble for the claim (see Chapter 9) or by actually reciting other parts of the bike in the body of the claim. If your narrowest claim is directed to a bike, your whole case will be classified in the bike division, and you'll have a different examiner.

Obviously, this maneuver can't be done in every instance. You should do some research on the PTO's Examining Division art assignments (see the "Patent Examining Corps" page of any recent Official Gazette) to make sure your end run around a particular examiner will work. Lastly, in an effort to get a new examiner, it also helps to change the title of your invention to one that is commensurate with your revised narrowest claim. For example, change "Gear with Anti-Backlash Pawl" to "-Bicycle Pedal Drive Gear-."

#### SEE AN EXPERT

Changing examiners is one of several situations where I believe a consultation with a patent attorney or agent may be called for, due to the artsy nature of claims drafting. (See Chapter 6, Section E.)

CAUTION

Ő 20-Year Term. Under GATT Law, if you file an RCE or continuation application (or a continuation of a continuation) and get a patent on your RCE application or continuation, the patent will expire 20 years after the filing date of your first, original, or parent application. So it behooves you to file any RCE application or continuation as soon as possible and to prosecute it diligently if you don't want your monopoly to be shorter than the former 17-year term. Since any continuing application (continuation, division, or CIP) will expire 20 years from the filing date of its parent case, before filing any continuing application, consider whether you'll really need to rely upon the parent case's filing date. If you're certain that no adverse prior art has issued since the parent's filing date, you can have any new case expire 20 years from its filing date (rather than from the filing date of the original case) if your new case doesn't claim priority of your original case, i.e., if you file it as a regular patent application, rather than as an extension.

# C. Request for Continued **Examination (RCE)**

Requesting a Continued Examination (RCE) of an existing application has the same effect as filing a continuation application but without going through the paperwork of filing a new application. The applicant simply sends in a form, pays an RCE fee, and continues prosecuting the same application. Prosecution continues as if there were no final action. In other words, filing an RCE is a way of buying your way out of a final action so you can continue prosecution for one or two more go-arounds, as in the old days.

In order to file an RCE, prosecution in the application must be "closed"-that is, the last OA must have been a final action, a notice of allowance, or some other action closing prosecution. Also, the application must be a regular utility application (not a PPA or design application). When a patent issues on an RCE, the heading of the patent will not indicate that it's based on the RCE.

When you file an RCE, the PTO uses your same file jacket, papers, Serial Number, and filing Date. The procedure is covered by the PTO's Rule 114 and the RCE Transmittal Form (Form 14-1/PTOSB/30).

To file an RCE, simply do the following:

- If filing by mail, complete Form 14-1.
- Prepare a check or CCPF (Form 10-4) for the RCE fee (large or small entity-see Appendix 4, Fee Schedule). Note that the RCE fee is less than a new filing fee and is fixed regardless of the number of claims in the application.
- Prepare an amendment containing the new claims you desire to prosecute or check the appropriate block on Form 14-1 if you want to have your Amendment under Rule 116 entered.
- If you file by mail, attach a receipt postcard (see Chapter 10).

You must send your RCE before the period for response to the final rejection expires or before any time extensions you've bought expire. (For an explanation of purchasing extensions of time, see Chapter 13.) As is the case with an amendment, you can eFile, fax, or mail your RCE request on the last day of the period for response if you complete the Certificate of Mailing section at the bottom of Form 14-1. Since you're not filing a new application, you don't have to use Express Mail and you don't have to get the RCE on file before the period expires. Fax the papers to the PTO's central fax number or mail to Mail Stop RCE, P.O. Box 1450, Alexandria, VA 22313-1450.

If you're a registered eFiler you can file the RCE electronically at the PTO's Electronic Business site. Convert the completed RCE Transmittal Form (Form 14-1/ PTOSB/30), and amendment to PDF and file them as if filing an amendment. Pay the RCE fee on the PTO's site by credit card. You don't have to file a new IDS or ADS when you file an RCE.

For the Amendment, complete Form 13-1 exactly as you would do with a regular amendment. Then proceed as usual: Cancel the old claims and insert the new claims in the normal amendment manner, numbered in sequence after the highest numbered claim of the prior application. Under "Remarks," you should state, "The above new claims are submitted to be patentable over the art of record for the following reasons." Then give your reasons and arguments

in the same manner as you would for a regular amendment, as explained in Chapter 13.

Be sure to include all the claims you desire in the amendment, since the next OA after the RCE is filed may be made final if the examiner doesn't cite any new prior art. If you mailed your RCE, you'll receive your postcard back with the filing date of your RCE but no new serial numbers. After that, you'll receive the next Office Action.

If the claims that are finally allowed in either an RCE, continuation, or a divisional application (see Section D, below) differ significantly from the claims you originally presented in the parent application, you should file a Supplemental Declaration (Form 13-3) before or when you pay the issue fee.

Note that Divisional and CIP applications must be filed like a regular application under Rule 53(b). They cannot be filed via an RCE.

# **D.** Divisional Applications

A divisional application or "division" is "a later application for a distinct or independent invention, carved out of a pending application and disclosing and claiming only subject matter disclosed in the earlier or parent application" (MPEP 201.06). You should file a divisional application when (1) the PTO decides that two separate or distinct inventions have been claimed in the parent application (not permitted, since your filing fee entitles you to get only one invention examined), (2) you've agreed to restrict the parent application to the set of claims to one of the inventions, and (3) you want to get a patent on the other, nonelected invention. You don't have to file a divisional application on the other invention, and should do so only if you think it's important enough to justify the expense of a separate application and patent and you think it may be patentable. Divisional applications are so called because they cover subject matter that is "divided out" of the parent case.

A divisional application is entitled to the filing date of the parent case for purposes of overcoming prior art. The parent application of a divisional application can either issue as a patent or become abandoned if you feel the parent is not patentable over the prior art. The divisional must be filed as a complete new application under Rule 53(b), and, like the Rule 53(b) continuation application, will receive its own serial number and filing date for PTO administrative purposes. A patent issuing on a divisional application will show the serial number and filing date of the parent application; this will be the divisional's effective filing date. But remember that the divisional application must be filed while the parent is pending. Also note that you can file a division of a continuation application, and a continuation of a divisional application. (Definitely consult an expert if you get into these murky waters.)

Whether or not you're abandoning the parent case you'll have to proceed under Rule 53(b). To file by mail, send in a complete copy of the divisional application, including an Application Transmittal (Form 10-2), Fee Transmittal (Form 10-3), filing fee, drawings (see below), specification, claims, and abstract, PAD (Form 10-1), postcard, and optionally an ADS. Optionally, you may also file a Preliminary Amendment. Everything should be the same as if you were filing a completely new application (use the checklist in Chapter 10), with the following exceptions:

a. Add the following sentence to the specification under "CROSS-REFERENCE TO RELATED APPLICATIONS":

"This is a division of applica	tion Ser. Nr/
, Filed 20	, now abandoned
[or now patent Nr	[fill in later],
granted	[fill in later].]"

Also you should amend the specification, either directly on the copy of the specification you file, or by a Preliminary Amendment. Remove any matter directed exclusively to the embodiment or invention of the parent case, and make any editorial amendments you desire or which you've made in the parent case.

- b. Complete the Patent Application Transmittal (Form 10-2). Fill out box 18 to refer to the parent case and to indicate you're filing a divisional.
- c. Delete any nonapplicable figures from the drawings

   that is, any figures directed exclusively to the
   embodiment of the parent case. Make sure your
   specification and drawings conform to each other.
- d. You also have to file an IDS transmittal letter (Form 10-5) and the actual IDS Forms (10-6) (use a photocopy of the IDS in your parent case but change the Serial Number and the Filing Date). Do this when you file or up to three months later. You don't have to file any references again if your IDS cover letter refers to the IDS in the prior case. Just type the following on Form 10-5: "*Pursuant to Rule 98(d)*, *the references listed on attached Forms SB/08 (A and B) are not enclosed since these were supplied in the parent case, Ser. Nr.* \_\_\_/\_\_\_\_."

To supply drawings for a parallel divisional case (the parent case will be issuing), you have three choices:

 If you've made formal Mylar film or Bristol board originals of your drawings, you can file very good xerographic copies of these for your divisional's formal drawings.

- 2. You can file rough xerographic copies as informal drawings and file formal drawings later, as explained in Chapter 10.
- 3. If you've made CAD drawings, print out new copies.

To supply drawings for a replacement divisional case (the parent case will be abandoned), you have four choices: the three above choices (1, 2, and 3) for the parallel divisional case. Also, you can request (use a separate letter) that the drawings be transferred from the parent case, which is being abandoned, to the divisional case.

If you want to delete any inventors when you file a division, you may do so by including a simple request on a separate form. All inventors named on the prior application should sign.

If you want to file the divisional electronically, prepare your specification, drawings, and signed declaration as described above, fill out an ADS online, convert them all to PDF, and file from the PTO's Electronic Business site using similar procedures as used when filing a regular application. In the ADS, in the "Domestic Benefit/National Stage Information" portion, under "Prior Application's Status" select "Pending"; for "Continuity Type" select "Division of"; and fill in the Prior Application's Ser. Nr. and Filing date.

V

**Double Patent Warning.** You're not permitted to obtain two patents on the same invention. If you do, it's called "double patenting," (DP), a situation in which both patents may be held invalid. However, if in your parent case the examiner required you to restrict the application to one of several inventions, there's a special statute (35 USC 121) that helps you. This statute states that if you file your divisional(s) on the nonelected invention(s) after a requirement for restriction, you can do so with total immunity from DP. However, if the examiner didn't require you to restrict, and you're filing your divisional "voluntarily," you must be sure that it's to a clearly different invention than that claimed in the parent case. Otherwise, both patents can be held invalid for DP.

Once again, I recommend that you consult with a patent attorney in the event you (or the PTO) decide that a divisional application is indicated.

# 

**20-Year Term Warning.** The 20-year term warning for continuation applications in Section B also applies to divisional applications.

# E. Continuation-in-Part and Independent Applications

As defined in MPEP 201.08, "a continuation-in-part" (CIP) is an application filed during the lifetime of an earlier application by the same applicant, repeating some substantial portion or all of the earlier application and adding matter not disclosed in the earlier application. CIP applications are not common; they're used whenever you wish to cover an improvement of your basic invention, for example, if you've discovered a new material or a better design. (Remember, you can't add these to a pending application because of the proscription on "new matter" discussed in Chapter 13 and mandated by Rule 121(f).)

I discuss the various CIP situations, below.

Generally, the parent application should be allowed to go abandoned when a CIP is filed. However, if you do want the parent application to issue, you must be sure that the claims of the CIP application are patentably different—that is, they define subject matter which is unobvious over that of the parent application. Otherwise the CIP and parent application patent can both be held invalid for double patenting, unless you file a terminal disclaimer. (See Section I, below.)

The advantage of a CIP application over a separate application is that the CIP is entitled to the filing date of the parent application for all subject matter common to both applications. However, if any claims of the CIP cover subject matter unique to the CIP, such claims are entitled to the filing date of the CIP only.

If your "improvement" of your Basic Application is different enough to be unobvious over the basic invention, you can file an entirely separate, independent application, rather than a CIP. However, it's usually better to use a CIP application, since the common subject matter gets the filing date of the parent application.

**EXAMPLE 1:** Suppose you've invented a bicycle gear with a new shape. You've claimed this shape in a patent application, which I'll call the parent application. After you file the parent application, your research shows you that the gear works much more quietly if it's made of a certain vanadium alloy (VA). The VA isn't patentable over the invention of the parent case and your parent case's claims cover the gear no matter what material it's made of. However, since the VA works much better, you'd like to add a few dependent claims specifically to cover a gear made of the VA. In this way, if there's an infringer who copies your gear made of the VA, you can show the judge that the infringer is infringing your specific as well as your broad claims. Also, you

will have specific claims to VA to fall back on if your broad claims are held invalid. You can't add the VA to the specification or the claims of the parent case, since it would be verboten "new matter." The solution: File a CIP, describing the VA in the specification, keep all of the original claims, and add a few dependent claims that recite that the gear is made of VA. To avoid any possibility of double patenting, you should abandon the parent case or file a terminal disclaimer (see Section I), since the VA isn't patentable over the invention of the parent case. For purposes of clearing the prior art, your broad claims to the gear shape per se will get the benefit of the parent case's filing date. However, the claims to the gear made of the VA will be entitled only to the later filing date of the CIP.

**EXAMPLE 2:** On the other hand, suppose your gear shape works well, but you've come up with a related, but nonobvious different shape that works better. That is, the new shape is patentable over the invention of the parent case. You should file a CIP with claims to the new shape and continue to prosecute the parent case to a patent. The CIP's claims generally will be entitled to only the CIP's filing date. However, their CIP status will entitle you to refer back to the parent's filing date to show when you came up with the underlying concept common to the parent and CIP gears. This will be useful in case the CIP is ever involved in litigation or an interference.

**EXAMPLE 3:** Lastly, suppose your gear shape works well, but you come up with an unrelated, and nonobvious different shape that works better. You should file a new, independent application, not related to the "parent," with claims to the new gear shape. The two applications would be entirely separate.

You can file a CIP of a continuation or divisional application or vice versa in either case. It's also theoretically possible to file an unlimited number of successive CIP applications to cover successive improvements. There have been rare cases where inventors have filed chains of CIPs with as many as eight or more applications, each of which issued into a patent.

If you are abandoning the parent case, you may claim whatever you want in the CIP, provided that the specification supports the claims. Only those claims that are supported by the specification of the parent case will be entitled to the filing date of the parent case. If the claims of the CIP are patentably different from those of the parent case, and the parent case issues, you don't need to

#### If You Want to Broaden the Claims by Reissue

If you wish to broaden the claims of your patent through a reissue application, you must do so within two years from the date the original patent issued. Moreover, anyone who manufactures anything between the issue dates of the original patent and the reissue patent that infringes the broadened but not the original claims is entitled to "intervening rights." These preclude a valid suit against this person for infringement of the reissue patent's broadened claims. (35 USC 251, 252.)

**EXAMPLE:** Suppose you invent a new gear shape and get a patent, but unfortunately you included an unnecessary limitation in your independent claims as filed, namely they all recite that the gear is made of carbon steel. If you discover your error within a two-year period after your patent's issue date, you can file an application to reissue the patent with broader claims—that is, claims that specify only the gear's shape and not its material. Your patent will be reissued with the broader claims. However, suppose that an infringer (Peg) made gears with your inventive shape, but out of aluminum, between the date of your original and reissue patents. Peg's aluminum gears would not infringe the claims of your original patent, but they would infringe the broader claims of the reissue. Nevertheless, Peg can continue to make her aluminum gears with impunity since she has "intervening rights" by virtue of her manufacture of the aluminum gears in the interim.

Note that a reissue can't be filed to "recapture" subject matter you deliberately gave up in the original case. In the example above, suppose that in your original case you simply recited "a gear" in the claims, but during prosecution you added that the gear was made of nylon to define over the prior art. Since this was a deliberate, conscious act, you aren't permitted to eliminate the "nylon" limitation (and thus "recapture" your broader claims) in a reissue. file a terminal disclaimer. If the claims of the CIP are not patentably different from those of the parent case, you must file a terminal disclaimer to avoid double patenting.

If you're filing the CIP by mail, you must use the same procedure (Rule 53(b)) as outlined above for filing a divisional when the parent case will issue, except substitute or check "continuation-in-part" for "divisional" in the Transmittal Letter (Form 10-2) and specification. Don't forget the filing fee and postcard.

If you're filing the CIP electronically, use the same procedure as above for filing a continuation or divisional electronically. Also use the checklist in Chapter 10. The new subject matter in the CIP and any claims directed to it will be entitled to the CIP's filing date, not the filing date of the parent case.

As with continuation and divisional applications, you also have to file an IDS cover letter (Form 10-5) and the actual IDS Forms (10-6) (use a photocopy of the IDS in your parent case but change the Serial Number and the Filing Date). File the IDS when you file the CIP or up to three months later. However, you don't have to file the references again if your IDS cover letter refers to the IDS in the prior case. Just type the following on Form 10-5:

"Pursuant to Rule 98(d), the references listed on attached Forms SB/08 (A and B) are not enclosed since these were supplied in the parent case, Ser. Nr. \_\_\_\_/\_\_\_\_\_."

If you want to delete any inventors when you file a CIP, you may do so by including a simple request on a separate form. All inventors named on the prior applications should sign.

If you're filing an independent application (rather than a CIP), do it in the usual manner (see Chapters 8 through 10), except that you can add the following sentence to the CROSS-REFERENCE TO RELATED APPLICATION part of specification:

"This application is related to application Ser. Nr. \_\_\_\_\_\_, Filed \_\_\_\_\_\_, now patent Nr. \_\_\_\_\_\_, granted \_\_\_\_\_\_."

If you want to abandon any parent case, you can do so in a separate letter or by not responding to an Office Action.

# 

**20-Year Term Warning.** The 20-year term warning for continuation applications in Section B also applies to CIP applications.

# F. Reissue Applications

As stated in MPEP 201.05, "a reissue application is an application for a patent that takes the place of an unexpired patent that's defective in some one or more particulars." Parts 1400 to 1401.12 of the MPEP discuss reissue applications extensively. Suppose you've received a patent and believe that the claims are not broad enough, that they're too broad (you've discovered a new reference), or that there are some significant errors in the specification. To remedy this, you can file an application to get your original patent reissued at any time during its term. (See "If You Want to Broaden the Claims by Reissue," above.) The reissue patent will take the place of your original patent and expire the same time as the original patent would have expired.

To file a reissue application you must:

- Reproduce the entire specification of the original application (a copy of the printed patent pasted one column per page is acceptable), putting brackets around matter to be canceled and underlining matter to be added. When the reissue patent issues, it will include the brackets and underlining.
- Supply a request for a title report on the original patent (see Fee Schedule for amount) and offer to surrender the original patent deed.
- Provide a declaration stating you believe the original patent to be wholly or partially inoperative or invalid and referring to and discussing at least one error in the patent. See Patent Rules 171-179.

Reissue patents are relatively rare and are identified by the letters "RE" followed by a five-digit number, for example, "Patent RE 26,420."

Although the procedure has been somewhat simplified recently, it is still relatively complicated, so I suggest that you consult a patent lawyer if you are interested in filing a reissue.

# 

**Reissue Warning.** If you file a reissue, all of the claims of your original patent will be examined and can be rejected. Thus you should consider whether you want to take this chance before filing a reissue.

# G. Statutory Invention Registration (SIR) and Defensive Publications

Suppose you've filed a U.S. application and for some reason don't wish it to issue as a patent, or can't obtain a patent on it. However, you want to be absolutely sure that no one else will ever be able to obtain a patent on it. This can occur if you're manufacturing a product embodying the invention. You can elect to have an abstract of your application published in the Official Gazette and have your entire application published like a patent. This purely defensive procedure is called a "Statutory Invention Registration" (SIR). It will cause your invention to become a prior-art reference, effective as of its filing date. The SIR will thus preclude anyone else from obtaining a patent on the invention, provided no one else filed an application on the invention before yours. Your application will then be printed and published like a patent, but you won't have any monopoly rights. (You will retain the right to revive your application and get into interference if a patent or application is discovered that claims your invention.) If you do choose to convert your application to a SIR, follow PTO Rules 293-297 and 17(n) or (o).

I don't recommend use of the SIR procedure because of the generally higher fee required-it's cheaper to publish your own book about your invention or to list it with an invention register. One invention register is Research Disclosure Magazine (www.ResearchDisclosure.com). You can publish the details of your invention on your own website, or use an Internet publishing service such as IP.com (www.ip.com). If you use your own website, your publication should be a good defense if any later-filed patents are asserted against you, but if you use a service, the patent examiners are more likely to search it and use it to reject any such later-filed patents. If you have your invention published this way, the effective date of publication will be later than your filing date. However, the cost is generally much less and the later date won't make any difference unless someone has filed on the same invention before you publish it.

## **H.** Substitute Applications

The term "substitute" is defined in MPEP 201.09 as "an application that is in essence a duplicate of an application by the same applicant that was abandoned before the filing date of the later case." A substitute (also called a "re-file") can be filed for the same purpose that you can file a continuation, division, or CIP. That is, you can file a substitute to continue prosecution that you didn't complete, to cover a different invention, or to cover an improvement invention.

I hope you never have to file a substitute application, since it doesn't get the benefit of the filing date of the earlier case. This is because it wasn't filed while the earlier case was pending. Thus any prior art that issues after the filing date of the earlier case and before the filing date of the substitute case is good against the substitute case. Suppose, however, that you somehow abandon your application (not your invention) and you can't successfully petition the Commissioner of Patents to revive the application (see Chapter 13). You still may be able to cover your invention by filing a substitute application, assuming significant prior art hasn't been published in the meantime.

There are no special forms or procedures for filing a substitute application; just file it like you would a regular patent application, except that you can add a reference in the specification to the prior case. As stated, you won't get the benefit of your prior case's filing date. However, the date of the parent case may be useful if you ever have to swear behind a reference (see Chapter 13) or prove earlier conception and/or reduction to practice, such as in case of an interference. (See Chapter 13, Section K.) If your substitute application issues into a patent, the patent will expire 20 years from the filling date of the substitute.

# I. Double Patenting and Terminal Disclaimers

Double patenting (DP) is a situation that exists when one person or entity obtains two patents on the same invention, or on two inventions that are not patentably distinct. It's very important to avoid DP, since both patents can be held invalid by a court. Also, if the PTO sees that you have two applications pending that aren't patentably distinct, they will reject them on the grounds of potential DP. Thus, you must always be aware of the DP trap whenever you file a second case on any invention.

There are two types of DP: statutory DP and obviousnesstype DP.

In statutory DP, the two patents cover the same invention. This situation is prohibited by 35 USC 101, which says that "Whoever discovers any new and useful [invention] ... may obtain a patent therefor ...." This means that an inventor may obtain only one patent for an invention, not two patents. Statutory-type double patenting is absolutely prohibited and cannot be overcome by a terminal disclaimer.

In obviousness-type DP, an inventor obtains two patents on respective inventions which are not identical, but which are also not different enough to be considered unobvious over each other. This situation is prohibited by judicial decisions, because a second patent will usually extend the inventor's monopoly beyond the expiration date of the first patent. However, obviousness-type DP can be overcome by filing a terminal disclaimer (TD) in the later application so that any patent issuing on it will not extend beyond the expiration date of the first patent and to ensure that both patents will continue to be owned by the same entity. (Rules 130(b) and 321(b).) Also, obviousness-type DP can be avoided if your examiner has required restriction. As explained in Section D, above, under "Double Patent Warning," a special statute (35 USC 121) states that you have total immunity from DP if you file a divisional after the examiner required restriction.

Under a TD, you agree to give up the terminal (end) period of your second patent so that both patents will expire on the same date, and will continue to be commonly owned, thereby eliminating the harm to the public interest (extension of monopoly beyond normal term or prohibiting a second patent that is not patentably different from issuing to a different entity) of double patenting. Although I don't provide instructions on preparing and filing TDs (the practice is tricky) I want to make you aware of their existence so you'll know what options are available and when to consult an attorney. If you feel brave enough to venture into this area alone, TD forms and the filing fees are available on the PTO's website.

# J. Summary

A patent applicant can file a number of possible supplements from an original, parent, or base patent application. If the base application has two or more inventions and is restricted to only one of these inventions, a *divisional application* may be filed to cover the other invention. If you've gotten a final action in the base application and want to submit new claims and continue prosecution, you may file a *continuation application* or a *request for a continuing examination* (RCE). If you develop an improvement on the invention of the base application and want to claim it specifically and still keep the filing date of the base application for the base invention, you may file a *continuation-in-part application* (CIP). The divisional, continuation, RCE, and CIP all get the benefit of the filing date of the base application, but also expire 20 years from the base application.

If you come up with a substantially different improvement or new invention, it's best to file an *independent application*. If you get a patent and discover an error in it, such as claims that are too narrow, you can file a *reissue application* to have the patent reissued. The reissue patent takes the place of the original patent and expires when the original patent would have expired. You cannot use a reissue patent to claim (recapture) subject matter that you voluntarily gave up in the original case; any reissue with broader claims must be filed within two years from the original patent and is subject to the intervening rights statute.

If you can't get or don't want to get a patent on an invention, but want to prevent someone else from getting a patent on it, you can *defensively publish* your application privately or convert your application to a *Statutory Invention Registration* (SIR). A SIR is relatively expensive to file, but can be converted back to a regular application in case of an interference and it is prior art as of its filing date.

If you abandon your application and want to file on it again, you will have to file a *substitute* application; such an application has no connection to the base application. No one may legally receive two patents for the same invention since this would constitute statutory *double patenting*. Also no one may legally receive two patents for two inventions that are not patentably different since this would constitute *obviousness-type double patenting*. However *obviousnesstype double patenting* can be avoided by filing a terminal disclaimer so that the two patents will expire at the same time.

# CHAPTER

# After Your Patent Issues: Use, Maintenance, and Infringement

Α.	Issue Notification	413
В.	Press Release	413
C.	Check Your Patent for Errors	413
	1. If the Errors Aren't Significant	413
	2. Certificate of Correction	413
D.	Patent Number Marking	414
E.	Advertising Your Patent for Sale	415
F.	What Rights Does Your Patent Give You?	415
	1. Enforceable Monopoly Against Manufacture, Use, Sale, Offer for Sale, Importing, Etc	<i>(</i> 15
	<ol> <li>Property Rights</li> </ol>	
	3. Medical Procedure Exemption	
G.	Be Wary of Offers to Provide Information About Your Patent	
н.	Maintenance Fees	418
I.	Legal Options If You Discover an Infringement of Your Patent	420
J.	What to Do About Patent Infringement	421
к.	Product Clearance (Can I Legally Copy or Make That?)	426
	1. Common Misconceptions	426
	2. Find Out If There's an Applicable Patent and Whether You Will Infringe It	427
	3. What to Do If an In-Force Patent Is Applicable	428
	4. If No In-Force Patent Is Applicable	429
L.	Citing Prior Art Against Patent Applications and Patents	429
	1. File a Passive Citation Against Your Own Patent Application (Rule 97)	429
	2. File a Passive Citation Against a Published Patent Application (Rule 99)	429
	3. File a Protest Against a Pending Application (Rule 291)	429
	4. File a Passive Citation Against a Patent (Rule 501)	430
	5. Request Reexamination (Rules 510 and 902)	430
M	. The Court of Appeals for the Federal Circuit (CAFC)	430
N.	Using the Reexamination Process to Reduce the Expense of Patent Infringement Suits	<i>(</i> ,21
	ratent niningement suits	43 I

O. Jury Trials	431
P. Arbitration	432
Q. How Patent Rights Can Be Forfeited	432
R. Your Patent Is Subject to Interference for One Year	433
S. Tax Deductions and Income	433
T. Patent Litigation Financing	433
U. Summary	434

#### **Inventor's Commandment 30**

Once your patent issues, check it for printing errors, consider patent marking if you manufacture a product covered by the patent, be alert for infringements, and pay three maintenance fees (3.0 to 3.5, 7.0 to 7.5, and 11.0 to 11.5 years after issue) to keep it in force. You should also monitor all products in the field of your patent to discover any possible infringements.

# A. Issue Notification

Several months after you pay the issue fee (Chapter 13), you'll usually receive an Issue Notification. This will indicate the number and issue date of your patent (commonly within two weeks after you receive the notice). On the issue date, which will usually be a Tuesday, the patent will be granted, published, and mailed to you so that several days later you'll receive your patent deed (also called "letters patent"). This consists of a copy of your patent on stiff paper, a fancy jacket, seal, and ribbon. You'll also receive (separately) the printed copies of your patent if you ordered them when you paid your issue fee. The *Official Gazette–Patents*, which is usually published electronically on the Tuesday of grant, will list the highlights of your patent. (The PTO publishes patent applications in which a Nonpublication Request has not been filed online every Thursday.)

## **B.** Press Release

You may wish, when you learn the number and date of your patent, to prepare a press release about it. See any book on advertising to learn how to prepare a press release; it should cover the six facets of reporting:

"I had six honest serving men They taught me all I knew; Their names were WHERE and WHAT and WHEN And WHY and HOW and WHO."

—Rudyard Kipling

Make your headline and text simple and short (250 words maximum), yet interesting and catchy—for example, "Midgeville Inventor Gets Patent on Jam-Free Bike Mechanism." Be conversational; don't use jargon or technical language. Type on only one side of the paper, double spaced, and include your name, address, phone number, and "For Immediate Release" at the top. If you have more than one page, number and type "more" at the bottom of each page (except the last) and staple the pages together. Type "30" or "###" at the end. If you have an interesting or important invention, send a letter or copy of your PR (as soon as you get the issue notice) to N.Y. Times Patent Columnist, 229 West 43d Street, New York, NY 10036, and States News Service, Fax 202-737-1851. They may mention your patent in their regular column when your patent issues. Also send the PR to your local papers and trade magazines (each with a copy of your patent) on the day you get the patent. You can make extra copies of your patent from the deed, the printed copies, or download them from the Internet (see Chapter 6 for more on obtaining patent copies). One source for getting publicity is Publicity Goldmine (www.publicitygoldmine.com).

# C. Check Your Patent for Errors

First, proofread your patent carefully, preferably aloud with a friend or coworker. Carefully examine the information in the heading of the patent—serial number, filing date, title, your name, etc.—to make sure all is correct. Then read the patent word for word and compare it with the application in your file as amended during the prosecution phase.

If you find errors, you have several possible courses of action.

#### 1. If the Errors Aren't Significant

If the errors aren't significant, that is, if the meaning you intended is obvious and clear, the PTO may not issue a Certificate of Correction, but you should make the error of record in the PTO's file of your patent. To do this, simply write a "make-of-record" letter to be put in the file of your patent, listing the errors you found. This letter should be captioned similarly to Form 15-1 with the patent number, issue date, and patentee(s) name(s) and should be headed, "Make-of-Record Letter for Errors in Printed Patent." It should then list all the errors in the patent. File the letter by mail, fax, or online if you're a registered eFiler.

# 2. Certificate of Correction

If any of the errors you discover are significant, that is, if the meaning is unclear because of a wrong reference numeral, missing or transposed words, failure to include a significant amendment, any errors in the claims, etc., you may obtain a Certificate of Correction. If the errors are the fault of the printer, the PTO will issue the Certificate of Correction free. If the errors are your fault, that is, they appear in your file as well as in the printed patent, you still can get a Certificate of Correction. However, the error must be of a clerical or minor nature and must have occurred in good faith. Examples are a wrong reference numeral or an omitted line or word. (The fee for a Certificate of Correction to fix your error is listed in Appendix 4, Fee Schedule.) To obtain a Certificate of Correction (printer's fault or yours), do the following:

**Step 1:** Fill out Forms 15-1 and 15-2. In Form 15-1 (the request letter), insert the patent number, issue date, patentee(s), Ser. Nr., filing date, and the date you mailed the form. Check paragraph 2 if the error is the fault of the PTO; check paragraph 3 and insert the amount from the Fee Schedule if the error is your fault.

In either case (whether you checked paragraph 2 or 3), in paragraph 4 list the places in the application file where the errors occurred and explain who was at fault; for example:

"4. Specifically, on p. 4, line 12, of the specification, applicant erroneously typed '42' instead of '24' and neither applicant nor the examiner detected this error during prosecution."

or

"4. Specifically, on p. 4, line 12, of the specification, the reference numeral '24' has been erroneously printed by the GPO in the patent as '42' instead of '24.""

Step 2: Complete the caption of Form 15-2 with the patent number, issue date, and inventor(s). (The PTO also furnishes carbon sets of the Certificate of Correction form for free.) In the body of Form 15-2, indicate the necessary corrections to the actual printed patent by (a) sandwiching existing words to be changed, deleted, or followed by an insert with quotes and (b) sandwiching words to be inserted with dashes; for example:

"Col. 3, line 54, change 'the diode' to —varistor 23—."

"Col. 4, line 21, after "a" insert —red—. "Col. 5, line 58, delete "the former."

Put your return address and the patent number on the bottom of Form 15-2.

Step 3: If you're a registered eFiler you can file the Request and the Certificate by EFS-Web, but if not, send one copy of completed Form 15-1 and two copies of completed Form 15-2 to ATTN: Certificate of Correction Branch, Commissioner for Patents, P.O. Box 1450, Alexandria, VA 22313-1450, with a receipt postcard, and a check for the correct amount

if the error was your fault. You'll get an approved copy of your Form 15-2 back in several months and the PTO will affix copies of it to the copies of your patent that it maintains in its storage facilities and will include the Certificate as the last page of the patent on its Internet site.

# D. Patent Number Marking

If you already have sales blurbs promoting your invention, change them to indicate that your invention is "patented" rather than "patent pending." If you, or a licensee of yours, is manufacturing a product embodying the invention, you should consider marking your product with the patent number.

A section of the patent laws (35 USC 287) states that products embodying a patented invention may be marked with the legend "Pat." or "Patent," followed by the patent number. If you make or sell products embodying your invention that are properly marked, you can recover damages from any infringers you sue from the date you began marking, whether they see your notice or not. If you make or sell products but don't mark them with your patent number, or mark them "Patented" without the number, your rights are reduced and you can recover damages only from the date you notify the infringer of infringement, or from the date you file suit against the infringer, whichever is earlier.

You should do the actual marking on the product itself, on its package, or by means of a label affixed to the product.

Suppose you don't manufacture any product embodying the invention, or if the invention relates to a process that's not associated with a product and hence can't be marked. In these cases you can recover damages from an infringer for the entire period of infringement without marking.

The disadvantage of patent marking is that any sophisticated person who wants to copy your product can easily see the number of your patent, order the patent, read its claims, and attempt to design around the claims of your patent. If you don't mark your product, the potential infringer can still probably get this same information, but only through a lot more expense and effort. In other words, by not marking you may depend in part on human inertia to protect your invention from being copied. Many companies, therefore, favor *not* marking their patented products, or simply marking them "Patented" without including the number. They rely on their own familiarity with the field to enable them to quickly spot and promptly notify any infringer of the existence of the patent. If you do mark, be careful because you can be subject to substantial damages if you mark improperly. A statute, 35 USC § 292, states that if you mark falsely with intent to deceive, you can be subject to \$500 in damages for each offense. In *Pequignot v. Solo Cups* (CAFC 2010), a patent attorney sued Solo to obtain damages because Solo marked its paper cup lids with the number of an expired patent. The court held that Solo was not liable for the \$500 penalty per lid because they marked on the advice of counsel and to save money in mold costs and prevent business disruption—that is, they had no intent to deceive. So if you do mark, make sure the patent's claims cover the product and the patent is still in force and maintenance fees have been paid up to date.

# E. Advertising Your Patent for Sale

If you still haven't licensed or sold your invention by the time your patent issues, you can advertise the availability of your patent for license or sale on the Internet or in one or more of several publications, such as:

- *Patent Official Gazette*, Commissioner for Patents, P.O. Box 1450, Alexandria, VA 22313-1450
- *The International Invention Register*, P.O. Box 547, Fallbrook, CA 92028
- *The Wall Street Journal, U.S.A. Today,* local newspapers in large cities, etc.

Contact the publications for listing information and fees. The Internet provides many opportunities for advertising

your invention and many sites provide methods for listing inventions for sale or license including Cool License (www.coollicense.com), and *Inventor's Digest* (www.inventorsdigest.com). Contact these sites for more information.

However, the number of patentees who make successful contacts by advertising their patents is relatively low. Your chances of a successful nibble will be far greater if you use the targeted, individual approach described in Chapter 11.

# F. What Rights Does Your Patent Give You?

Now that you've actually obtained a patent, you'll undoubtedly want to know exactly what rights you receive under it. While I've indicated that a patent provides a monopoly on the manufacture, use, and sale of your invention that expires 20 years from the filing date of your application (plus any extension granted by the PTO), I'll now specifically discuss what this means in the real world.

#### A Calculator That Determines Expiration Dates and Maintenance Fees

If you are uncertain as to the expiration date of a patent, there's an online Patent Calculator (www.ssjr. com) that can help. Enter your patent's Application File Date and Issue Date. If your patent issued from a parent application, enter the filing date of the originally filed parent application in the blank next to Earliest Effective Filing Date. Enter any Term Adjustment if an adjustment was granted by the USPTO. The calculator will then calculate the expiration date and maintenance fee calendar.

## 1. Enforceable Monopoly Against Manufacture, Use, Sale, Offer for Sale, Importing, Etc.

The grant of a patent gives you, or any person or entity to whom you "assigned" (legally transferred) your patent or patent application, a monopoly on the invention defined by the claims of the patent. The monopoly begins with the patent's date of issuance and expires 20 years (plus any extension granted by the PTO), from the date you filed your application (or the first application in the chain if your patent issued from a division, continuation, or continuation-inpart). (For applications issuing before 1995 Jun 8, the term is 17 years from issuance, and for applications filed before this date and issuing thereafter, the term is the greater of the 17- or 20-year term. The PTO will extend any term if you encountered a delay due to FDA processing of a new drug or medical device application, had to appeal or prosecute an interference, or had your application placed under a secrecy order. (35 USC 154-156.)) If the PTO published your patent application-usually 18 months after filing (unless you requested earlier publication)-and you actually notified an infringer of your patent application, you can recover damages from the infringer from the actual date of notification. (35 USC 154(d).)

Your monopoly gives you the right (35 USC 271) to bring a valid suit against anyone who does any of the following during the term of your patent:

- Makes, uses, offers to sell, sells, or imports the invention defined by the claims of your patent. (There is a DNA exemption which is too complicated to cover here. See 35 USC 271(e)(1).) Note also the medical exemption discussed in Section 3, below.
- 2. Files a new drug application on your invention in the U.S.

- 3. If your U.S. patent covers a process, imports a product made abroad by your patented process.
- 4. Induces infringement of your patent.
- 5. Offers to sell, sells, or imports a material component of your patented machine or process made especially for use in infringement of your patent and not a staple article of commerce with substantial noninfringing use.
- 6. Supplies in or from the U.S. a substantial portion of the components of your patented machine for assembly outside of the U.S.

You can use your ownership of the patent to obtain value in any of seven ways:

- 1. Sell the patent outright.
- 2. License others to make, use, and/or sell the patented invention in return for royalties under a variety of conditions, subject to the antitrust laws mentioned in the note below. (See Chapter 16 for a more detailed discussion about the sale and licensing of patent rights.)
- 3. Create a monopoly by preventing anyone else from making, using, or selling the invention. In this case you would manufacture the invention yourself (or have it manufactured for you) and charge more than you'd have to in a competitive situation. Xerox did this in the early days of photocopiers and Polaroid and Sony do it now with their instant film, cameras, and the one-gun Trinitron CRT. In other words, a patent will give you the right (within limits) to fix the price of your product—a capitalist's dream!
- 4. If accused of patent infringement, you may be able to assert your patent against the other patent holder and generate a cross-licensing arrangement to avoid paying royalties or having to stop infringing.
- 5. You can tout your patent in advertising.
- 6. The patent is a publication (as of its filing date) that will prevent others from patenting the same thing.
- 7. While a patent does not give you any immunity from infringing others' patents, if you are manufacturing anything and another patent holder charges you with infringement, you can sometimes use the patent to (a) show that your products are separately patentable and thus are not direct copies, and (b) prevent the infringer from using the doctrine of equivalents.

# IP

Antitrust Note. Occasionally, companies or individuals who own a patent or manufacture a patented invention use their patent to extend their monopoly in ways that violate the antitrust laws. For example, compulsory package licensing, compulsory price fixing, and other practices that impose undue restraints on free trade all violate the antitrust laws. This is very rarely a problem for the independent inventor but can occasionally raise problems for large corporations. For a discussion of antitrust law as it affects the use of patents, go to any law library and look for any books on patent-antitrust law. One text is *Antitrust Law Handbook 1999*, by William C. Holmes (West 1999). Also look under the heading "Patents," subhead, "antitrust," in any legal encyclopedia, such as *Corpus Juris Secundum*.

## **Extending the Effectiveness of Your Patent**

If you want to continue to make money from your creativity after your patent expires, you should plow back some of your royalties or proceeds from the sale of the patent for research. In this way you can invent further developments and improvements, and thereby get more and later patents so as effectively to extend your monopoly beyond its relatively short term. You can even file a new patent application on the improvements when you invent them, but withhold the introduction of products with the improvements until you've milked the market with the basic products. DuPont did this with its *Teflon* and *Teflon II*.

# 2. Property Rights

The law considers a patent to be personal property that its owner can sell, give away, or otherwise dispose of. It can even be seized by your judgment creditors, just like your car, a share of stock, or any other item of personal property. Although it's personal property, the actual patent deed you receive from the PTO has no inherent value; thus you need not put it in your safe-deposit box or take any steps to preserve it against loss. Your ownership of the patent is recorded in the PTO (just like the deed to your house is recorded by your county's Recorder of Deeds). If you lose the original deed, you can download copies, or the PTO will sell you copies of the printed patent (certified if you desire) and/or certified copies of a title report showing that you're the owner.

# 3. Medical Procedure Exemption

A few years ago, one physician sued another for infringement of a patented ophthalmic surgery technique. This upset the medical establishment, which used its considerable clout to get a federal statute enacted which exempts health care providers (for instance, doctors, nurses, and hospitals) from liability for performing medical procedures covered by in-force patents. (35 USC 287(c).) In view of this statute, it no longer makes sense to patent medical procedures, as such. However, the statute still allows patent owners to sue health care providers for any activity that infringes a patent on (a) a device, (b) a drug, (c) the use of a drug or device, or (d) a biotechnology process invention.

While this medical proceedings exemption statute is well-intentioned, most patent practitioners believe that it stifles innovation. An example will show why. A client of mine invented a new and promising ophthalmic technique that would help sight-impaired persons. He needed funding to develop it. When he asked me to prepare a patent application on it, I told him about the new law. He realized that even if he got a patent, he would not be able to enforce it against any medical practitioners who used the technique. He also realized that any patent he got would be worthless. Since it would not pay to develop it unless he could get a proprietary position, he dropped it and the world will not have the benefit of his potentially valuable innovation. Thus, many people with impaired vision who could have been helped will have to live with their impairment.

#### Important Notice

**To:** Owners of U.S. Patent # 4688283

Assignor

Our search of your U.S. patent shows the \_\_\_\_\_\_#]\_\_\_\_ most recent patents, issued after your patent, that the U.S. Patent Office has classified identically or crossreferenced in the same class and subclass as your patent.

You may want to determine if your patent dominates the later patents, the activity of competitors, and the latest state of the art.

For each of the later-issued patents we will send you the patent no., an abstract, a drawing, plus addressinformation on the inventor, and/or the owner or manufacturer for \$1.00 each, plus a service charge of \$60.00 if you return **THIS CARD** (or a copy) with your payment of \$96.00. Make check or money order to

(Name) payable on a U.S. Bank. Or send \$60.00 for a list of later patent numbers.

CD 60

1-2-3-4-1 Providing Patent Information Since 1976 1-2-3-4-2

#### Fig. 15A—Postcard Offer of Dubious Value

# G. Be Wary of Offers to Provide Information About Your Patent

Soon after being awarded a patent, a client of mine received an offer by mail, advising that an "article" about her patent was published and offering to send her a copy of the article for \$3.95. After anxiously sending in her money, she received the "article," a photocopy of a page from the PTO's *Official Gazette*, showing the usual main drawing figure and claim of her patent! Fortunately she was able to obtain a refund by threatening to call in the FTC and postal inspectors, but you may not be so lucky; new rackets originate all the time.

Another offer very frequently received by patentees, usually about a year or more after their patent issues, comes as a postcard, such as in Fig. 15A.

I believe this offer has marginal utility to most inventors, and at a very high cost. I wouldn't accept the offer, since almost all patents in which earlier patents are cited as references are very different and extremely unlikely to be of any value to the owner of the earlier patent. You can obtain the same service free on the PTO's site (www. uspto.gov) by clicking Patents, then SEARCH, then Patent Number Search, then enter the number of your patent, then click Referenced By. The site will then display a list of all subsequent patents that cite yours.

A third offer is the "Patent Certificate." This offer is sent to many patentees in an official-looking letter from Washington, marked "U.S. Patent Certificate," "For Official Use Only" (next to the postage stamp), and "Important Patent Information." In reality, it's from a private company that wants to sell you a nicely framed version of your patent. Needless to say, this product has no official value.

A fourth offer, definitely of questionable value, also comes on a postcard that states something similar to the following: "Our search of your patent has located X companies that manufacture, market, or sell products in a field allied to your invention." It offers to sell you the names of the X companies for a stiff fee, usually about \$80. If you want to find the names of the companies that are in a similar field, I strongly advise that you save your money. Instead take a trip to a store or library where you'll find plenty of suitable companies for free. (Use the techniques outlined in Chapter 11.)

A fifth offer is to include you in a compendium of inventors, such as a "Who's Who" of inventors, or an offer to sell you such a volume with your name included. Definitely not worth it, unless you like your ego stroked for a price.

A sixth recent scam comes in the form of an email to a patentee. The email states that it comes from a Japanese industrialist who is seeking to buy patents that cover inventions he can manufacture. A client traced back the email and found that the sender was a grifter based in Nigeria.

As a patentee, you may receive other offers along the lines of the foregoing. Be sure to investigate and think about it carefully (or ask a trusted advisor) before you follow up on any offer.

#### **Beware of Published Application Scams**

Recently I filed a PCT application for a client and the PTO published it in due course. Shortly afterward the client received an official-looking "bill" in the mail from an official-sounding organization in Florida, listing the details of his PCT application and asking for \$1,629.30 for "Charges For Registration." *This is a scam*. I complained about this to the Florida Attorney General and found that they were already investigating this organization for other scams. You may get a similar "bill" if your regular patent application is published, so beware. Ask an attorney or your own state's attorney general if you receive any similar "bill" that's not from a source with which you're familiar.

## H. Maintenance Fees

In 1983, a law was passed under which the PTO instituted a maintenance fee (MF) system. While MFs are new to the U.S., their use had been commonplace in most countries for decades. Under the U.S. MF system, your patent, when granted, will subsist in force for 20 years from the filing date of its application, provided three maintenance fees are paid.

If you don't pay any MFs, your patent will expire four years from grant. If you pay a first MF between years 3.0 and 3.5 from grant, the PTO will extend the patent to expire eight years from grant. If you pay a second (much higher) MF between years 7.0 and 7.5, the PTO will extend the patent to expire 12 years from grant. And if you pay a third and final (much higher yet) MF between years 11.0 and 11.5, the PTO will extend the patent to expire 20 years (plus any extension the PTO has granted), from filing. This information is presented in Fig. 15B, an MF timing chart. The adjustable arrow indicates that the expiration date varies, depending upon the length of pendency of the application. The online calculator in Section F above will calculate your maintenance fees for you.

To help you remember when to pay your MFs, I've provided an MF Reminder Sheet as Form 15-3; a sample is completed in Fig. 15C. You should copy this sheet and fill it out in ink—except write the year of MF I (three years after issue) in pencil on the top line and leave the last three columns in the table blank. Put the sheet at the end of your current year's calendar. Keep moving it ahead to the end of each new year's calendar at the end of each year, until the third year after issue when the fee is due. Write that the MF is due on the appropriate date on your calendar for the third

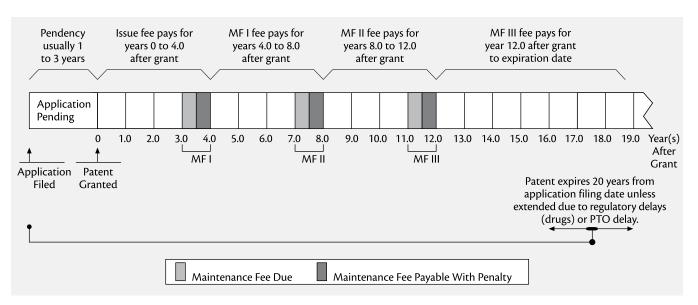


Fig. 15B—Maintenance Fee Timing Chart

			2002	2, 7	, 16
		ŗ	Next fee due: $\frac{2002}{yr}$	mo	date
		(	Write year in pencil an	d change after each	n payment)
Patent Nr.:5,03	32,015		Issued:	1995/7/16	5
Application Serial Nr.:	07/427,862		Filed:	93/10/27	
Title:"Shower Miri	ror with Valve"				
Patentee(s) (Inventor[s]//		T.R. Christiar	1501		
Assignee(s) (if any):		nc.			
Expires 13/10/27			(if all three	maintenance fe	es are paid). <sup>1</sup>
Maintenance Fee	Fee	Due	Sent Form		Received Receipt
Number	From:	То:	& Check <sup>4</sup>	Amount	Statement
I. Due 3.0 - 3.5 YAI <sup>3</sup>			99   8   16	\$ 320	99 / 9 /15
II. Due 7.0 - 7.5 YAI			02 , 8 ,12	\$ 1,020	02 , 9 ,14
III. Due 11.0 - 11.5 YAI	06 , 7 , 16	07 , 1 ,16	/ /	\$	/ /

year. Fill in the last three columns in the table. When you pay the first fee and receive your receipt statement, change the year at the top of the sheet to the seventh year after issue and repeat the process.

As indicated in Fig. 15B, if you forget to pay any fee during its normal six-month payment period, you can pay it in the six-month period (grace period) following its normal six-month payment period. However, as always, whenever you miss a PTO date you must pay a penalty or surcharge (see Appendix 4, Fee Schedule). If you pay a maintenance fee in the grace period, infringers do not acquire "intervening rights"—see below.

If you forgot to pay a maintenance fee in the normal and grace periods, the patent will expire at the end of the grace period. However, an expired patent can be revived on petition if you show, by declaration, that the delay was "unavoidable" (Rule 378(b)), or "unintentional" (Rule 378(c)).

An "unavoidable" petition (PTO/SB/65) must provide facts showing that you took reasonable care and steps to pay the fee in a timely manner but were unable to do so. An example of an unavoidable delay might be that your house burned down and as a result all your records were lost. You must accompany the petition by the MF, the MF transmittal letter, and the lower "unavoidable" fee (see Appendix 4, Fee Schedule).

An "unintentional" petition (PTO/SB/66) must merely state the nonpayment was unintentional. You must accompany the petition by the MF, the MF transmittal letter, and a very high "unintentional" fee (see Appendix 4, Fee Schedule). You must file the petition within two years after the end of the grace period. (See Chapter 13, Section Q, for how to prepare such a petition and declaration.)

If any infringement occurred or was prepared for after the patent expired and before it was revived—either with an unavoidable petition or an unintentional petition—the infringer has "intervening rights." This means that the infringer can continue any infringing activity performed in the lapse period as if the patent were not revived. (35 USC 41(c).)

The easiest way to pay an MF is with a credit card through the PTO's website. Go to the PTO website (www.uspto. gov) and click "Access Financial Services." Next, click "USPTO Office of Finance Home Page," then, click "Pay Patent Maintenance Fees." At this point you must enter the patent number and the application serial number. You can find out how much is currently due by clicking "Retrieve Fees to Pay" or you can view the payment dates by clicking "View Payment windows." After that, click "Pay Using Credit Card" and complete the form by supplying your credit card information. The PTO will present a Maintenance Fee Statement (receipt) on the website showing receipt of payment. Print out the Statement for your records. If you don't want to pay the fee online, use Form 15-4 or PTO/SB/45 to pay the maintenance fees. Complete every blank in the form including the serial number of the application, or the PTO won't accept your fee and the delay may carry you into the grace period, costing you a surcharge. (If you've assigned or licensed your patent to a large entity, check "large entity" on Form 15-4 and pay the large-entity fee.) If the PTO accepts your maintenance fee, they'll send you a Maintenance Fee Statement to this effect. Anyone can sign Form 15-4. Note that the address for payment is different than the usual address.

If you use the Certificate of Mailing at the end of the form, you can send in the fee on the last day of the period. If the last day of the period falls on a Saturday, Sunday, or holiday, it's extended to the next business day. And don't forget a postcard! Of course, if you feel, at any time a maintenance fee is due, that your invention's prospects have become nil, you shouldn't pay the fee. In this case, your patent will expire as indicated above.

The PTO won't accept a maintenance fee before its due period and usually sends you an MF reminder only after the due period expires, when you're in the six-month grace (penalty) period. They also usually send you a Notice of Patent Expiration if you don't pay the fee in either the regular or grace periods. The PTO publishes the numbers of lapsed patents in the *Official Gazette* and on its website. If you move, you must notify the PTO of your new address with a separate letter or PTO/SB/123 sent to Mail Stop Post Issue, Commissioner for Patents, P.O. Box 1450, Alexandria, VA 22313-1450; otherwise the PTO will send your MF receipt to your old address (even if you put your new address on your MF transmittal).

# I. Legal Options If You Discover an Infringement of Your Patent

If you find an infringer, you may wish that the earth would shake, the skies thunder, and a mighty lightning bolt would come down and vaporize the miscreant. Failing this, you might wish that you could present details of the infringement to the PTO and they will get on a white horse, ride out to the infringer, and strike them down with the sword of justice. In fact, nothing will happen and the infringement will continue unless you affirmatively do something about it. Although some inventors think that the PTO plays a role in infringement situations, nothing could be further from the truth. Rather, the PTO is in the business of simply issuing patents and doing whatever ancillary functions are necessary. The patent owner must assume the full burden for stopping the infringer and obtaining damages. If you haven't yet licensed or manufactured your invention, you may find some solace in an infringement of your patent, since it shows that your invention has at least made it in the marketplace. Keep in mind that well over 90% of patents never attain commercial success. Here, viewed broadly, are the steps you can take to complete the last step and get the remuneration you deserve:

- Ask the infringer to stop infringing and pay you compensation for the past infringement.
- Ask the infringer to pay you compensation for past infringement and royalties for future activity.
- Ask the infringer to buy your patent for a sum that will cover past infringement and the present value of future activity.
- If you're a manufacturer and the infringer has a patent of interest to you, exchange licenses with the infringer.
- Sue the infringer in federal court in the district where the infringer resides or has committed infringement (in the event your request is unsuccessful). If your suit is successful, you will be awarded damages and will also get an injunction, precluding the infringer from using your invention in the future, during the remaining term of the patent.

How much can you recover if you successfully sue for infringement? Section 284 of the patent statutes states that the court shall award damages adequate to compensate for the infringement, but in no event less than a reasonable royalty for the infringer's activity, plus interest and costs. Sometimes the court will award an infringer the profits that the infringer made if it's difficult to determine a reasonable royalty.

In addition to the above "regular" damages, Section 284 also states that the court may treble the damages and Section 285 states that in exceptional cases the court may also award attorney fees. Until the *In re Seagate Technology* case (2007 August), the standard for obtaining these enhanced damages was relatively low—the infringer had to violate a "duty of due care" when they instituted the infringing activity. In line with its recent antipatentee holdings, the CAFC in *Seagate* increased the difficulty of obtaining enhanced damages by holding that the infringer had to be "objectively reckless." A patent owner now must prove the infringer knew or should have known that they were probably infringing and continued anyway; it's no longer enough to show they knew of the patent and did nothing about it.

Patent infringement damages and fees sometimes can even exceed the infringer's gross sales. In addition to monetary damages, the court can issue an injunction—an order signed by a federal court ordering the infringer not to infringe any more. If the infringer violates the injunction, they can be subject to contempt-of-court sanctions, including imprisonment and fines.

Unfortunately our legal system, especially in the field of patent enforcement, is mainly accessible to (and manipulated primarily by) organizations and individuals with deep pockets-those companies that can afford to hire expensive patent litigators and pay the costs of litigation. One disgruntled client who got a patent and found an infringement recently said to me bitterly, "Even if it infringes, I can't afford to sue the company anyway. The patent system is mostly useless for small inventors." While this is often true, it is also often possible for little folk to obtain relief by using a contingent-fee litigator or by just implying that they will sue as described below. However, a contingent-fee litigator will not take your case unless (1) you have a fairly strong patent, (2) the infringement is relatively easy to prove or clear, (3) the damages would be substantial, and (4) the infringer has deep pockets. Nevertheless, the value of the patent system would be far more valuable if it provided a way for those with shallow pockets to enforce their patents.

# J. What to Do About Patent Infringement

Let's now take a closer look at what to do if your patent is infringed.

#### Step 1: Obtain Details of the Infringement

If you discover what you believe to be an infringement of your patent, obtain as many details and particulars about the infringing device or process and infringer as possible. To do this, procure service manuals, photographs, actual samples of the infringing device, advertisements, productcatalog sheets, etc., plus details of the individual or company that is committing the infringement.

#### Step 2: Compare Your Broadest Claim With the Infringing Device

I have encountered many inventors, who, after being awarded a patent, somehow get the notion that it covers everything in the field, no matter what the claims recite. Of course, you'll know this isn't true if you understood the purpose of claims, discussed at the beginning of Chapter 9. A patent covers only what the claims recite, plus their equivalents and contributory components (see Steps 3 and 4, below). Thus you must compare your patent's claims with the physical nature of the infringing device or process.

To infringe your patent, the device in question must physically have or perform all of the elements contained in the main or broadest claims of your patent. Even if the infringing device has additional elements, it will still infringe. For example, if your claim recites three elements, A, B, and C, and the infringing device has these three elements, it will infringe. If it has four elements, A, B, C, and D, it will still infringe. But if the infringing device has only two of the three elements, A and B, it *won't* infringe. Similarly, if the supposed infringing device has three elements A, B, and C', it won't infringe, provided element C of your claim doesn't read on element C' of the supposed infringing device. A patent claim is, in effect, a little statute that says, "If each and every one of the following elements is met, infringement occurs. If not all of the elements are met, there is no infringement. If more than all elements claimed are present, infringement still occurs."

To analyze infringement, you should make a claim chart with two columns. Break the first independent claim into its elements, each one in a respective block in the left column. In each corresponding block in the right column write a brief narrative stating why you feel the corresponding element in the left column is met by the infringing device. Refer to an attached drawing or exhibit. You need do only one independent claim that you believe to be infringed, but if you can do all independent claims, that's best. If the other independent claims differ substantially from Claim 1, you should definitely do them. A sample claim chart is shown below.

You don't need to do the dependent claims at this time. Remember that each dependent claim incorporates all of the limitations of its referent claim(s) (the claim it refers to and any claim(s) the referent claim(s) refer to). Also, each dependent claim is considered independently of its referent claim(s), after the limitations of the referent claim(s) are incorporated. This is so even if its referent claim(s) is held invalid.

Moreover, even if your patent has 50 claims, you need prove that only one claim is infringed to prove infringement; your damages do not depend upon the number of claims that are infringed. And even if your claims don't literally read on the infringing device, there are still two ways you may be able to bag the infringer: the "doctrine of equivalents" and the "doctrine of contributory infringement."

# Step 3: Determine the Extent of the Infringement and the Ability of the Infringer to Pay Damages

In order to convince a contingent-fee litigator to represent you, you must show that (a) your patent is valid, (b) it is infringed, (c) the extent of the infringement is great enough to result in significant damages (money awarded to compensate you for the infringement), and (d) the infringer has enough resources to pay the damages. With regard to (a), since your patent was examined and issued by the PTO, it is presumed valid, but if a litigator wants to make a further validity search or investigation, they'll do it or tell you what to do, so it's not necessary to worry about this now. Your claim chart (Step 2) will show whether it is infringed. To determine the extent of the infringement and the ability of the infringer to pay, you'll

Claim 1 of Smith Patent x,xxx,xxx	Peel-O-Matic Device
1. A device for peeling potatoes, comprising:	The Peel-O-Matic device (POMD) is designed to peel potatoes. See description on package (Exhibit A) which states, "Peels all produce faster." A potato is an item of produce.
a handle with a series of finger grips,	The POMD has a handle with a series of finger grips as can be seen in the lower part of the photo on the package (Exhibit A).
a head attached to said handle,	The POMD has a head attached to its handle as shown in Exhibit A.
said head having an elongated blade,	The head includes an elongated blade as also shown in Exhibit A.
said elongated blade having a longitudinal slot,	The elongated blade of the POMD has a longitudinal slot as also shown in Exhibit A.
said longitudinal slot having a pair of elongated, sharpened edges on opposite sides of said slot, said edges facing each other,	The longitudinal slot of the POMD has a pair of elongated, sharpened edges on opposite sides of the slot and these edges face each other as clearly shown in Exhibit A.
whereby said device may be securely held in one's hands by said handle without slipping and may be used to peel potatoes using said sharpened edges of said slot.	The POMD device can be held securely by its handle due to its finger grips and the sharpened edges of its slot may be used to peel potatoes.

have to do some research. Use an Internet search engine such as Google or Copernic, or consult a librarian in the Business department of a good library, and find out all you can about the infringer and the infringing product. There are services such as Bitpipe.com that have sales figures for various products and can research them. Also investment advisories and research companies such as Hoover's, Value Line, etc., can also provide many sales figures. A business school professor may be able to provide suggestions. You may have to spend several days and travel down many avenues to get enough information to present to the litigator.

#### Step 4: Apply the Doctrine of Equivalents

The law, recognizing that humans aren't perfect, formerly provided an out if the essence of an invention was copied, but the claims weren't literally infringed. Under the doctrine of equivalents (DoE), even if each element of a patent's claim is not literally met by an element of the device, so long as the element of the device is the "equivalent" of the claimed element, the device can still infringe that element. A device element is equivalent if it performs the same function in the same way to achieve the same result as the claim element, or the role of the device element is substantially the same as that of the claim element. However, the DoE was severely limited by the U.S. Supreme Court on 2002 May 28 in Festo v. Shoketsu, 535 U.S. 722 (2002). Under Festo, if the patentee amends a claim in any way during prosecution to make it allowable (this is almost always the case), the DoE can't be used with that claim unless the patentee can show that the narrowing amendment did not surrender the particular equivalent in question-that is, if the particular equivalent is not related to the way the claim was amended or was not foreseeable at the time. Also, if the court can't determine the reason for the amendment, the DoE will not be available.

Even without *Festo*, the DoE did not apply if "file wrapper estoppel" (also known as "prosecution history estoppel") exists—that is, the claim element was amended during prosecution to define over prior art.

**EXAMPLE:** Minerva Murgatroid of San Francisco has a patent on a mechanism for bunching broccoli. Its main claim recites the mechanism, including a recitation that the broccoli is banded with a wire-reinforced paper band. She didn't claim the band more broadly because she didn't read Chapter 9 and think to do so, this being the only type of band that would work at the time she got the patent.

A few years later, LeRoy Phillips of Philadelphia discovers a plastic broccoli band that will work just as well as Minerva's wire-reinforced band. He makes broccoli-banding machines and sells them, with his plastic bands, to Fred Farmer, who uses them to band broccoli on his farm in Fresno. Minerva can sue either LeRoy in Philadelphia or Fred in Fresno. Even though her main claim doesn't literally read on LeRoy's machine—that is, describe all of its physical elements—she can win the infringement suit using the DoE, provided she didn't amend her claims during prosecution so as to invoke the *Festo* doctrine. LeRoy's plastic band is equivalent in structure, function, and result to the wire and paper band, the band material being a relatively minor change that won't get LeRoy or Fred off the hook.

However, suppose during prosecution of her patent application before the PTO, Minerva originally had broad claims to any type of band but then narrowed them to the wire-reinforced paper band to avoid a prior-art reference. In this situation Minerva is subject to the doctrine of file wrapper estoppel and may not use the DoE to rebroaden her claim. Even if Minerva merely amended her claims to make them clearer, under the *Festo* doctrine, she can't use the DoE.

#### The Negative Doctrine of Equivalents

There's a rarely used converse of the doctrine of equivalents, the so-called negative doctrine of equivalents. Under this, even if your claims literally read on the infringing device, but the infringing device has a different structure, function, or result than your invention, the device may be held not to infringe.

#### Step 5: Consider Whether a Contributory Infringement Has Occurred

If your claims don't read on the infringing device, but the infringing device is a specially made component that's only useful in a machine covered by your patent, the infringer may be liable under the doctrine of contributory infringement.

**EXAMPLE:** In the example above, LeRoy makes an entire broccoli-banding machine like Minerva's, except that he doesn't sell or supply any bands. Minerva's claims don't literally read on LeRoy's machine since her claims recite the band. Nevertheless, Minerva can bag Fred under the doctrine of contributory infringement, since his broccoli-banding machine is useful only in the mechanism of Minerva's patent claim and since it has no other noninfringing use.

Under new legislation, if a patent holder sues to enforce a method or process claim, a defendant can escape liability

if the defendant built and commercially used the invention more than one year before the patent application filing date. (35 USC 273.)

#### Step 6: Find a Patent Attorney

When you first reasonably suspect that an infringement is occurring, you should take the step, described above, and then consult with a patent attorney. (See Chapter 6, Section E.) This is because you'll need to embark on a course of action that is very difficult for the nonlawyer to perform in its entirety. Unfortunately, the cost is high, and it's difficult to get a patent attorney to take this type of case on a contingent fee (you pay them only if you win). This means you'll have to pay the attorney up front (or at least partially up front). It depends on the complexity of your case, but an initial retainer of \$20,000 would be typical. However, if you've got a very strong case and if the infringer is solvent (would be good for the damages if you win), it's possible that you may find an attorney who will take your case on a contingent-fee basis. If you do get an attorney to do this, you still may have to pay the out-of-pocket costs through trial; these can run as high as \$100,000, so be sure you can afford them. See Section T for sources of patent litigation financing and contingent-fee attorneys.

If, as will usually happen, you can't get a contingent-fee arrangement, you should be prepared for a shock: patent trial attorneys generally charge about \$350 to \$700 per hour, and a full-blown infringement suit can run to hundreds or even thousands of hours' work, most of it before trial! The American Intellectual Property Law Association, a trade group for patent attorneys, estimates the median cost of patent infringement actions through trial is in the \$5 to \$6 million range. You should be sure that your damages, if you win, will make this worthwhile. Also, be sure the defendant can pay any judgment you obtain. And don't depend on getting attorney fees or triple damages; these are awarded only in "exceptional cases"—that is, those where the defendant's conduct was "objectively reckless."

Of course, what's sauce for the goose is sauce for the gander: An infringer will usually have the same fee burden, and may be inclined to settle if your attorney writes a few letters and he or she thinks you're serious about suing. A substantial number of cases are in fact settled before suit is even brought and most are settled before trial.

Bear in mind that even though you think you have a good case and your patent is being willfully infringed, it is impossible to predict anything with certainty in the law. Factors may prevent a fair outcome so that an infringer prevails. As Len Tillem, a cynical talk-show lawyer in San Francisco stated of trials, "Whoever puts on the better show wins."



The material in the following steps is not intended to help you do your own patent infringement litigation. It would take a big book just to get you started. However, it will give you an overview of what's involved so that you can play an active role in deciding on your course of action and, if a lawsuit is brought, helping your attorney bring its prosecution to a successful conclusion.

#### Step 7: Write a Letter

The first step to follow in the event an infringement has occurred is to write a letter. This letter can:

- Ask the infringer to stop infringing your patent and to pay you royalties for past activity.
- Offer the infringer a license under your patent for future activity and again ask for a settlement for the past. Remember, any infringer is a potential licensee, so don't make war right away.

As is often the case, the letter may go unanswered, or your demands may not be acceded to. If so, you'll have to sue for patent infringement if you want to recover damages or an injunction. Also, if your letter creates a reasonable apprehension that you will sue them, the infringer can sue you in an inconvenient location to have your patent declared invalid under what is known as a "declaratory judgment (DJ) action." To prevent this, don't threaten to sue, but instead simply notify the infringer about your patent. Previously I advised that you could offer the infringer a license, but, under recent antipatentee decisions, many litigators feel that even this may give the infringer a reasonable apprehension of suit and enable them to file a DJ action against you.

#### **Step 8: Act Promptly**

The statute of limitations for patent infringement is six years, which means you cannot recover damages that occurred more than six years back from the date you filed suit. However, despite this rather lengthy limitations period, it's important that you not wait six years, but act rapidly once you become aware of an infringement. Otherwise, the infringer may reasonably argue that it continued to infringe because you appeared not to be concerned. Your inactivity may prevent you from collecting the bulk of the damages you would otherwise be entitled to. This would occur under the legal doctrines known as *estoppel* and *laches*, which generally mean that a court won't award you damages if your action (or lack of action in this case) in some way brought them about.

If you're selling a product embodying the invention and you failed to mark it with the patent number (see Section D, above), the six-year term of damages can be considerably shortened as a practical matter by application of the patentmarking statute (35 USC 287). On the other hand, you can bring suit even after your patent has expired and still go back six years during the time the patent was in force (again, provided that you had some valid reason for delaying your action).

#### Step 9: Who Should Be Sued?

Obviously, you can sue any manufacturer who makes, uses, sells, imports, or offers for sale any device or practices any process covered by the claims of your patent. You must bring suit against the manufacturer where (1) it has a place of business, and (2) has committed an act of infringement. (If you have a process patent which covers a process used abroad to make a device that is imported into the U.S., under a new statute, the device will be considered to infringe.)

You can also sue the retailer or ultimate purchaser of the invention (including a private individual) as well as the manufacturer. Suits against the retailer or customer are sometimes brought in order to find a court that's favorable, or at least geographically close, to the patent owner. If a suit is brought against the retailer or customer of a patented invention, under the Uniform Commercial Code the manufacturer of the patented invention must step in and defend or reimburse the customer's suit. If your infringer is an out-of-state manufacturer and you can sue its local retailer, it puts a tremendous burden on the manufacturer to defend at a distance.

Lastly, don't be afraid to take on a big company simply because they have more resources to defend a patent infringement suit than you have to prosecute it. You have the right to a jury trial (see Section O, below), which helps equalize the odds.

#### If the Infringer Has a Government Contract

If the infringer of your patent is a company or individual who's making products embodying your invention under a government contract, you can sue only the government in the Court of Claims in Washington. You can't sue the company and you can't sue in your local jurisdiction. Moreover, you can't get an injunction prohibiting the company from manufacturing your invention, since the infringing device may be useful for national defense. In other words, we have compulsory licensing of any patent that covers an invention used by the government. You can, however, recover damages and interest.

Note that if you assert patent rights, your opponent may cite prior art including (a) any publication, including a patent, that was published before your filing date, or (b) a U.S. patent that was filed on any date before your filing date. If this prior art anticipates or renders your invention obvious, it will defeat your right to sue unless you can prove (1) you conceived the invention before the date of a or b and you were diligent in filing your patent application or building and testing the invention, or (2) you built and tested the invention before a or b.

See the article, "The Truth About Patent Litigation for Patent Owners Contemplating Suit," by Vanderburg, at page 331 of the *Journal of the Patent and Trademark Office Society* for 1991 April.

#### Step 10: Consider Stopping Importation of the Infringing Device

If a device covered by your invention is being imported into the U.S. and the effect of such importation is to harm a domestic industry, you can bring a proceeding before the International Trade Commission to have the device stopped at the port of entry. This proceeding can be brought in addition-or as an alternative-to any other legal action. While such a proceeding is complex and expensive, it provides a remedy that is extremely powerful. The pertinent statute is 19 USC 1337(a), and two articles about ITC actions can be found in the Journal of the Patent and Trademark Office Society for 1979 Mar., page 115, and 1984 Dec., page 660. (It used to be possible to hire the U.S. Customs and Border Protection (CBP) service to make an import survey to determine the address of any importer whose goods appear to infringe, but CBP discontinued this service in 2004 due to lack of demand. CBP still maintains a trademark registration system to prevent importation of goods with infringing trademarks. For information go to CBP's site, www.CBP.gov.)

#### **Design Patent Infringement**

Under the *Egyptian Goddess, Inc. v. Swisa, Inc.* case (CAFC, 2008 Sep 22, 498 F.3d 1354), design patent infringement is determined by the "deceived purchaser" test: The court will hold the design patent infringed if the defendant's accused design could reasonably be viewed as so similar to the patented design that a purchaser familiar with the prior art would be deceived by the similarity between the claimed and accused designs, "inducing him to purchase one supposing it to be the other." (The previous test—known as the "point of novelty test"—has been abandoned.) As in most evidentiary trials, both sides will call in their "hired guns" (experts) to testify for their side.

## **Patent Trolls and Submarine Patents**

You may have heard of the terms "patent troll" and "submarine patent" recently. What do these terms mean and how do they affect inventors?

As well defined by Wikipedia, "patent troll" is "a pejorative term for a person or company that enforces its patents against one or more alleged infringers in a manner considered unduly aggressive or opportunistic, often with no intention to manufacture or market the patented invention. Less pejorative synonyms are nonpracticing entity, patent assertion company, nonmanufacturing patentee, patent marketer, and patent *dealer*, which describe a patent owner who does not manufacture or use the patented invention. Under the U.S. and most other patent systems, patentees are not required to-and feel that their rights should not be lessened if they don't-practice their inventions. Many inventors are very creative but are not business oriented and would like their creativity rewarded fully even if they don't commercialize their inventions. Thus if you have a patent but don't practice the invention, I suggest you consider yourself no less worthy than a patentee who manufactures the patented invention.

Wikipedia defines the related term "submarine patent" as "a patent first published and granted long after the initial application was filed.... [I]t stays under water ... for long periods, then emerges ... and surprises the relevant market." I believe that few, if any, submarine patents ever issued. However under present U.S. law, where supplemental cases (divisions, continuations, and CIPs) expire 20 years from the date of the original application, any patent that is significantly delayed by being a supplemental case will have a much shorter in-force period. If you obtain a patent after delay due to one or more supplemental cases, I similarly suggest you consider your patent no less worthy than a patent which issued directly from the first filing.

Remember that in both situations (patent troll and submarine patent), any relevant patent already covers a significant advance in the art since it issued only after the PTO found that the claims defined a useful, novel, and unobvious invention. Remember also that the U.S.'s greatness is due in large part to the creativity and contributions of independent inventors. I favor not abridging their rights if they choose not to engage in business activity.

## If You Discover an Infringement During Pendency

You may recover a reasonable royalty for an infringement during the pendency of your application, but you must wait until the patent issues to sue for such royalties and the royalty will only be applicable to infringements that occur after the publication of the application. You must also notify the infringer of the published patent application (PubPA) and the infringing device or process must be substantially identical to the invention as claimed in the PubPA. (35 USC 154(d).) The royalty you receive will be applicable to any infringements that occur after the publication of the application.

If you filed a Nonpublication Request, you should rescind it in order to have your application published so that you can take advantage of this "royalties before issuance" statute. If you discover the infringement well before the normal 18-month-after-filing publication date, you may request that the application be published earlier than 18 months by requesting same and paying the publication fee. (Rule 219 (37 CFR 01.219).)

# K. Product Clearance (Can I Legally Copy or Make That?)

This is the other side of the coin: Here I'll assume that, instead of having your own invention, you're interested in copying the invention or product of someone else or making a new product that you feel may be covered by someone else's patent. What can you legally do and how do you find out?

#### 1. Common Misconceptions

Before giving you the applicable rules and information, first I want to dispel some widespread misconceptions so you'll start from neutral territory.

**Common Misconception:** If you make an identical copy of a device or circuit, you can be validly sued for infringement, even if the copied device is not patented.

**Fact:** You are free to copy any device or circuit, even to the minutest detail, so long as you do not infringe any applicable patent, trademark, or copyright, and so long as you don't copy any features that have a "secondary meaning."

**Common Misconception:** If a product is not marked "Patented" and it does not have a patent number, you are free to copy the product, since the law requires patented products to be marked with the legend "Patented" and the patent number.

**Fact:** Patented products don't have to be marked as such: See "Patent Number Marking" (Section D).

**Common Misconception:** If a product that you intend to make is shown in the drawing of another's patent, you would be an infringer of that patent if you made the product.

**Fact:** Only the claims of a patent determine infringement. (See Chapters 9, 13, and Section J, above.)

**Common Misconception**: That which you do in your own home or for your own personal use will not infringe a patent that is otherwise applicable.

**Fact:** While "home infringement" may be difficult to detect, nevertheless it is a form of infringement that is legally actionable and can subject the infringer to paying damages and/or an injunction prohibiting further infringement.

**Common Misconception:** If you change a patented product a fixed percentage, say 20%, you won't be an infringer.

**Fact:** The amount you'll have to change a patented product to avoid infringement is not subject to quantitative analysis, but rather is determined by the breadth of the patent's claims. (See Section J, above.)

# 2. Find Out If There's an Applicable Patent and Whether You Will Infringe It

Suppose you do want to manufacture a specific product or perform a specific process commercially, and you have some reason to believe it may be covered by an in-force patent or pending application. Under the law, you have a duty of due care to determine whether or not you infringe any in-force patents. *Knorr-Bremse v. Dana Corp*, 383 F.3d 1337 (Fed. Cir. 2004). How can you fulfill this duty and determine whether you can proceed without infringing any existing or future patent?

Unfortunately, there is no way to be 100% sure, because no search can cover pending patent applications. However I can give you some pretty specific instructions and guidelines.

If the process or product you wish to duplicate is already manufactured or used, look at the product, the literature accompanying it, and the packing material, to see if any patent number is given. If you can get the patent number, download it from the PTO website (see Chapter 6, Section H) or order the patent from the PTO or a private service. If the patent issued before 1995 Jun 8, it expired (or expires) 17 years from issue; if it issued after 1995 Jun 8, it expires 20 years from its filing date, or the filing date of any parent cases from which it originated, whichever is sooner. Here's a rough guide that will help you make a rough determination as to when any patent issued: Patent No. 1 issued in 1836; No. 100,000 in 1870; No, 500,000 in 1893; No. 1,000,000 in 1911; No. 1,500,000 in 1924; No. 2,000,000 in 1935; No. 2,500,000 in 1950; No. 3,000,000 in 1961; No. 3,500,000 in 1970; No. 4,000,000 in 1977; No. 4,500,000 in 1985; No. 5,000,000 in 1999; No. 6,500,000 in 2001; No. 7,000,000 in 2006, and No. 7,500,000 in 2009, and No. 8,000,000 will issue in 2011.

If the patent is in force, things usually aren't as bad as they seem. Often a patent that supposedly covers a product in reality may cover only a minor aspect of the product (such as the housing) that is easy to design around. Sometimes the patent doesn't cover the product at all. How can you be sure? The only way is to read its claims carefully, diagramming them and preparing a claim chart, if necessary, to know exactly what they cover. (See Section J, above.) If what you want to manufacture is not covered by the claims, and if you feel there is no other patent on the item you wish to manufacture, you are free to do so.

If the product or process you wish to manufacture is simply marked "Patented" and carries no number, your task is more difficult. You can write to the company, asking for the number and date of their patent, or whether their patent is in force, but they're not bound to answer, and you'll have tipped your hand by communicating with them.

You can have a (relatively cheap) search made in the PTO or on its website of all of the patents issued to the company in question (see Chapter 6, Section H). But there is no guarantee that this will uncover the manufacturer, since the patent may not be owned by the company in question; the manufacturer may simply be a licensee. The best way to determine whether an in-force patent is applicable is to make a search in the relevant classes and subclasses of the PTO (see Chapter 6), have someone make the search for you, or search on the Google or PTO sites. The search should seek to find any patent on the invention in question. This will involve a greater expenditure of time or money, but at least you will be fairly certain of your position. If, however, there is a patent pending on the product or process, there is no way to obtain any details, even if the manufacturer marks the product "patent pending"; thus, not all risks can be eliminated.

If the product or process you wish to manufacture has been known or used in the marketplace for over 17 years, you can be pretty sure that no in-force patent will be applicable, or that even if one is applicable, it is just about to expire anyway.

If you can't find any U.S. patents and the product or process is relatively new, you shouldn't feel free to copy it because it may be the subject of a pending patent application. It's not possible to search pending U.S. patent applications, since they're kept secret unless they are published 18 months after filing. You can search published U.S. applications and you can often find some pending U.S. applications by searching for published corresponding foreign applications, which are all published 18 months after filing. (To search published foreign applications, use one of the database searching services listed in Chapter 6, Section H.) Also, if the probable owner of a patent application you want to research has been selling the product under a trademark, such as "the Zorch widget," investigate the item in the PTO (trademark applications are not kept secret) to obtain the date of first use of the trademark in the United States. It's likely that the filing date of any patent application is just before the date of first trademark use.

If you find an applicable in-force patent or patent application, and you don't think you can break it, avoid it, or get a license at a reasonable royalty, consider designing around the patent or using older (nonpatented) technology.

# 3. What to Do If an In-Force Patent Is Applicable

If there is an in-force patent applicable, and you still wish to manufacture the product, you have several alternatives:

- Although I don't advise it, some companies manufacture or use the product or process and hope that the patentee won't catch them. When they do this, they usually follow a good accounting practice, by keeping reasonable royalty reserves (see Chapter 16 for what is a reasonable royalty) in case they're ever caught. Also, they usually analyze the patent, or have a patent attorney do so, to see if there are any good defenses to show that they were not a "willful" infringer, since willful infringers may be subject to triple damages or attorney fees in a lawsuit. They must always be aware that the patent owner may discover the infringement, and sue them, and get an injunction prohibiting further manufacturing. Although the idea of manufacturing without a license may seem deceitful, risky, and inadvisable, it is done frequently in the U.S. (but not commonly in Japan). The infringer simply takes the full-speed-ahead-and-damn-the-torpedoes attitude and hopes to be able to negotiate a favorable settlement or break the patent if caught.
- You can ask the patent owner for a license to manufacture under the in-force patent. However, here you take the risk, if you aren't familiar with the

patent owner's practices, of being refused a license. Moreover, you'll have shown your hand, so that if you do manufacture, the patent owner will be looking out for you and will certainly sue or accuse you of willful infringement in short order.

- You can make an extended validity search to try to "break" the patent. You should use a professional, experienced searcher to do this and should expect to spend several thousand dollars in order to make the widest and most complete search possible. Also, you should order a copy of the PTO's file of the patent (see Fee Schedule for cost) to see if there are any weaknesses or flaws in the patent that are not apparent from the printed patent itself. Again, the services of an experienced attorney should be employed here, because breaking patents requires a highly skilled practitioner. If the attorney feels that the patent can be invalidated or is not infringed, you can have them write a "green-light letter" to you, explaining in detail why it would not be likely that you would be liable for infringing the patent. This letter can show you are not a willful infringer and thus avoid treble damages or attorney fees if you are sued.
- If you find highly relevant prior art, you can bring it to the attention of the patent owner and ask it to disclaim or dedicate the patent to the public. Or, you can send the art to the PTO to be put in the file of the patent (35 USC 301) or apply to have the patent reexamined (35 USC 302; see Section N, below).

# **Defending Against Method (Process) Claims**

Effective November 1999, if you are commercially using a method or process that has been patented by someone else and your use preceded the patent's filing date by more than one year, you have an absolute defense against an infringement charge. However, this defense is personal to you and will generally not invalidate the patent. (35 USC 273.)

• Your last alternative is to review the claims of the patent and then try to design around them. Often you will find that the claims of a patent, upon analysis, have one or more limitations that can be eliminated in your product or process so that you can make the patented invention even cheaper than the patentee. Alternatively, you can design around one of the elements of the patent, make an improved device, and get your own patent on it. Remember, if you don't infringe the independent claims, you won't have to worry about the dependent claims. (See Chapters 9 and 13, and Section J, above.)

#### 4. If No In-Force Patent Is Applicable

Unless there is an in-force patent covering an item, anyone is free to make and manufacture identical copies of it, provided:

- one doesn't copy the trademark of the product
- the shape of the product itself is not considered a trademark (such as the shape of the *Fotomat* huts), and
- you don't copy "secondary meaning" features. (See Chapter 1.)

If you buy a product from another in the course of business, your vendor is obligated to indemnify you for any such infringement under the Uniform Commercial Code. However, you can be sued for infringement and be liable for damages. (Hopefully, your vendor will be around to reimburse you.) You can also be subject to an injunction ordering you not to infringe any more.

One manufacturer's effort to copy a small hardware item by having it manufactured cheaply in the Orient backfired. He sent the item overseas with instructions to make several thousand identical copies of the item. Since he didn't give any further instructions, the Oriental manufacturer did as instructed, manufacturing and shipping back several thousand copies of the item, including a faithful copy of the embossed trademark of the manufacturer's competitor. The manufacturer then had to spend significant money obliterating the trademark, thereby losing his entire profit in the process.

# L. Citing Prior Art Against Patent Applications and Patents

Suppose you're aware of prior art that would affect a patent or patent application and you want to make the PTO or the public aware. Perhaps you want to get the art in the file of your own patent or application to get it behind you and show your good faith and put forth your arguments as to why it doesn't invalidate your claims. Or maybe you are manufacturing (or contemplating manufacturing) something based on the invention and you don't want someone to get a patent on it. Or possibly you just want to do it as a public service to prevent an improper patent from issuing or cast a cloud on a patent you know was improperly issued. How do you apprise the PTO or the public of this prior art? There are five ways that you can cite prior art relevant to your own or someone else's patent or patent application:

- 1. File a passive citation against your own patent application (Rule 97).
- 2. File a passive citation against a published patent application (Rule 99).
- 3. File a protest against a pending application (Rule 291).
- 4. File a passive citation against a patent (Rule 501).
- 5. Request a reexamination (Rules 510 and 902).
- Let's examine each of these in more detail.

# 1. File a Passive Citation Against Your Own Patent Application (Rule 97)

As part of your "duty of disclosure" under Rule 97 you are required to provide an Information Disclosure Statement (IDS) in which you cite prior art that you are (or become) aware of, against your own application. (I include it here for the sake of completeness. There is no fee if you timely file the IDS. For more information, see Chapter 10, Section G.) Once your patent issues, this obligation ends, although it would be considered highly improper and subject you to sanctions to sue on a patent that you know is invalid.

## 2. File a Passive Citation Against a Published Patent Application (Rule 99)

Under Rule 99, anyone can cite prior art against a published patent application. The PTO will enter the citation in the application file if it includes a fee (see Appendix 4, Fee Schedule), a list of the citations, and a copy of each citation. (The relevant portions of non-English citations must be translated.) A copy of the citation must be sent to (served upon) the applicant. The person filing the citation should not explain the relevance of the citations. There is no fee, but the citation must be filed within two months after the application is published or prior to a Notice of Allowance, whichever is earlier.

## 3. File a Protest Against a Pending Application (Rule 291)

Under Rule 291, anyone can protest any pending application before it has been published or allowed. The protest must be filed with the PTO (no fee required) and a copy must be served upon the applicant. If the protestor does not know the address of the applicant, they must file two copies with the PTO. If the protest is made on the basis of prior art, it must include a list of the prior art, copies of the art, and an explanation of the relevance of each citation. (The relevant portions of non-English citations must be translated.) If the protest is made on some other basis, such as fraud or improper inventorship, it will be put in the file without any further action. The protest should identify the application as completely as possible. No fee is required and the PTO will not communicate further with the protestor, except to return the usual postcard if one is included with the protest. If you don't know the serial number, filing date, and/or name of the inventor (the usual case), you should identify the application with as much information as you can.

# 4. File a Passive Citation Against a Patent (Rule 501)

Under Rule 501, anyone can cite prior art in the file of a patent. (If the patentee makes the citation, it must include an explanation of the pertinence of the art and how the claims differ from the art.) The person making the citation can make it anonymously and should send copies to the PTO (no fee required) and the patentee, or should file it in duplicate with the PTO. No fee is required.

# 5. Request Reexamination (Rules 510 and 902)

Anyone can cite newly discovered prior art against a patent and have it reexamined. There are two types of reexamination, ex parte (one party) under Rules 510 et seq., and inter partes (two parties) under Rules 902 et seq. As reexamination procedures are relatively complicated and the PTO fees are expensive, I suggest you consult an attorney if you want to institute a reexamination.

# M. The Court of Appeals for the Federal Circuit (CAFC)

Full-blown patent infringement suits are very expensive and can cost each side hundreds of thousands, and even millions, of dollars in attorney fees, travel, and deposition expenses, witness fees, and telephone and secretarial expenses. Also, patent litigation can take one to ten years to complete. Thus, litigation favors wealthy or large corporations, which are far better equipped to defend and maintain patent infringement suits than a single individual. In the past, if you discovered an infringement, it was usually to your advantage not to sue and to accept a settlement that was less than you thought you were owed. In short, "gold ruled the law."

In the 1980s, the pendulum swung back in favor of the patent owner, primarily because of several important

statutory and common-law changes. One of these was the creation of the Court of Appeals for the Federal Circuit (CAFC) to hear all patent appeals. It is headquartered in Washington, DC, but it sometimes travels around the U.S. to hear appeals in major cities. Previously, appeals of patent cases were decided by the various Circuit Courts of Appeal covering the area of the country where the trial court (the relevant U.S. District Court) was located. The result was a patchwork quilt of inconsistent patent decisions. In the 1980s the CAFC was considered to be propatentee, but in the years since 2005, the CAFC appears to have turned strongly antipatentee. Commentators claim that the CAFC looks for any reason it can find to reduce the rights of patentees by invalidating claims and interpreting them vary narrowly. While it is beneficial to have one court now decide all patent appeals-it creates a uniform body of patent law-unfortunately this body of law has not favored inventors. The Supreme Court appears to be following this course, as well.

In *eBay v. MercExchange* (2006), the U.S. Supreme Court held that even if a court finds that a patent is valid and infringed, the patent owner is not automatically entitled to a court order enjoining further infringement. Under the Supreme Court's ruling, a trial court shouldn't issue an injunction unless the patent owner shows a balance of equity in its favor—for example, the patent owner is selling products employing the invention and would be damaged by letting the defendant continue to infringe. Before this ruling a company would be more inclined to cave in to the demands of a patent holder because of fears that an injunction would be granted automatically.

But this is not the full extent of the damage. The CAFC's opinions have also been regarded as confused and conflicting. Consider what one eminent authority, Professor Irving Kayton of George Mason University, has said:

"80% (and increasing) of litigated patent claims in recent years have been held not infringed or invalid for violation of the written description requirement of Section 112, paragraph 1, the blame for which Federal Circuit panels chronically place upon the shoulders of ex parte patent practitioners, to the exclusion of its own chaotic claim construction opinions which have become the subject of ridicule among many federal district court judges and at least one of the Federal Circuit's own sitting members.... [There have been] multitudinous conflicting and confusing dictates of the [CAFC's] opinions ... during the past ten years."

One judge on the CAFC was so disgruntled with the CAFC's actions that he bitterly said, in a dissent in *Phillips v. AWH Corp. et al.*, 2005 Jul 12, "The court's opinion today

is akin to rearranging the deck chairs on the Titanic—the orchestra is playing as if nothing is amiss, but the ship is heading for Davy Jones' locker."

In the *Phillips* case the court revised the rules for determining the meaning of terms in a claim as follows. To interpret the meaning of a crucial term in a claim, use the following procedure:

- 1. As a baseline, determine the meaning of the term to a person with ordinary skill in the art; other sources can be referred to for this.
- 2. See if the context of the term in its claim and other claims sheds light on the term's meaning. That is, if the term is used broadly in an independent claim, such as "a baffle" and a dependent claim states that the baffle is inclined, this indicates that the baffle should not be interpreted as being inclined in the independent claim.
- 3. Refer to the specification to interpret the term. If the specification defines the term, this is controlling.
- 4. Look at the prosecution history; this can be useful but less so than the preceding factors.
- 5. Lastly, refer to extrinsic evidence, such as dictionaries, treatises, and testimony of experts. Less reliance should be placed on extrinsic evidence than in the past. The limitations in the specification should generally not be imported into the claims. For example, if the specification shows a baffle that is inclined and the claim simply recites a baffle, the baffle should not be limited to inclined baffles.
- 6. If a claim is ambiguous, it should be construed in a manner that sustains its validity. If a claim recites a means which includes some hardware—for example, "means comprising a baffle"—the means clause is not restricted to the part described in the specification and its equivalents and should be interpreted more broadly.

# N. Using the Reexamination Process to Reduce the Expense of Patent Infringement Suits

Despite the sad situation at the CAFC, a positive and valuable statutory change has been the reexamination process (35 USC 302) in which the PTO can be asked to reexamine any in-force patent to determine whether prior art newly called to its attention knocks out one or more of the patent's claims. How does this help the patent holder? Suppose the patent holder decides to go after an infringer. Very soon after the first letter is sent, or suit is filed, the infringer will likely make a search and tell the patent holder of prior art that the infringer feels invalidates one or more claims in the patent. Formerly, if it still thought its patent was valid, the patent holder had to push ahead with an expensive patent infringement lawsuit and hope that the U.S. District Court judge (who is often unfamiliar with patent principles) would decide its way instead of for the infringer.

Now, instead of leaving the matter up to the judge, anyone can request a reexamination by the PTO. The party requesting the reexamination can participate in the reexamination process, and has the right to appeal any decision in favor of the patentee. The PTO will reexamine the claims in light of the prior art and either issue a certificate of patentability, or unpatentability A reexamination is better for an infringer than for a patentee because the standard to prove patent invalidity is a preponderance of the evidence, while in litigation invalidity must be proven by clear and convincing evidence. In the case of the former, this opinion will weigh almost conclusively in favor of the patent holder in any ensuing litigation and quite often will lead to a favorable settlement beforehand. In the event the latter occurs (certificate of unpatentability), the unpatentable claims will be canceled automatically by the PTO. While this will not result in victory for the patent holder, it will save time and money that otherwise would have been spent haggling in court.

The reexamination process can also be used to your advantage if you're accused of infringement. By obtaining a PTO certification that the patent holder's claims are unpatentable over the prior art, you may save yourself an expensive defense in court.

To institute a reexamination of any patent, anyone can file a request, together with the patent number, prior art, and the fee. (See Fee Schedule.) The fee appears huge, but is small compared with the expense of litigation. If the PTO feels that the prior art is relevant, it will conduct the reexamination. The reexamination can be conducted ex parte (only the requester can file briefs) or inter partes (both sides can file a brief setting forth their arguments). If the PTO feels the newly cited art isn't relevant, it will terminate the proceeding and refund a large part of the fee.

# **O.** Jury Trials

Most juries love individual patent holders and have awarded very large damages in patent infringement actions, especially where an individual patent holder has sued a large corporation. Thus, if you sue on a patent, always demand a jury trial: most juries usually award more than a judge will. Be aware, however, that the Supreme Court in *Markman v. Westview Instruments, Inc.*, 116 S.Ct. 1384 (1996), has removed juries' powers to interpret claims and hence reduced their power to decide the issue of infringement.

# P. Arbitration

Instead of a lawsuit, if both parties agree, the entire infringement dispute can now be submitted to arbitration. In this case, an arbitrator, usually a patent attorney or retired judge, will hear from both sides in a relatively informal proceeding. The arbitrator will adjudicate the patent's validity, infringement, etc. The arbitrator's fee (about \$10,000 to \$50,000 and up) is far cheaper than the cost of a regular lawsuit complete with depositions, formal interrogatories, and other formal proceedings. In addition, it's much faster. The arbitrator must file the award with the PTO. The American Arbitration Association is frequently used and has rules for arbitration of patent disputes, but the parties can use any arbitrator(s) they choose.

# Q. How Patent Rights Can Be Forfeited

Patents and their claims can be and often are retroactively declared invalid or unenforceable by the PTO or the courts for various reasons, such as:

- relevant prior art that wasn't previously uncovered (Chapter 6)
- public use or sale of the invention prior to the filing date of the patent application (Chapter 5, Section E)
- misuse of the patent by its owner—for example, by committing antitrust violations, and
- fraud on the PTO committed by the inventor—for example, by failing to reveal relevant facts about the invention and the prior art (Chapter 10, Section E4).

In addition to losing your patent rights, you may discover that what you thought was a broad claim is so narrow as to be virtually useless. Generally, you'll discover this when your airtight infringement action goes down the drain when the PTO or the judge declares your patent noninfringed.

Most people are surprised to learn that patents, although duly and legally issued, can be declared invalid, nonenforceable, or noninfringed. In other words, a patent isn't the invincible weapon many believe it to be. Rather, a patent can be defeated if it has weaknesses or if it isn't used in the proper manner. Still, 50% of patents that get to court are upheld. In addition, the percentage of patents that are treated as valid is higher than the court statistics indicate, since they don't count the many patents that don't get to court because the infringers saw the impossibility of invalidating them or didn't want to spend the \$250,000 or more necessary to fight the patent.

An accused infringer of a patent can avoid liability (that is—defend against the infringement action) in three different ways:

- by showing that the claims of the patent aren't infringed
- by showing that the patent isn't enforceable, or
- by showing that the patent is invalid.

With regard to the first, noninfringement has already been covered above in Section J.

Under the second, a patent can be declared nonenforceable if the owner of the patent has misused the patent in some way or has engaged in some illegal conduct that makes it inequitable for the owner to enforce the patent. Some examples of conduct that will preclude enforceability of a patent are:

- false marking (marking products with patent numbers that don't cover the product marked)
- illegal licensing practices, such as false threats of infringement
- various antitrust violations, such as package licensing
- extended delay in bringing suit, which works to the prejudice of the accused infringer, and
- fraud on the PTO, such as withholding a valuable reference from your Information Disclosure Statement, or failing to disclose the full and truthful information about your invention in your patent application. (See Inventor's Commandment 17 in Chapter 10.)

Third, the validity of the patent being sued on can be challenged by:

- prior-art references that the PTO didn't discover or use properly
- proof that the specific machine covered by the patent is inoperable
- a showing that disclosure of the patent is incomplete, that is, it doesn't teach one skilled in the art to make and use the patented invention
- a showing that the claims are too vague and indefinite under section 112, or
- a showing that the patent was issued to the wrong inventor, etc.

As you can imagine, the subjects of patent nonenforceability and invalidity are also complex and difficult. In fact, it has been said that if enough money is spent, almost any patent can be "broken." However, patents are respected in many quarters and, as stated, billions of dollars change hands in the United States each year for the licensing and sale of patent rights.

# R. Your Patent Is Subject to Interference for One Year

For one year following the issuance of your patent, you are potentially subject to losing it if another inventor who has a pending application on the same invention can copy your claims in their application and can get the PTO to declare an interference. If the other inventor wins "priority" in the interference—that is, the PTO finds that the other inventor "reduced the invention to practice" (built and tested it or filed a patent application) before you, or conceived it first and was diligent in effecting a reduction to practice—you'll effectively lose your patent or any claims in issue. While conflicts between patent applications and in-force patents are relatively uncommon, they do occur, due to the failure of the examiner to spot the interfering application before your patent issues. (See Chapter 13, Section K, for more on this.)

# S. Tax Deductions and Income

I include this brief section because, unfortunately, most inventors give no thought whatever to taxes, either with regard to the money they spend to get their patents, or to the money they make when they sell or license their patents. I say "unfortunately" because the government will effectively subsidize your patent expenses by allowing you to deduct them. Because of space limitations, I can't provide a full guide to all of the patent-tax rules, but here are the basics. You should consult a tax professional or the IRS for the final word:

1. You can legally deduct your patent and invention expenses (i.e., the cost of this book, patent searches, drafting and attorney fees, PTO fees, technical research, models, experimentation and testing, up to \$25,000 of depreciable property, etc.) if the IRS considers that your inventing constitutes a trade or business. If you buy depreciable property above the \$25,000 limit, you must depreciate this over its useful life. If you meet the trade or business test, you're in luck: You can deduct any net Schedule-C loss against your other (ordinary) income. However if the IRS considers that your inventing is a hobby (that is, you're a dilettante) they will allow you to deduct your patent and invention expenses only against any income that you receive from the hobby. What do you have to do to meet the trade or business test? The taxman will consider that you have engaged in a trade or business if you can show that you have been serious, diligent, and have spent substantial time on your invention

activities. In other words, Uncle Sam will give you a passing grade if you kept careful records, had a model made, did prior-art and marketing research, made substantial efforts to sell or license the invention, acted in a businesslike manner, etc.

- 2. If you license your invention on a nonexclusive basis (see Chapter 16), you haven't given away all of your rights, so your royalties are considered ordinary income. Report on Schedule C or Schedule E.
- 3. If you sell all of your patent rights, or grant a full exclusive license, the IRS considers that you've sold it all; your receipts or royalties, even though received over a long number of years, are considered capital gains; report on Schedule D.

# T. Patent Litigation Financing

Because of the high cost of litigation, cost assistance (at a price) is now available from several companies. Lloyds of London (www.lloyds.com) and Intellectual Property Insurance Services Corp. (www.infringeins.com), 9720 Bunsen Parkway, Louisville, KY 40299, 502-429-8007, write policies directly. These companies will, in return for an annual premium, reimburse part or all of the cost of patent enforcement litigation, up to the policy limit. You can even begin coverage while your patent application is pending. However, some companies may have a less-than-optimum rating and some may require you to jump through difficult hoops, such as getting an infringement and validity opinion from an independent attorney, before they will reimburse your expenses.

Below are some companies and firms that finance contingent-fee patent litigation. Carefully investigate any company before engaging them. Also, as stated, most litigating attorneys will take on contingent-fee litigation if the damages are substantial, the defendant has a deep pocket, and the patent is strong and clearly infringed. Below are just a few of the many litigating patent attorneys and services who have handled contingent-fee litigation. These listings do not imply any form of endorsement or recommendation of these attorneys or their services.

- Enpat, Inc. (www.enpat.com)
- General Patent Corporation International, (www. patentclaim.com)
- Patent Enforcement and Royalties Ltd. (www.Pearlltd. com)
- Costello, John P., Esq. (patents@cwnet.com)
- Hosteny, Joe, Esq. (jhosteny@hosteny.com)
- DiPinto & Shimokaji (shimokaji@dsattorneys.com)
- ThinkFire Services USA, Ltd. (info@thinkfire.com)

- America Invents (www.AmericaInvents.com).
- James Sokolove, Esq. (www.jimsokolove.com/other/ patent-infringement/index.aspx)
- IP Contingency Consortium (www.ipcontingency. com)
- Acacia Technologies Group (www.AcaciaTechnologies. com).

# RESOURCE

Nolo Lawyer Directory. Nolo maintains a lawyer directory (www.nolo.com/lawyers) with links to many patent and intellectual property attorneys.

If you want to sell your patent, Ocean Tomo (www. OceanTomo.com) holds auctions of patents and also provides other patent fiscal services.

Also, if you're sued for patent infringement, your own general liability insurance may reimburse you for the cost of defending the suit; see the article about this at p. 527 of the *Journal of the Patent and Trademark Office Society* for 1991 July.

## **U.** Summary

After you pay the issue fee, the PTO will print your patent and send you an Issue Notification and then the deed in a few months. It may be helpful to prepare a press release or advertise your patent for sale at this time. Check your patent for printing or other errors and obtain a Certificate of Correction if necessary. If the error is yours, the PTO charges a fee for issuing a Certificate. If you or a licensee is manufacturing a product under the patent, consider marking the product with the patent number. If you mark you can recover damages from infringers from the date you started marking, but they will have easy access to your patent number and may be more inclined to break your patent or design around it. A patent is intangible personal property that gives you a monopoly on the invention covered by the claims (so long as maintenance fees are paid), against anyone who makes, uses, sells, imports, etc., the invention. You can profit from a patent by selling or licensing it or using it to exclude others to create a monopoly (with higher prices) for yourself. However patents on medical procedures are no longer enforceable against health care providers. Patentees get offers for goods or services, but most are of no value.

Be sure to pay the three maintenance fees to keep your patent in force: The first is due 3.0 to 3.5 years after issue

(YAI), the second 7.0 to 7.5 YAI, and the third 11.0 to 11.5 YAI. If you neglect to pay any fee in the due period you may pay it in a grace period (next six months) with a surcharge and thereafter if the delay was unintentional (two-year limit) or unavoidable. However if you pay it after the grace period any infringer will acquire intervening rights.

If you discover an infringer the PTO will not help you; you must contact and sue the infringer. First get details of the infringing product, the company that makes it, including the amount of product sales, and the financial resources of the company. Then, compare your claims to verify infringement (be aware of the doctrine of equivalents and contributory infringement), write a letter, and sue in court or with the ITC if necessary.

To determine if you can make a product it is usually necessary to make a subject-matter search for applicable in-force patents. If an in-force patent is applicable you can design around the patent, ask for a license, or try to break the patent.

There are five ways to cite prior art against patent applications and patents:

- the usual IDS citation against your own patent application
- citation against a published patent application of another
- protest against any pending application
- citation in the file of a patent
- file a request for reexamination (ex parte or inter partes)—reexamination can be used to invalidate a patent if new prior art is discovered.

All patent appeals must go to the Court of Appeals for the Federal Circuit, which has turned antipatentee in recent years. Juries no longer have the power to interpret patent claims, but they can otherwise be propatentee. Arbitration is an alternative to patent infringement lawsuits. Patent rights can be forfeited in various ways, e.g., if relevant prior art or a prior public use or sale is discovered, the patent is misused, or the patentee committed fraud on the PTO by not citing prior art that it knew of.

Up to one year after your patent issues anyone with a pending application on the same invention can get into interference with your patent. Patent expenses can be deducted from ordinary income if you're a serious inventor, or otherwise just against royalties. Insurance is available to finance patent litigation and companies and attorneys are available to finance patent infringement litigation on a contingency basis.

# CHAPTER

# Ownership, Assignment, and Licensing of Inventions

Α.	The Property Nature of Patents	436
B.	Who Can Apply for a Patent?	436
C.	Joint Owners' Agreement	437
D.	Special Issues Faced by the Employed Inventor	438
E.	Assignment of Invention and Patent Rights	440
F.	Record Your Assignment With the PTO	441
G.	Licensing of Inventions—An Overview	443
H.	Universal License Agreement	444
I.	How Much Should You Get for Your Invention?	447
J.	Summary	449
к.	Desiderata for PTO	449

#### **Inventor's Commandment 31**

File a patent application in the names of all actual inventors, but no one else. To transfer part or the entire ownership of an application or patent, the inventorapplicant(s) must sign an *assignment*, and to give permission to practice a claimed invention, they must use a *license agreement*.

#### **Inventor's Commandment 32**

If a patent has several owners, absent any agreement to the contrary the law permits any owner to practice the invention without accounting to any other owners. All joint owners should thus consider signing a Joint Owners' Agreement requiring cooperation and sharing of any profits from the patent.

In the simplest possible situation, a single inventor invents something, obtains a patent on it, manufactures it, and markets it directly to the public for the full period that the patent remains in force. In most instances, things are not that simple. Two or more people may be involved in the conception of the invention, and many more in its development and marketing. A business may want to use the invention and be willing to pay large royalties for the privilege. Employees and employers may disagree over who owns a particular invention that was developed at least partially on company time or with company materials or facilities. Thus, the entire question of invention ownership and utilization can become complex.

In this chapter, I outline some of the ways to deal with these various ownership questions and the common agreements that are used in the process. However, because the subject of invention ownership, licensing, and transfer is complicated, you'll probably want to retain a lawyer, if only to review your plans and paperwork.

# A. The Property Nature of Patents

Before I begin explaining who owns an invention, it might be helpful to review exactly what patent ownership means. Think of a patent as a valuable property right. This right, as I've stressed elsewhere in this book, gives you the right to exclude others from manufacturing, using, selling, and importing your invention. This means that you have, in effect, an enforceable legal monopoly on the invention for the in-force period of the patent. If you do grant a company permission to use your invention, the law terms this permission a "license." As with most other intangible economic rights—such as the right to operate a business, the right to withdraw money from a bank account, and the right to vote stock in a corporation—patent rights, or a portion of them, can be sold to others, or licensed for a particular use over a particular period of time.

An invention has virtually no economic value to its inventor unless it is patented, sold, licensed, or used as a trade secret, or it has some other protection under intellectual property laws (see Chapter 1, Sections G to S). Most inventors find it difficult to make sales of nonpatented inventions or inventions protected under trade secret law. For that reason, patent ownership and invention ownership often amount to the same thing.

# B. Who Can Apply for a Patent?

As stated in Chapter 10, Section E2, only the true inventor(s) can apply for a patent. As mentioned in Chapter 1, when it comes to eligibility to apply for a patent, the status of the applicant(s)-inventor(s) makes no difference, so long as each is a true inventor. That is, an applicant can be of any nationality, sex, age, or even incarcerated, insane, or deceased. (Insane and deceased people can apply for patents through a legal representative.)

What happens to patent ownership if more than one person is involved in a particular invention? If other people are involved in the inventing stage, they're considered joint or coinventors. Most often, the trick is to determine what type of activity constitutes invention. For instance, suppose one person came up with the concept of the invention, while the other merely built and tested it—that is, did not contribute any inventive concepts but merely did what any skilled artisan or model maker could do. In this situation the second person is not a coinventor. Similarly, financiers, or others who provided business advice, but not technical input, should not be listed as coinventors.

On the other hand, suppose one person came up with the idea for an invention and a model maker then came up with valuable suggestions and contributions that went beyond the skill of an ordinary model maker or machinist and made the invention work far better. In this situation both people should be named as coinventors on the patent application (see Chapter 10, Section E2), provided the model maker's contribution is present in at least one claim.

The PTO and the courts don't recognize degrees of inventorship. Thus, the order in which the inventors are

named on a patent application is legally irrelevant, although the first-named inventor will be more prominent in the printed patent.

If the joint applicants invented different parts of the claimed invention, they should keep accurate records as to what part each invented. That way, if one inventor's part is dropped later during the prosecution, they can change the named inventors. For this purpose I have provided Form 16-1, Joint Applicants—Statement of Respective Contributions, (see Appendix 7). I strongly recommend that all inventors complete this form whenever two or more people apply for a patent.

Completing this form is straightforward: Enter the title of the application or invention, then fill out each inventor's contribution in the right-hand blocks. Have each inventor sign and date in the left-hand column adjacent to their contribution. Each inventor should keep a copy of the form (don't file it with the PTO) and refer to it later—for example, if the claims are changed in any way so that one inventor's contribution is no longer claimed, the inventors should remove that inventor from the application. See Patent Rules 48 and 324. Joint inventors need not have worked together either physically or at the same time, and each need not have made the same type or amount of contribution. To qualify as a coinventor, as stated, an inventor need merely have contributed something to at least one claim of the application, even if it's a dependent claim.

Another problem sometimes arises when two or more persons work on an invention, but not all of them are named as applicants in the patent application. Disputes regarding inventorship with the omitted inventor(s) sometimes arise later. For example, a model builder may later come back, after an application is filed, and claim to have been wrongfully excluded as a joint applicant. As I stated in Chapter 3, the best way to avoid such problems is for all inventors to keep a lab notebook-that is, a technical diary, which faithfully records all developments and is frequently signed by the inventor(s) and witnesses. In that way the complaining model builder can be answered by positive proof from the true inventor(s). Also using the Consultant's Work Agreement (Form 4-3) will eliminate many potential disputes since it requires the consultant to assign (legally transfer ownership of) all inventions that they make to the inventor who hires the consultant. Absent such documentation, or agreement, expensive disputes can arise, with only vague memories to deal with.

It's important to include in your application all the inventors who are true inventors and to exclude those who aren't inventors. If it is discovered later that your inventorship is incorrect, and that the mistake resulted from bad faith, your patent can be held invalid, although this rarely happens. (If you do discover that the wrong inventor(s) is (are) named on a patent or patent application, this can be corrected under Patent Rules 48 or 324.)

**Common Misconception:** If you want to make your financier a 50% owner of your invention, it is okay to do this by filing the patent application in both of your names.

**Fact:** A U.S. patent application must be filed in the name(s) of the true inventor(s) only. There are several legitimate ways to convey an interest in your invention to a non-inventor. (See Sections E and G, below.)

**Common Misconception:** If you came up with a bare concept for a valuable invention and your associate "took your ball and ran with it"—that is, built and tested the invention after hundreds of hours of work leading to final success, then your associate must be named as a coinventor with you.

Fact: As stated above, only the true inventor(s)—that is, the one(s) who came up with the inventive concepts recited in the claims—should be named as applicant(s). An associate who did only what any model maker would have done should not legally be named as coinventor, no matter how much work was involved. On the other hand, if your associate contributed inventive concepts that made the invention workable, and that are recited in one or more claims, then the associate should be named as a joint inventor with you.

#### **Changing Inventorship**

If you find that the incorrect inventors are named in a patent application or patent, for example, due to a change in the subject matter claimed, or discovery of an earlier error, you can correct inventorship by following the procedures under PTO Rule 48 (patent applications) or Rule 324 (patent). At least one original inventor must always be retained, that is, it is not possible to change inventorship so that all inventors in the application as originally filed are changed.

# C. Joint Owners' Agreement

Problems commonly arise in situations where there are two or more inventors or owners of a patent application or patent. These include questions as to who is entitled to commercially exploit the invention, who is entitled to any financial shares, what type of accounting must be performed on partnership books, etc. Fortunately, most of these predictable problems can be ameliorated, if not completely prevented from arising, by the use of a Joint Owners' Agreement (JOA).

The JOA is also desirable because a federal statute (35 USC 262) provides that either of the joint owners of a patent may make, use, or sell the patented invention without the consent of and without accounting to (paying) the other joint owner(s). This statute seems unfair, since it can work a severe hardship on one joint owner in either of two ways:

- 1. If one joint owner exploits and derives income from the patent while pushing the other aside, the passive joint owner will not be rewarded for any inventive contribution (if an inventor) or any capital contribution (if an investor—that is, someone who has bought part of the patent).
- 2. If one joint owner works hard to engineer and develop a market for the patented product, the other joint owner can step in as a competitor without compensating the engineer or marketing pathmaker for the efforts accomplished.

The JOA that I provide as Form 16-2 prevents these results from occurring and also accomplishes the following:

- Prohibits any joint owner from exploiting the patent without everyone's consent, except that if there is a dissenter, a majority can act if consultation is unsuccessful.
- Provides that in case of an equally divided vote, the parties will select an arbiter, whose decision shall control.
- Provides that disputes are to be resolved by mediation or binding arbitration if mediation fails.
- Provides that the parties shall share profits proportionately, according to their interests in expenditures and income, except that if one party does not agree to an expenditure, the other(s) can advance the amount in question, subject to double reimbursement from any income.
- Provides that if an owner desires to manufacture or sell the patented invention, that owner must pay a reasonable royalty to all other owners, including the manufacturing owner.

You should not regard this agreement as cast in stone, but merely as one solution to an unfair statute. You may ignore, modify, add to, or replace this agreement with any understanding you wish, so long as you're aware of the problems of Section 262, as paraphrased above.

The manner of completing the JOA of Form 16-2 is straightforward. Fill it in after or concurrently with an assignment (Section E, below) or a joint patent application (Chapter 10). Fill in the names and respective percentages owned by each at the top of the form, identify the patent application (or patent) next, and have each joint owner sign and date the end of the form. As with all agreements, each joint owner should get and preserve an original signed copy. The JOA should not be filed in the PTO.

CAUTION Space does not allow me to freely explain the possible ramifications of each paragraph in the JOA, or the many possible variations that might be more appropriate to your situation. If you want to be sure that your joint owners' agreement accurately reflects your needs, consult a patent attorney.

# D. Special Issues Faced by the Employed Inventor

Many inventors are employed in industries that are at least somewhat related to the inventing they do on their own time. Such inventors naturally have a strong desire to learn what rights, if any, they have on inventions that they make during their employment, both on their own time and when they are on the job. This complex subject is covered in detail in *Who Owns Innovation? The Rights and Obligations of Employers and Employees*, by Spanner (Dow Jones Irwin 1984). I'll just cover the high points here.

Generally, the rights and obligations of employed inventors are covered by the Employment Agreement (EA) they sign with their employer—that is, the EA prevails unless it conflicts with state law. (See below.) Below is an example (Fig. 16A) of a typical EA.

If you have *no* EA, it is possible that an employer may own rights to your employee-created invention under the "employed to invent" doctrine. How does this rule apply? If you are employed—even without a written employment agreement—to accomplish a defined task, or are hired or directed to create an invention, your employer will own all rights to the subsequent invention. This doctrine is derived from a Supreme Court ruling that stated, "One employed to make an invention, who succeeds, during his term of service, in accomplishing that task, is bound to assign to his employer any patent obtained." (*Standard Parts Co. v. Peck*, 264 U.S. 52 (1924).) Generally, most companies prefer to use an EA because it is more reliable and easier to enforce than this implied agreement.

If you have no EA and are not employed to invent, you'll own all your inventions, subject to the employer's extensive "shop rights" (that is, a right to use the invention solely for

	Agreement
IN CONSIDERATION of my agree as follows:	y employment or the continuance of my employment by VARIAN ASSOCIATES, I
subsidiaries and, or its Agreement owns more	reement the term "the Company" shall include VARIAN ASSOCIATES, its affiliates in which VARIAN ASSOCIATES now or hereafter during the term of this than twenty percent of the stock eligible to vote for directors and the assignees and SSOCIATES, its subsidiaries and affiliates.
concerning the Compa developments, and pla to unauthorized persor an officer of the Compa information has becom	and know-how, whether or not in writing, of a private, secret or confidential nature any's business affairs, including its inventions, products, processes, projects, ns are and shall be the property of the Company, and I will not disclose the same as or use the same for any unauthorized purposes without written approval by any, either during or after the term of my employment, until such time as such he public knowledge. I also agree to treat all U. S. Government classified information onner specified by applicable Government regulations.
material containing material containing material or possession shall be performance of Compared to the performance of Compar	, memos, reports, sketches, drawings, laboratory notebooks or other written tter of the type set forth in paragraph 2 above which shall come into my custody and are the exclusive property of the Company to be used by me only in the any duties and that all such records or copies thereof in my custody or possession e Company upon termination of my employment.
in paragraphs 2 and 3	not to disclose or to use proprietary or confidential information of the types set forth above also extends to such types of information of customers of the Company or any, who may have disclosed or entrusted such information to the Company or me .
all inventions, improver solely or jointly with oth which are conceived or in a technical or profes engineering or manufac that is either financed of	to assign to the Company or its designee all my right, title and interest in and to ments, discoveries or technical developments, whether or not patentable which I, hers, may conceive or reduce to practice during the term of my employment and r first actually reduced to practice (a) in the utilization by the Company of my service sional capacity in the areas of research, development, marketing, management, cturing, or (b) pursuant to any project of which I am a participant or member and or directed by the Company, or (c) at the Company's expense, in whole or in part. Al vements, discoveries or technical developments shall remain my property.
employment, with resp the Company's or its d developments, and to s	se to and to cooperate with the Company or its designee, both during and after ect to the procurement of patents for the establishment and maintenance of esignee's rights and interests in said inventions, improvements, discoveries or ign all papers which the Company may deem necessary or desirable for the purpose or its designee with such rights, the expense thereof to be borne by the Company.
practice after I enter the	e Company certain inventions which I may conceive or first actually reduce to e employ of the Company, I have listed below all those inventions which I own I believe should be brought to the attention of the Company to avoid future to ownership.
Energy Act of 1954, as solely or jointly with oth	claim for pecuniary award or compensation under the provisions of the Atomic amended, with respect to any invention or discovery made or conceived by me, ners, in the course of or under any contracts that the Company now has or may hav he Atomic Energy Commission during the term of my employment.
DATE	EMPLOYEE
DATE	WITNESS
	PRIOR INVENTIONS OWNED BY EMPLOYEE (PLEASE USE REVERSE SIDE IF MORE SPACE IS REQUIRED)

the employer's business, without paying the employee) on inventions made using company time, facilities, or materials.

If you *have* an EA, it will almost certainly require that you assign (legally transfer) to your employer all inventions, that are:

- made during the term of employment (note that Form 16A asks you to list all inventions you owned prior to employment—those are excluded from the agreement)
- 2. related to the employer's existing or contemplated business
- 3. made by using the employer's time (that is, the time for which the employee is paid), facilities, or materials, or
- 4. made as a result of activity within the scope of the employee's duties.

Note that under items 1, 2, and 4, even if an employee makes an invention at home, on the employee's own time, the employer still can be entitled to ownership.

Also, you'll usually be bound to disclose *all* inventions to the employer (so the employer can determine if they're assignable). Lastly, most EAs will require you to keep your employer's trade secrets confidential during and after your employment. Some states, such as California, have enacted statutes (Calif. Labor Code, Sections 2870 et seq. and 2860) prohibiting the employer from requiring the employee to sign any EA that is broader than the foregoing. For example, under such statutes the employee can't be made to turn over all inventions, no matter where and when made, to the employer. Similarly, the employer is prohibited from providing an EA that states that everything an employee acquires from the employer (except salary) belongs to the employer.

**EXAMPLE:** Griselda is an engineer employed by Silicon Valley Chips (SVC) to design integrated circuits. Griselda's EA requires her to disclose to SVC all inventions made during the term of her employment at SVC and to assign to SVC all inventions which relate to integrated circuits or SVC's business, or which she makes using SVC's time, facilities, or materials. While employed, Griselda invents a new toilet valve at home in her workshop. The toilet valve is clearly outside the scope of SVC's business and therefore, Griselda owns it totally. However, she should disclose the valve to SVC (regardless of whose time it was invented on). Later, Griselda, while still employed but on vacation, is cogitating about an integrated circuit design problem she had last week at work. She comes up with a valuable, less-expensive integrated circuit passivation technique. Since this invention relates to SVC's business, SVC owns it and Griselda must disclose it to SVC and sign

any patent application and assignment on it that SVC requests.

If the invention is clearly within the scope of the EA, or is in a gray area, I still recommend first disclosing it to the employer. If the employer isn't interested in the invention after reviewing it, the employee can apply for a release, a document under which the employer reassigns or returns the invention to the employee. (The employer may retain a "shop right" under the release—that is, a nontransferable right to use the invention for its own purposes and business only.)

If the invention is in the gray area and the employer wants to exploit the invention, the employee can then try to negotiate some rights, such as a small royalty, or offer to have the matter decided by arbitration. Failing this, a lawsuit may be necessary, but I favor employees disclosing "grayarea" inventions so that a cloud of ownership uncertainty will not engulf their invention.

Most EAs also require the invention-assigning employee to keep good records of inventions made and to cooperate in signing patent applications, giving testimony when needed, even after termination of employment. Most companies give the employee a small cash bonus, usually from one to several thousand dollars or more, when the employee signs a company patent application. This bonus is not in payment for the signing (the employee's wages are supposed to cover that) but to encourage employees to invent and turn in invention disclosures on their inventions. Some employers, such as Lockheed, give their inventor-employees a generous cut of the royalties from their invention, and some will even set up a subsidiary entity (partly owned by the employeeinventor) to exploit the invention. Most, however, prefer to reward highly creative employees via the salary route.

Legislation has been proposed and engineering organizations have sought to expand the rights of the employed inventor. One of these proposals is to change the U.S. to the German system, where employees own their inventions but usually assign them to their employers in return for a generous cut, such as 20% of the profits or royalties.

## E. Assignment of Invention and Patent Rights

Suppose you're an employed inventor and you make an invention on your employer's time and your employer wants to file a patent application on it. Under the law, every patent application must be filed in the name(s) of the true inventor(s). This raises a problem. If it's filed in your name, how will the employer get ownership? Since inventions, patent applications, and patents aren't tangible things like a car, money, or goods, you can't transfer ownership by mere delivery, or even by mere delivery with a bill of sale or receipt. To make a transfer of ownership in the arcane patent world, you must sign an "assignment"—a legal document that the law will recognize as effective to make the transfer of ownership.

An assignment for transferring ownership of an invention and its patent application is provided as Form 16-3 (Appendix 7). (The PTO does not provide an assignment form.) The assignment should be recorded in the PTO to be fully effective—see next section.

As indicated, employed inventors ("assignors") usually make full assignments (transfer of 100% of the invention and its patent application) to their employers ("assignees"). They do this because they have agreed, in their EA, to assign all inventions they make within the scope of their employment to their employer. In these cases the assignee is usually a corporation.

A partial assignment (transfer of less than 100%) is usually made where the assignee (the person getting the transferred interest) has financed all or part of the patent application.

The assignment document presented here, like the Joint Owners' Agreement, is but one of many possible alternatives. If you use it, you may want to change a number of provisions to fit your situation. Also, keep in mind my cautionary note regarding the Joint Owner's Agreement, that is, a consultation with a patent attorney is advisable if you wish to fully understand how this agreement will affect your rights. For example, where there will be many owners of the patent application, the percentage interest of each should be specifically listed in the last sentence of paragraph 1.

The assignment can also be used to convey title to provisional applications, as well as title or ownership of any reissues or continuing cases (see Chapter 14) of the basic application referred to in part (B) of the assignment, as well as any provisional applications that the basic application claims priority of, and any regular (nonprovisional) applications which claim priority of the basic application, if the basic application is a provisional. A regular patent application can claim priority of a provisional application even if the regular and provisional are not commonly owned, so long as they both have a common inventor and the regular is filed within a year of the provisional.

To complete the assignment do the following:

**Lines 1-3:** Insert the names of the assignors (the inventor patent applicants) on lines 1 and 2 of the first paragraph after "received," and insert their cities and states of residence after "of" on line 3.

**Lines 4-6:** Do the same for the assignee on line 4. **Line 7:** Put the percentage of the patent rights being assigned (normally 100%).

Lines 8-9: Put the title of the invention on line 7. Lines 10-12: Put the date the patent application was signed (sometimes termed "executed" in the law) on line 11. If the application has already been filed, also put the serial number of the patent application on line 11 and put the filing date on line 12. Put the percentages owned by the assignor and assignee in the penultimate line of this paragraph.

Each assignor should sign and date the assignment. If the assignment is to be used abroad, have two witnesses sign and date the bottom two lines to make it recordable abroad. The PTO no longer requires notarization. A completed assignment is shown in Fig. 16B

#### F. Record Your Assignment With the PTO

To be fully effective, the assignment must be recorded in the PTO (just as the deed to your house must be recorded with your county clerk). If the assignment is not recorded, and the assignors make a subsequent (fraudulent) assignment to a different assignee who is unaware of the first assignment, the second assignee's rights will prevail over those of the first assignee if the second assignee records the assignment first. (Lawyers call this situation a "race arrangement" since the assignee who prevails is the one who wins the race to the PTO.) This means any assignee should record the assignment as soon as possible after it's signed.

The easiest way to record an assignment in the PTO is to do so online. Make a PDF copy of the signed assignment with a scanner, then go to http://epas.uspto.gov, and follow the instructions: Fill out the recordation form online, attach the assignment, pay by credit card, and submit the forms for recording. If you don't have a scanner and Internet access, you can record the assignment by mail or fax. First fill out a cover sheet (Form 16-4 or PTO-1595) and note the PTO's recordation fee, which is listed in Appendix 4, Fee Schedule. Then send or fax the assignment and cover sheet to the PTO with the recording fee. You can pay the recording fee by a credit card payment form or check. The mail address and the fax number are listed at the bottom of the cover sheet form. If you mail the papers, don't forget the usual receipt postcard. The PTO will record the assignment by making a copy of it and the cover sheet, and return the recorded assignment and cover sheet and a record sheet listing the assignment data to the person requesting recording.

If an assignment has been signed before the patent application is filed, it is permissible to send the assignment

For value rece	ived, Roberta A	nn Briskin	,
of N	lerion Station, PA		
		s, transfers, and sets over unto	Rotten Kid
	•	fter ASSIGNEE) <u>100</u> % of the f titled " <u>Poetry Therapy S</u>	
		for United States patent therefor, Trademark Office Serial Number	signed by ASSIGNOR on 10/123,456 ,
		; (C) any patent or reissues of a	
			hich said application claims priority
of, or nonprov	isional applications which clair	m priority of said application, or o	continuations, continuations-in-
part, substitut	es, or divisions of said applicat	tion. ASSIGNOR authorizes ASSIC	GNEE to enter the date of signature
and/or Serial N		spaces above ASSIGNOR also au	thorizes and requests the Commis-
	lumber and Filing Date in the		thorizes and requests the Commis-
sioner for Pate	lumber and Filing Date in the notes to issue any resulting pater	nt(s) as follows:%	thorizes and requests the Commis- 6 to ASSIGNOR and <u>100</u>
sioner for Pate	lumber and Filing Date in the notes to issue any resulting pater		
sioner for Pate % to ASSIGNE	lumber and Filing Date in the nts to issue any resulting pater E. (The singular shall include th	nt(s) as follows:%	6 to ASSIGNOR and <u>100</u>
sioner for Pate % to ASSIGNE ASSIGNOR he	lumber and Filing Date in the nts to issue any resulting pater E. (The singular shall include th reby further sells, assigns, tran	nt(s) as follows: <u>0</u> %	6 to ASSIGNOR and <u>100</u> EE, the above percentage of
sioner for Pate % to ASSIGNE ASSIGNOR he ASSIGNOR's e	lumber and Filing Date in the nts to issue any resulting pater E. (The singular shall include th reby further sells, assigns, tran ntire right, title, and interest in	nt(s) as follows: <u>0</u> % he plural and vice versa herein.) Isfers, and sets over unto ASSIGN n and to said invention in each an	to ASSIGNOR and <u>100</u> EE, the above percentage of d every country foreign to the
sioner for Pate % to ASSIGNE ASSIGNOR he ASSIGNOR's e United States;	lumber and Filing Date in the nts to issue any resulting pater E. (The singular shall include th reby further sells, assigns, tran ntire right, title, and interest in and ASSIGNOR further conve	nt(s) as follows: <u>0</u> % he plural and vice versa herein.) Isfers, and sets over unto ASSIGN n and to said invention in each an eys to ASSIGNEE the above percer	to ASSIGNOR and <u>100</u> EE, the above percentage of d every country foreign to the ntage of all priority rights resulting
sioner for Pate % to ASSIGNE ASSIGNOR he ASSIGNOR's e United States; from the abov	lumber and Filing Date in the nts to issue any resulting pater E. (The singular shall include th reby further sells, assigns, tran ntire right, title, and interest in and ASSIGNOR further conve e-identified application for Un	nt(s) as follows: <u>0</u> % he plural and vice versa herein.) Isfers, and sets over unto ASSIGN n and to said invention in each an eys to ASSIGNEE the above percen nited States patent. ASSIGNOR ag	to ASSIGNOR and <u>100</u> EE, the above percentage of d every country foreign to the ntage of all priority rights resulting grees to execute all papers, give any
sioner for Pate % to ASSIGNE ASSIGNOR he ASSIGNOR's e United States; from the abov required testir	lumber and Filing Date in the nts to issue any resulting pater E. (The singular shall include the reby further sells, assigns, tran ntire right, title, and interest in and ASSIGNOR further conve e-identified application for Un nony, and perform other lawfu	nt(s) as follows: <u>0</u> % he plural and vice versa herein.) Isfers, and sets over unto ASSIGN n and to said invention in each an eys to ASSIGNEE the above percer nited States patent. ASSIGNOR ag ul acts, at ASSIGNEE's expense, as	to ASSIGNOR and <u>100</u> EE, the above percentage of d every country foreign to the ntage of all priority rights resulting grees to execute all papers, give any ASSIGNEE may require to enable
sioner for Pate % to ASSIGNE ASSIGNOR he ASSIGNOR's e United States; from the abov required testir ASSIGNEE to p	lumber and Filing Date in the nts to issue any resulting pater E. (The singular shall include the reby further sells, assigns, tran ntire right, title, and interest in and ASSIGNOR further conve e-identified application for Un nony, and perform other lawfu	nt(s) as follows: <u>0</u> % he plural and vice versa herein.) Isfers, and sets over unto ASSIGN n and to said invention in each an eys to ASSIGNEE the above percer nited States patent. ASSIGNOR ag ul acts, at ASSIGNEE's expense, as any resulting patent of the United	to ASSIGNOR and <u>100</u> EE, the above percentage of d every country foreign to the ntage of all priority rights resulting grees to execute all papers, give any ASSIGNEE may require to enable d States and countries foreign
sioner for Pate % to ASSIGNE ASSIGNOR he ASSIGNOR's e United States; from the abov required testir ASSIGNEE to p thereto, and to	lumber and Filing Date in the nts to issue any resulting pater E. (The singular shall include the reby further sells, assigns, tran ntire right, title, and interest in and ASSIGNOR further conve e-identified application for Un nony, and perform other lawfu perfect ASSIGNEE's interest in a acquire, hold, enforce, conve	nt(s) as follows: <u>0</u> % he plural and vice versa herein.) Isfers, and sets over unto ASSIGN n and to said invention in each an eys to ASSIGNEE the above percer nited States patent. ASSIGNOR ag ul acts, at ASSIGNEE's expense, as any resulting patent of the United	to ASSIGNOR and <u>100</u> EE, the above percentage of d every country foreign to the ntage of all priority rights resulting grees to execute all papers, give any ASSIGNEE may require to enable
sioner for Pate % to ASSIGNE ASSIGNOR he ASSIGNOR's e United States; from the abov required testir ASSIGNEE to p thereto, and to	lumber and Filing Date in the nts to issue any resulting pater E. (The singular shall include the reby further sells, assigns, tran ntire right, title, and interest in and ASSIGNOR further conve e-identified application for Un nony, and perform other lawfu	nt(s) as follows: <u>0</u> % he plural and vice versa herein.) Isfers, and sets over unto ASSIGN n and to said invention in each an eys to ASSIGNEE the above percer nited States patent. ASSIGNOR ag ul acts, at ASSIGNEE's expense, as any resulting patent of the United	to ASSIGNOR and <u>100</u> EE, the above percentage of d every country foreign to the ntage of all priority rights resulting grees to execute all papers, give any ASSIGNEE may require to enable d States and countries foreign
sioner for Pate % to ASSIGNE ASSIGNOR he ASSIGNOR's e United States; from the abov required testir ASSIGNEE to p thereto, and to thereof, and A	lumber and Filing Date in the nts to issue any resulting pater E. (The singular shall include the reby further sells, assigns, tran ntire right, title, and interest in and ASSIGNOR further conve e-identified application for Un nony, and perform other lawfu perfect ASSIGNEE's interest in acquire, hold, enforce, conver SSIGNEE's interest therein.	nt(s) as follows: <u>0</u> % he plural and vice versa herein.) Isfers, and sets over unto ASSIGN n and to said invention in each an eys to ASSIGNEE the above percer nited States patent. ASSIGNOR ag ul acts, at ASSIGNEE's expense, as any resulting patent of the United	EE, the above percentage of d every country foreign to the ntage of all priority rights resulting grees to execute all papers, give any ASSIGNEE may require to enable d States and countries foreign patent and reissues and extensions
sioner for Pate % to ASSIGNE ASSIGNOR he ASSIGNOR's e United States; from the abov required testir ASSIGNEE to p thereto, and to thereof, and A In testimony v Signature	lumber and Filing Date in the nts to issue any resulting pater E. (The singular shall include the reby further sells, assigns, tran ntire right, title, and interest in and ASSIGNOR further conver- e-identified application for Un- nony, and perform other lawfu perfect ASSIGNEE's interest in acquire, hold, enforce, conver- SSIGNEE's interest therein. thereof ASSIGNOR has hereur <i>Roberta Gnn Briskin</i>	nt(s) as follows: <u>0</u> % he plural and vice versa herein.) isfers, and sets over unto ASSIGN n and to said invention in each an eys to ASSIGNEE the above percer nited States patent. ASSIGNOR ag ul acts, at ASSIGNEE's expense, as any resulting patent of the United y, and uphold the validity of said nto set its hand and seal on the da	EE, the above percentage of d every country foreign to the ntage of all priority rights resulting grees to execute all papers, give any ASSIGNEE may require to enable d States and countries foreign patent and reissues and extensions ate below.
sioner for Pate % to ASSIGNE ASSIGNOR he ASSIGNOR's e United States; from the abov required testir ASSIGNEE to p thereto, and to thereof, and A In testimony v Signature	lumber and Filing Date in the nts to issue any resulting pater E. (The singular shall include the reby further sells, assigns, tran ntire right, title, and interest in and ASSIGNOR further conver- e-identified application for Un- nony, and perform other lawfu perfect ASSIGNEE's interest in acquire, hold, enforce, conver- SSIGNEE's interest therein. thereof ASSIGNOR has hereur <i>Roberta Gnn Briskin</i>	nt(s) as follows: <u>0</u> % he plural and vice versa herein.) isfers, and sets over unto ASSIGN n and to said invention in each an eys to ASSIGNEE the above percer nited States patent. ASSIGNOR ag ul acts, at ASSIGNEE's expense, as any resulting patent of the United y, and uphold the validity of said nto set its hand and seal on the da	EE, the above percentage of d every country foreign to the ntage of all priority rights resulting grees to execute all papers, give any ASSIGNEE may require to enable d States and countries foreign patent and reissues and extensions
sioner for Pate % to ASSIGNE ASSIGNOR he ASSIGNOR's e United States; from the abov required testir ASSIGNEE to p thereto, and to thereof, and A In testimony v Signature Signature	lumber and Filing Date in the nts to issue any resulting pater E. (The singular shall include the reby further sells, assigns, tran ntire right, title, and interest in and ASSIGNOR further conver- e-identified application for Un- nony, and perform other lawfu perfect ASSIGNEE's interest in acquire, hold, enforce, conver- SSIGNEE's interest therein. thereof ASSIGNOR has hereur <i>Roberta Gnn Briskin</i>	nt(s) as follows: <u>0</u> % he plural and vice versa herein.) isfers, and sets over unto ASSIGN n and to said invention in each an eys to ASSIGNEE the above percer nited States patent. ASSIGNOR ag ul acts, at ASSIGNEE's expense, as any resulting patent of the United y, and uphold the validity of said nto set its hand and seal on the da	EE, the above percentage of d every country foreign to the ntage of all priority rights resulting grees to execute all papers, give any ASSIGNEE may require to enable d States and countries foreign patent and reissues and extensions ate below.
sioner for Pate % to ASSIGNE ASSIGNOR he ASSIGNOR's e United States; from the abov required testir ASSIGNEE to p thereto, and to thereof, and A In testimony w Signature Signature Witnessed by:	lumber and Filing Date in the nts to issue any resulting pater E. (The singular shall include the reby further sells, assigns, tran ntire right, title, and interest in and ASSIGNOR further convec- e-identified application for Un- nony, and perform other lawfu perfect ASSIGNEE's interest in a caquire, hold, enforce, convec- SSIGNEE's interest therein. whereof ASSIGNOR has hereur <i>Roberta Gnn Briskin</i>	nt(s) as follows: <u>0</u> % he plural and vice versa herein.) isfers, and sets over unto ASSIGN n and to said invention in each an eys to ASSIGNEE the above percernited States patent. ASSIGNOR ag ul acts, at ASSIGNEE's expense, as any resulting patent of the United y, and uphold the validity of said nto set its hand and seal on the dates <i>n</i>	EE, the above percentage of d every country foreign to the ntage of all priority rights resulting grees to execute all papers, give any ASSIGNEE may require to enable d States and countries foreign patent and reissues and extensions ate below.

Fig. 16B—Completed Assignment Form (Form 16-3 in Appendix 7)

in with the application and have it recorded at that time (see Chapter 10, Section H). However, you must fill in the date the application was signed (executed) on the assignment and cover sheet. (You won't be able to insert the serial (application) number or filing date since you don't know those yet.) However, even if the assignment is signed before filing, I prefer to wait until I can add the filing date and application (serial) number to it before sending it in for recording. This will connect it to the application in an unequivocal way. If you want to file the assignment after you file the application, you can file it online, or you can fax the assignment, the cover sheet, a CCPF or check (mail only) for the fee to Fax: 703-306-5995, or mail to "Mail Stop Assignment, Commissioner for Patents, P.O. Box 1450, Alexandria, VA 22313-1450." If you mail the papers, don't forget the usual receipt postcard.

## G. Licensing of Inventions—An Overview

If the owner of a patent application or patent can successfully exploit the invention, they will usually need to give permission to a manufacturer to make and sell the invention. Inventors, after all, are rarely also manufacturers. When an inventor gives another permission to manufacture and market an invention in exchange for compensation (such as a royalty or flat payment), it is, as stated, done with a document termed a "license." It is essential that a license agreement be written and signed by the inventor or owner of the patent or patent application (the licensor) and the manufacturer (the licensee). Here are just a few major considerations and terms that can be written into a license agreement:

- 1. The proposed licensee can buy an option from you (the licensor) under which you give it the exclusive (or nonexclusive) right to obtain a license under your patent application or patent within a fixed time, say two years. The payment for this option can be merely the company's agreement to research and develop your invention (this is a typical arrangement), or it can involve a cash payment. The general rule is that the more you receive up front, the more seriously the licensee will view and promote your invention.
- 2. As noted, if you grant the company a license, the license can be *exclusive*, under which you agree to license only the company and no one else. Alternatively, it can be *nonexclusive*, under which you license them but also have the right to license others. Exclusive licenses are more common, since manufacturers want to have a monopoly. Nonexclusive licenses are usually used where a very valuable invention exists and several manufacturers

want licenses to get into the business. For example, Pilkington Brothers, the great British glass company, granted many nonexclusive licenses under its float glass patents.

- 3. The license, if granted, can be for the life of the patent, or just for a limited term, say five years, with an option to renew for succeeding five-year terms.
- 4. The license can require the payment of an advance that may be recoverable against royalties, or it may be in addition to royalties. You, of course, want to get as much money at the beginning as possible under the old "bird-in-the-hand" theory.
- 5. The license can require the payment of minimum annual royalty payments during each year of its existence. This is usually done when an exclusive license is granted.
- 6. The license rights can be transferred ("assigned") by your licensee to another manufacturer, or any such assignment can be prohibited. From your point of view, it's a good idea to try to get a provision included in the agreement prohibiting assignment without your approval.

There are hundreds of other, less important, considerations in licensing, which I won't discuss here. Licensing, as you may have gathered by now, is a difficult, complex subject, and one that requires knowledge as well as negotiation skill. Unfortunately, most invention licensing agreements tend to be tailor-made by large corporations to protect their interests. To date, no good self-help law book deals with the ins and outs of doing this. However, I refer to several standard patent law treatises in Appendix 2, Resources: Government Publications, Patent Websites, and Books of Use and Interest.

It's important to realize that even though you can make a great invention, prepare a patent application on it, and sell it to a manufacturer, you may not be able to represent yourself adequately in negotiating a license agreement unless you're familiar with licensing and adept at business. It's therefore often wise to hire a patent lawyer to review any contract that is offered to you. You'll find this will probably cost several hundred dollars or more, but the money will be well spent, especially if you have a potentially good deal in the offing.

In fact, most reputable companies would prefer that you be represented by an attorney when you negotiate a license agreement and often give you money to pay an attorney. The reason for this is that an agreement between an unrepresented inventor and a much larger company is likely to be interpreted against the company by the courts. If the inventor is represented by an experienced lawyer, the courts will tend to treat the parties equally if a dispute later arises.

## H. Universal License Agreement

If you do feel confident enough to represent yourself, and you're the type of person who can go through a long license agreement with nit-picking skill and then competently negotiate with corporate pros, more power to you. Start your quest by referring to the Universal License Agreement in Appendix 7 (Form 16-5). This agreement can be used to exclusively or nonexclusively license your invention as well as to license know-how. It can also be used to grant a potential licensee an option to evaluate your invention for a given period in return for a payment. As I've said, most companies will either prefer their own license agreement or make one up from scratch, but you can use the Universal License Agreement for purposes of comparison.

Do you find the agreement long and complex? So do I. To deal with it easily, it's best to consider each of its parts separately. The sample shown (Fig. 16C) is for the first page of an exclusive license with an option grant and a knowhow license.

**Part 1: Parties and Summary of Terms.** The licensor is the party, usually the inventor, who does the licensing, while the licensee is the party who is licensed—that is, given permission to use the invention, patent, know-how, etc.

The Patent Royalty rate is the percentage rate the licensee pays for use of the patent. I made this rate low (2%) purposely, since a know-how license has been granted at a rate of 3% for an overall (total) royalty of 5%. It's usually to an inventor's advantage to license know-how, as well as patent rights, and to make the know-how rate as high a proportion of the total rate as possible. This is because patents can be held invalid and can only be licensed for a limited term (the duration of the patent application plus the approximately 18-year term of the patent), usually a total of about 19 years; whereas a know-how license can extend indefinitely. In order for know-how to be licensed, the inventor must actually transfer (or be able to transfer) some actual know-how to the licensee.

A licensing fee (advance) is customarily paid to the licensor upon signing the agreement as a reward for past work. In the agreement, the licensing fee is computed as an estimate of the first year's sales by multiplying (a) the Patent Royalty Rate by (b) the Estimated First Year's Sales in Units by (c) the Estimated Unit Price in dollars. Again, it's usually in the inventor's interest to get as large a signing bonus as possible, and not to have this money be set off against later royalty payments.

The "Exclusive" box is checked, indicating that only the licensee will be entitled to make, use, or sell the invention. If the "Nonexclusive" box is checked, the licensor will be able to license others, and the licensee and the licensor will be able to make, use, and sell the invention. The title, serial number, and filing date of the patent application are identified next.

The "Minimum Number of Units to Be Sold to Compute Minimum Annual Royalty" (whether or not they are actually sold) is provided to ensure that the licensor receives an adequate income from the licensee inasmuch as he can't, under an exclusive license, license others to derive more income. This minimum annual royalty has been computed on the basis of a minimum annual number of units to be sold (rather than a fixed dollar amount) to give the licensor the benefit of inflation in unit price. While the manufacturer can cut the price of the licensed product and thereby reduce its royalty payments to you, it's generally not in its interest to do this, since it will be reducing its profits as well. However, if you want protection against this possibility, you can substitute a fixed dollar amount for the minimum annual royalty.

For the privilege of obtaining an option to exclusively evaluate the invention for the Option Term, an Option Premium (a one-time cash payment) has been paid to the licensor.

The Know-How Royalty Rate is stated and is added to the Patent Royalty Rate to get the total, or Running Royalty Rate.

**Part 2: Effective Date.** The effective date of the agreement is the date when the last signature is made.

**Part 3: Recitals.** Here the Recitals provide the background reasons or premises for the agreement to aid in interpreting it. The recitals simply state that the licensor has an invention, a patent application, and possibly know-how, and the licensee desires to evaluate licensor's invention (if an option has been granted) and to make, use, and sell the licensed invention.

**Part 4: Option Granted.** This covers the parties' rights if an option has been granted. In this case, the regular license grant doesn't take effect yet, but the licensee has the exclusive right to investigate the invention for the option term indicated in Part 1. If the investigation is favorable, the licensee will exercise its option and the patent license grant of Part 5 will take effect. If not, the option will not be exercised and all rights will revert to the licensor and the licensor will get the results of the licensee's investigation of the invention.

**Part 5: License Grant.** This contains the actual license grant. This comes into play immediately if the invention is licensed or if an option is granted or if the option is granted and exercised. Remember, if an option is granted, the actual license isn't granted until the option is exercised. The license granted (exclusive or nonexclusive) gives the licensee the right to make, use, and sell the licensed product in the

\_\_\_\_\_, Filing Date: <u>20xx Aug 9</u>

#### **Universal License Agreement**

1.	Parties	and	Summary	of	Terms:
----	---------	-----	---------	----	--------

Parties: This agreement is between: Licensor: \_Henry Beresofsky

of <u>Chernegov</u>, Ukraine

Licensee: \_Chernobyl Reactor Works, Inc. \_\_\_\_

of \_\_\_\_\_ Russian Hill, CA

Summary: Type of License: Exclusive Nonexclusive Invention Title: <u>Perpetual Energy Machine</u>

Patent Application Ser. Nr.: 07/123,456

If Exclusive License, minimum number of units to be sold to compute Minimum Annual Royalty (MAR):

MARs start first quarter of $20xx$ .			
Option Granted: Premium \$ <u>5,000</u>	For term of:	18	months
Patent Royalty Rate <u>2.00</u> %	Know-How Licensed: Know	-How Royalty Rate	<u>3.00</u> %
Total Royalty Rate (Patent Royalty Rate plus	s Know-How Royalty, if applicable): _	<u>5.00 %.</u>	
Estimated 1st year's sales (units): <u>200</u>	x Estimated Unit Price \$	1,000.00	
x Total Royalty Rate <u>5.00</u> %	<pre>b = Licensing Fee \$ 10,000.00</pre>		

2. Effective Date: This agreement shall be effective as of the latter of the signature dates below written and shall be referred to as the Agreement of such date.

#### 3. Recitals:

- A. LICENSOR has developed an invention having the above title and warrants that LICENSOR has filed a patent application on such invention in the U.S. Patent and Trademark Office, which patent application is identified by the above title, Serial Number, and Filing Date. LICENSOR warrants that LICENSOR has full and exclusive right to grant this license on this invention and LICENSOR's patent application. If the "Know-How Licensed" box above is checked, LICENSOR has also developed know-how in connection with said invention and warrants that LICENSOR owns and has the right to license said know-how.
- **B.** LICENSEE desires, if the "Option Granted" box above is checked, to exclusively investigate LICENSOR's above invention for the term indicated. If said "Option Granted" box is not checked, or if said box is checked and LICENSEE investigates LICENSOR's invention for the term indicated and such investigation is favorable, LICENSEE desires to make, use, and sell the products embodying such invention and covered by the claims of LICENSOR's patent application and any patent(s) issuing thereon (hereinafter "Licensed Product").
- 4. If Option Granted: If the "Option Granted" box above is checked, then (A) the patent license grant of Part 5 below shall not take effect except as defined in this part, and (B) LICENSOR hereby grants LICENSEE, for the option premium stated above, an exclusive option to investigate LICENSOR's invention for the term indicated above, such term to commence from the date of this Agreement. LICENSOR will furnish LICENSEE with all information and know-how (if any) concerning LICENSOR's invention in LICENSOR's possession. LICENSEE will investigate LICENSOR's invention for operability, costing, marketing, etc. LICENSEE shall report the results of its investigation to LICENSOR at any time before the end of the option term. If LICENSEE's determination is favorable, it may thereupon exercise this option and the patent license grant of Part 5 below shall become effective. If LICENSEE's determination is unfavorable, then said option shall not be exercised and no patent license grant shall take effect, all rights hereunder shall revert to LICENSOR, LICENSEE shall promptly return to LICENSOR all results of its investigations for LICENSOR's benefit, and LICENSEE shall promptly return to LICENSOR all know-how (papers and things) received from LICENSOR or generated by LICENSEE in its investigations.

U.S., and it includes any derivative applications and patents (see Chapter 14). If the "know-how" box of Part 1 has been checked, then know-how is also licensed.

**Part 6: Know-How.** If know-how is licensed, then the licensor is obligated to communicate all of its know-how to the licensee within one month, plus provide up to 80 hours of consultation to the licensee, with travel and other expenses paid by licensee. The licensor disclaims any guarantee that the know-how is workable. The know-how royalty is to be paid for three years and thereafter for so long as the licensee enjoys a U.S. competitive market share of at least 15%. This means that the licensor can enjoy know-how royalty payments indefinitely, provided its know-how was valuable enough to give the licensee a market share of over 15% after three years have passed.

**Part 7: Royalties.** This concerns royalties and is the heart of the agreement.

**Subpart A:** If a Licensing Fee is paid; it's an advance against future royalties. If the estimated Licensing Fee has been computed inaccurately (Part 1) then an adjustment is made when royalties are paid. (Note: It is permissible to draft an agreement whereby the licensing fee is a one-time payment and not an advance against royalties.)

**Subpart B**: The running royalty is covered and is paid quarterly, within one month after the end of each quarter, together with a report of the sales made in the quarter.

**Subpart C:** The minimum annual royalty (MAR) is to be paid if an exclusive license has been granted. The MAR payment is computed using the royalty rate times the minimum number of units of Part 1. Minimum annual royalties start as also stated in Part 1. If the minimum number of units is not sold in any year, the licensee must pay the appropriate makeup difference to the licensor with its payment for the fourth quarter.

**Subpart D:** If the minimum is not paid by licensee, either due to lack of sufficient sales or licensee's choice, then the license grant will be converted to a nonexclusive one, and the licensor can immediately license others.

**Subpart E:** If the license is or becomes nonexclusive, then the licensor may not grant more favorable terms to any other licensee.

**Subpart F:** Patent royalties are not due after the patent expires, or if it is declared invalid, or if no patent is granted.

Subpart G: Late payments earn interest at 10%.

**Subpart H:** The "Net Factory Sales Price," on which royalties are based, is the factory selling price, less shipping, insurance, taxes, etc., if billed separately. If the units are imported, then the importer's gross selling price is the basis for royalties. The royalty paid on returns is deductible against future royalties. **Part 8: Records.** This requires the licensee to keep full records for at least two years after each payment, so that the licensor can verify the royalty payments.

**Part 9: Sublicensees.** Here the licensee's sublicensees are bound by all of the terms of the agreement and the licensee must notify the licensor if it grants sublicenses. A licensee will usually grant a sublicense when it has the licensed product made for it by a contracting company.

**Part 10: Patent Prosecution.** This simply states the parties' responsibilities for patent prosecution.

**Subpart A:** Requires the licensor to pay for prosecution of the U.S. patent application, together with the patent maintenance fees that are payable after the patent issues. If the licensor intends to abandon the patent application, it must notify the licensee at least two months in advance to give it the opportunity to take over.

**Subpart B**: The licensor may file for patent coverage abroad, but if it doesn't do so, then the licensee may do so. If licensor wants to license any foreign licensees, it has to give the licensee the opportunity of first refusal.

**Subpart C:** If the licensee takes over the U.S. patent prosecution, and is successful, then it can reduce its royalties by 25%, and can deduct its patent prosecution expenses. If the licensee elects to file abroad, then the royalty rate on foreign sales is 50% of the U.S. rate, less foreign prosecution expenses.

**Part 11: Patent Marking.** This requires the licensee to mark products sold with the legend "patent pending" while the patent application is pending and with the patent number (see Chapter 15) after the patent issues.

**Part 12: Infringements.** This states that if the patent is infringed, the licensor can sue to enforce its patent rights. If it doesn't choose to do so, the licensee may do so. If the licensee sues, it can keep 75% of this recovery, less costs of the suit.

**Part 13-A: No Validity Guarantee.** This clause states that licensor doesn't guarantee that its patent is valid or that it has any particular scope (breadth).

**Part 13-B: Liability.** This clause states, in effect, that if someone is injured by the patented product, the licensor is not liable.

**Part 14: Term.** This clause states that the term or maximum duration of the agreement shall be until the last patent of licensor expires, unless know-how is licensed, in which case Part 6 governs the term.

**Part 15: Termination.** This clause covers the situations when the parties may terminate the agreement before the term expires. Under Subparts A and B, the licensor may terminate the agreement if the licensee defaults in making royalty payments, or if it ever declares bankruptcy. Subpart C, the antishelving clause, is very important. This protects the licensor in case the licensee stops production for 1.5 years, or doesn't start production within 1.5 years from the date the license agreement is signed. In these cases, the licensor can terminate the agreement.

Clauses like this one (and others) are designed to put teeth into the agreement to deter the licensee from defaulting: it is not enough to make a fair agreement; all agreements should also be structured to ensure the other party's performance by giving an incentive for performance, or a penalty for nonperformance.

**Part 16: Notices.** This clause states how and where notices under the agreement are to be sent.

**Part 17: Mediation and Arbitration.** This clause provides that if the parties have any dispute, they shall submit the matter to mediation. If mediation can't resolve the dispute, the parties must submit the dispute to binding and final arbitration. In no case will the dispute go to a court for resolution, since litigation is extremely expensive and thus works to the detriment of the independent inventor.

**Part 18: Transfer of Rights.** This clause allows the licensor to assign (legally transfer) its rights to anyone without permission, but the licensee needs advance permission of licensor to assign the licensee's rights unless it makes an assignment to its successor in business.

**Part 19: Controlling Law.** This clause specifies that the laws of licensor's state shall govern interpretation of the agreement. Normally, state law on the interpretation of contracts doesn't vary much, but since a licensor is usually at an economic disadvantage, I've given it the benefit here. Also, it specifies that any lawsuit on the agreement shall be brought in licensor's county.

**Part 20: Good Faith.** This states that neither party shall take any action that hampers the rights of the other and that both parties shall engage in good faith and fair dealing. This clause is supposed to be read into any agreement, but I've expressly stated it in order to increase cooperation and reduce disputes.

**Part 21: Rectification of Mistakes.** This states that in case of any mistake in the agreement, it shall be rectified to conform to the parties' intentions. The clause is designed to save a misdrafted agreement that otherwise might be thrown out.

**Part 22: Supersession.** This makes it clear the agreement supersedes prior or concurrent oral, or prior written, understandings.

**Part 23: Counsel Consulted.** This one states that the parties have carefully read the agreement and have consulted, or have been given an opportunity to consult,

counsel and that each has received a signed original. This makes a challenge to the agreement more difficult.

Other terms that can be added to the Agreement, if necessary, are Definitions of Terms (use if any unusual terms are present in the Agreement), Other Obligations of Licensee (e.g., Licensor has the right to approve the quality of Licensee's product, Licensee will spend certain efforts to commercialize product, etc.), Improvements (if Licensee or Licensor make improvements, who owns these and is royalty adjusted?).

All that remains is to sign and date the agreement. Each party should get an original, ink-signed copy.

Again, I remind you that while the Universal License Agreement incorporates most of the customary terms and covers many common licensing situations, it probably won't be appropriate for your situation without some modification. Obviously, if your arrangement won't fit within the terms of this agreement, or if you don't like any of the "fixed" terms, such as the 80 hours of consultation (Clause 6), the 15% market share (Clause 6), compulsory arbitration (Clause 17), etc., you should propose changes, or hire an expert to help you.

# I. How Much Should You Get for Your Invention?

TIP

Many inventors seem to believe that patents are almost always licensed at a royalty rate of 5%. The 5% royalty generally means that you get 5% of the money received by the factory for its sales of the item embodying your invention. This is sometimes termed 5% of the "ex-factory" price. This assumption is simply not true. While 5% is often used as a starting point in many license negotiations, very few licenses are granted at this rate. I've seen them run from 0.1% to 15% of the factory price of licensed hardware items (as high as 30% of the retail price for software).

As you've guessed, many factors affect the royalty rate. Obviously, the more desirable your invention is to the licensee, the better royalty you'll get, subject to industry norms. Here's a list of some factors that militate in favor of increasing the royalty rate. Use as many of these as possible in your negotiations:

- 1. the product has a potential for large sales volume
- 2. the product can be offered at a low selling price
- 3. the product will not have much competition
- 4. the product will have a high profit margin
- 5. the product is ingenious and novel

#### **Lump Sum Payment**

If you're offered a single lump-sum payment for all your rights (this is rare), should you take it, and if so, how much should you get? To answer the first question, only you can decide if a relatively large bird in the hand is worth more than a potential (but by no means assured) stream of smaller, but aggregately heavier, birds in the bush over the years. To grapple with the second question, estimate the potential sales of your invention for the life of your patent application (one to three years), plus the term of the patent (approximately 18 years), then apply your royalty to this figure. Be willing to take half of this as a single payment lump sum for a fully paid-up license.

For example, suppose you expect your widget to be sold for the next 20 years (two years during patent pendency, and 18 years during life of patent), for an average factory price of 50 cents and an average yearly quantity of 150,000 units, and that a patent royalty of 5% is fair. Applying the formula, the substitute lump-sum payment for your royalty would be  $\frac{1}{2}$  x 20 years x 50¢ unit price x 150,000 units x 5% rate, or \$37,500. If you are offered much less than this, it may be unwise to sell.

Don't make Mary Jacobs's mistake. She invented the bra (out of two hankies and a ribbon) and was able to sell her patent for \$15,000 in 1914. Although this was a princely sum then, she practically gave it away since (as you know) her invention soon took hold and her patent eventually was worth \$15 *million*!

- 6. the product required a lot of development
- 7. the invention substantially pervades the product
- 8. the licensed territory is a large, significant, or important market
- 9. the inventor will furnish considerable services, materials, parts, and/or tooling
- 10. there is no competition between licensee and licensor
- 11. this industry respects patents
- 12. it would be difficult to avoid the patent—that is, the patent is strong
- negotiating the license agreement was difficult—for example, you expended considerable time or attorney fees
- 14. the licensee will save money on costs
- 15. the inventor has a strong reputation in the field
- 16. the product will have a long life
- 17. the start-up costs to produce the invention are low
- the inventor has a number of patents or patent applications

The disadvantage with the alternative lump-sum calculation is that it's very hard to estimate anything about what will happen in the next 20 years. Will sales go up or down? Will the product become obsolete or even more popular? Will competition affect its price, etc.? These are just some of the imponderables and unknowables, so, as stated, be extremely careful before selling your rights for a single lump-sum payment.

CAUTION

If you do have an opportunity to sell your invention, you should use the assignment form (Form 16-3), changing "For value received" at the beginning of the form to "In exchange for \$\_\_\_\_\_\_." For obvious reasons, make sure you actually receive the money by certified check or money order before you sign. Do not, under any circumstances, assign your patent in return for a series of payments. If your assignee defaults in the payments, you'll be left without your patent or your money, but with a big legal headache—getting your patent back. If someone wants to buy your patent for a series of payments, see a lawyer or legal forms book and make a suitable license with an agreement to assign only after all payments have been made.

- 19. consumers will pay a premium price for the product
- 20. the product can be sold at lower cost than its competition, and
- 21. a higher up-front payment will reduce the rate and vice versa.

Of course, your bargaining skill will transcend all of these considerations. As business negotiating seminar leader C.L. Karrass says: "In business, you don't get what you deserve—you get what you negotiate." An excellent guide to negotiating is "Take It or Leave It—The Only Guide to Negotiating You'll Ever Need," *Inc. Magazine*, August 2003.

Also, the custom of the industry will dominate—for example, toys usually get an exclusive royalty rate of 2.5% to 4%, medical products 6% to 7%, and software inventions up to 10% and sometimes more. An exclusive license will entitle you to about 50% more than a nonexclusive license.

In some industries the royalty rate may be a fixed (or per-unit) amount. For example, a patent owner may grant a license to a television manufacturer for a payment of 50¢ for each patented and manufactured LCD screen, 25¢ for each patented chrominance demodulation circuit used, etc.

If your licensee doesn't want to pay the rate you ask, a good technique is to accept the lower rate they're willing to pay. However, add a proviso stating that the rate will be increased to the rate you want if "x" number of units are sold.

Instead of a negotiated percentage, some experts advocate getting a royalty equivalent to "one-third of the manufacturer's profit." This means that the company will take its selling price for your invention, say \$10, subtract its cost of manufacture, including overhead, say \$7, and give you one-third of the difference—that is,  $\$1 = \frac{1}{3}$  of its \$3 profit. This type of royalty is often enticing to a manufacturer since the company only contemplates parting with a portion of its profit, not paying a fixed sum per item, whether the particular product turns out to be profitable or not. If your licensee is willing to accept this type of royalty, you can substitute this language in the Universal Agreement. But, if you do so, be sure you include an auditing right (such as Clause 8) to ensure that you can verify its cost of manufacture.

#### J. Summary

All actual inventors must be named in the patent application, provided each contributed something to at least one claim. Financiers, advisors, model makers, or others that did not contribute any inventive concepts should not be named as inventors. If the claims of a patent application are changed, inventorship should be reviewed and changed if necessary. Use Form 16-1 in Appendix 7 to preserve each inventor's contribution.

Under patent law statute, any joint owner of a patent can practice the invention without paying any other inventor. To guarantee that all inventors receive compensation if the invention is commercialized, use the Joint Owners' Agreement—Form 16-2.

An employed inventor's rights are usually governed by an Employment Agreement, which mainly requires the employee to assign to the employer all inventions that are made in the course of the employer's business, use the employer's, time, facilities, or materials, or are within the scope of the employee's duties. Employees who are hired to invent have a common law obligation to assign inventions made in the scope of their duties. Other inventions are the property of the employee, but the employment agreement may require the employee to notify the employer about them.

A patent application and a patent are intangible personal property and part or full ownership must be transferred by an assignment, which should be recorded in the PTO to prevent a subsequent, fraudulent assignment.

To collect royalties for use of an invention, an inventor (licensor) should make a licensing agreement with the manufacturer (licensee). The main considerations are the amount of any up-front payment, whether the license is exclusive or nonexclusive, and the royalty rate. It's advantageous to license know-how as well as patent rights. The Universal License Agreement (Form 16-5) covers most situations, but the terms must be negotiated. Factors affecting the royalty rate are the strength of the patent, the amount of design work already done, the anticipated sales volume, the profit margin, the field of the invention, etc. Never assign a patent or application for a series of payments; always get full payment at the time of assignment.

#### K. Desiderata for PTO

As this edition goes to press several patent bills are pending that would make various minor changes in the patent system. However I and many other persons concerned with helping independent inventors would like Congress to make major changes in the patent laws to make the patent system accessible to independent inventors and small businesses.

The change I would most like to see is a way to make it worthwhile for a contingent-fee litigator to take a case for those patentees who have an infringement where the damages aren't great enough to sue for, or the infringer isn't flush enough. As it is now, such patentees have in effect a worthless patent and thus it rarely makes sense to file for a patent unless the invention will be big enough for a contingent-fee litigator to take an infringement case. If we could have the PTO or some other agency adjudicate infringements in a cheap manner that doesn't require a skilled litigator or a patentee with the persistence and legal ability of Dr. Robert Kearns (see the movie Flash of Genius), this would immensely increase the value and incentive of patents. As it is now it doesn't make sense to file a patent application unless the invention is (a) so valuable that there are millions of dollars in damages, (b) very innovative so that the patent is strong enough to survive litigation, and (3) the infringer has very deep pockets so that they can afford to pay damages.

Another area where I favor major changes is to legislatively reverse many recent CAFC decisions that have invalidated patents for minor reasons, thereby providing many traps for those who may not have written the application in accordance with all of their picayune rules. Most of the CAFC judges have no experience in the real world of patents and have never written a patent application. I favor legislation to overrule these irksome decisions by specifying that patent claims shall be construed to do substantial justice and not be invalidated for minor errors and also require CAFC judges to have realworld patent experience and be registered before the PTO.

Lastly, we could use legislation to simplify and loosen the requirements of patent applications and amendments to make things easier and cheaper for independent inventors. Almost everyone trips over the new rules for presenting claims in amendments, so much so that each Group in the PTO now has a special person, called a Legal Instruments Examiner, just to check amendments to make sure they're canonical (in the proper format). If not, they will make you resubmit the amendment or part of it. Recently I filed a PCT application which I thought was fine. However I received a letter objecting to my submission as informal but not telling me how to fix it. I had to call to find out what was wrong. It turns out that the paper had an /S/ signature ("/John Smith/") but it didn't have the signer's name ("John Smith") typed again underneath the /S/ signature! I had to resubmit the paper with the signer's name typed twice: once sandwiched between slashes and then without the slashes!

#### APPENDIX

# Abbreviations Used in Patent It Yourself

Throughout *Patent It Yourself* (PIY) I've used many abbreviations to save space and to spare you the tedium of repeatedly reading long phrases like "Manual of Patent Examining Procedure." I've tried to define each abbreviation the first time I've used it and again if I've used it at a location remote from the first usage. However, in case I've failed to define any abbreviation adequately, here's a list of (hopefully) all the abbreviations I've used in PIY:

A&ARTP	Attorneys and Agents Registered to Practice
AF	After Final
AIPO	African Intellectual Property Organization
BA	Basic Application
BAPI	Board of Appeals & Patent Interferences
BBS	Bulletin Board System
BNA	Bureau of National Affairs
BRS	Bibliographic Research Services
CAD	Computer-Aided Drafting
CAFC	Court of Appeals for the Federal Circuit
CASSIS	Classification And Search Support Information System
CCPF	Credit Card Payment Form
CFIM	Contingent-Fee Invention Marketer
CFR	Code of Federal Regulations
CIP	Continuation-in-Part
СМ	Common Misconception; Certificate of Mailing
CRTP	Constructive Reduction to Practice

D	Design Patent
DOE	Department of Energy; Doctrine of Equivalents
DJ	Declaratory Judgment
DP	Double Patenting
DPED	Domestic Priority Establishing Document
EA	Employment Agreement
EAST	Examiner Assisted Search Tool
EEC	European Economic Community
EFS	Electronic Filing System
EM	Express Mail
EPC	European Treaty Convention
EPO	European Patent Office
FBIE	Fee-Based Inventor Exploiter
FDA	Food and Drug Administration
FWC	File-Wrapper-Continuing
GATT	General Agreement on Tariffs and Trade
GPO	Government Printing Office
IC	Inventors' Commandment
IDS	Information Disclosure Statement
ΙΤΟ	International Trade Commission
JOA	Joint Owners' Agreement
JPTOS	Journal of the Patent and Trademark Office Society
KISS	Keep It Simple, Stupid

MAR	Minimum Annual Royalty	PTMS	Petition To Make Special
MDC	Multiple Dependent Claim	PTMSUAEP	Petition to Make Special Under the Accelerated
MF	Maintenance Fee		Examination Program
MPEP	Manual of Patent Examining Procedure	РТО	Patent and Trademark Office (U.S.)
N/A	Notice of Allowance	PubPA	Published Patent Application
N&UR	New and Unexpected Results	RCE	Request for Continued Examination
NCC	Non-Convention Country	RPA	Regular Patent Application
NIH	Not Invented Here	RTP	Reduced to Practice
NM	New Matter	S	Solution
N(N)C	Normally (Non-) Conductive	SBA	Small Business Administration
NPR	Nonpublication Request	SD	Supporting Declaration
OA	Office Action	SE	Small Entity
OG	Official Gazette	SED	Small-Entity Declaration
OIPE	Office of Initial Patent Examination	SIR	Statutory Invention Registration
Р	Problem	SPO	Shadow Patent Office
PA	Prior Art	SSM	Statutory Subject Matter
PAD	Patent Application Declaration	TD	Terminal Disclaimer
РСТ	Patent Cooperation Treaty	тм	Trademark
PDF	Portable Document Format	TN	Trade Name
PDL	Patent Depository Library	TS	Trade Secret
PGL	Paranoia, Greed, Laziness	UC	Unfair Competition
PHOSITA		UCC	Uniform Commercial Code
PPA	Provisional Patent Application	USC	United States Code
Pre-Ex	Preliminary to Examination	VA	Vanadium Alloy
	Patent and Trademark Depository Libraries		•

PTDL Patent and Trademark Depository Libraries

# 2

# Resources: Government Publications, Patent Websites, and Books of Use and Interest

Α.	Government Publications	454
B.	Patent Websites	454
	1. Inventor Resources	454
	2. Patent Law and Intellectual Property Law Websites	455
	3. Patent Searching Online	455
C.	Books of Use and Interest	456
	1. Patent Books, Magazines, and a Museum Relating to Patents, Inventions,	
	and Trademarks	456

It has been said that knowing where to look is half the battle of knowing the law. With this in mind, this section is provided to help you avoid having to hire a patent lawyer in case you encounter any situations or problems which this book does not cover. I've also provided a number of resources and publications I feel will be of interest to inventors and other creative people.

# A. Government Publications

In addition to being available in paper-bound publications, most of the publications below are now available on the Internet at the PTO website (www.uspto.gov) and on CD-ROMs, which are updated quarterly and which may be read on the computer in any Patent and Trademark Depository Library. (See the list of libraries in Chapter 6.) Because of this and because of the widespread availability of Internet access at home and libraries, I am omitting further references to paper-bound government publications.

- Attorneys and Agents Registered to Practice Before the U.S. Patent and Trademark Office. Annual. GPO. Contains alphabetical and geographical listings of all attorneys and agents. https://oedci.uspto.gov/OEDCI
- *Index to Classification.* Loose-leaf. Contains all subclasses and cross-references arranged alphabetically. www.uspto. gov/web/patents/classification/uspcindex/indextouspc. htm
- *Manual of Classification.* GPO. Loose-leaf. Contains 300 search classes for patents arranged numerically, together with subclasses in each class. www.uspto.gov/web/ patents/classification
- Manual of Patent Examining Procedure (MPEP). Revisions issued several times per year. GPO. Called "the patent examiner's bible," the MPEP provides answers to most questions about patent prosecution. www.uspto.gov/web/ offices/pac/mpep/mpep.htm
- **Patent Laws** (Title 35 of U.S. Code). The federal statutes governing patents. Available at the PTO's website under MPEP
- *Rules of Practice in Patent Cases* (Title 37, Code of Federal Regulations). GPO. The PTO's Rules of Practice. Available at the PTO's website under MPEP.

## **B.** Patent Websites

Below are three groups of patent links. The first group provides sources of information for inventors, the second group includes resources on patent law and intellectual property law, and the third provides patent searching databases. As with all Internet links, we cannot guarantee the continued accuracy of any of these sites.

#### 1. Inventor Resources

- **DaVinci Design Resource** (www.uspatentinfo.com). Provides information and resources that may be helpful to the inventor in building a prototype of an invention and provides basic information about patents, copyrights, trademarks, and trade secrets.
- Intellectual Property Owners (IPO) (www.ipo.org). An association that serves owners of patents, trademarks, copyrights, and trade secrets. It is the sponsor of the National Inventor of the Year Award. Write to them at Intellectual Property Owners, 1255 23rd Street NW, Suite 850, Washington, DC 20037. Phone: 202-466-2396; Fax: 202-466-2893; or email: info@ipo.org.
- **Invention Convention** (www.inventionconvention.com). The National Congress of Inventor Organizations (NCIO) and its executive director, Stephen Paul Gnass, maintain this invention website that includes links, trade show information, and advice for inventors. National Congress of Inventor Organizations, 727 North 600 West, Logan, UT, 84321. Phone: 801-753-0888.
- **InventNet Forum** (www.inventnet.com). Provides an online forum and mailing list if you wish to contact other inventors.
- Inventor's Digest Online (www.inventorsdigest.com). Publishes online information and a print publication for independent inventors (\$36 per year). Includes articles on new inventions, licensing, and marketing, and advertisements from inventor help companies.
- **Minnesota Inventors Congress** (www.invent1.org). One of the oldest and most respected inventor organizations.
- National Technology Transfer Center (NTTC) (www.nttc. edu) at Wheeling Jesuit University. Helps entrepreneurs and companies looking to access federally funded research and development activity at U.S. universities: 316 Washington Avenue, Wheeling, WV 26003, Phone: 800-678-6882, Fax: 304-243-4388, email: technology@ nttc.edu.
- **Nolo** (www.nolo.com). Patent, copyright, trade secret, and trademark resources and products and updates of David Pressman's *Patent It Yourself*.
- **Patent Law Links** (www.patentlawlinks.com). Provides links to everything "patent" on the Internet.
- PTO Independent Inventor Resources (www.uspto.gov/ web/offices/com/iip/indextxt.htm). In 1999, the PTO

established a new office aimed at providing services and support to independent inventors. The PTO expects to eventually offer seminars and expanded educational opportunities for inventors. For more information, call: 800-PTO-9199 (800-786-9199) or 703-308-HELP.

**Ronald J. Riley's Inventor Resources** (www.inventored.org). Comprehensive links and advice for inventors.

United Inventors Association (UIA) (www.uiausa.org). A national inventors' organization. For more information, write to P.O. Box 23447, Rochester, NY 14692-3347, Phone: 716-359-9310; Fax: 716-359-1132, email: UIAUSA@ aol.com.

#### 2. Patent Law and Intellectual Property Law Websites

- **Copyright Office** (www.loc.gov/copyright). The Copyright Office has numerous circulars, kits, and other publications that can help you, including one on searching copyright records. These publications and application forms can be obtained by writing to the Copyright Office at Publication Section, LM-455, Copyright Office, Library of Congress, Washington, DC 20559. Most Copyright Office publications can be downloaded directly from the Copyright Office website. Frequently requested Copyright Office circulars and announcements are also available via the Copyright Office's fax-on-demand telephone line at 202-707-9100.
- **European Patent Office (EPO)** (www.european-patent-office. org/online). Agency that implements the European Patent Convention—a simplified method of acquiring a patent among member nations—by granting "regional" European patents that are automatically valid in each European Patent Convention member country.
- **Fedlaw** (http://fedlaw.gsa.gov). Source of federal law links with a thorough collection of intellectual property statutes, case law, and readings.
- **Government Printing Office** (www.access.gpo.gov/#info). Searchable source for U.S. Code of Federal Regulations, Congressional Record, and other Government Printing Office products and information.
- **Intellectual Property Mall** (www.ipmall.fplc.edu). IP links and information.
- Internet Patent News Service (www.bustpatents.com). Source for patent news, information about searching, and patent documents, news about patents, and information about bad patents, software, and business methods.
- **Legal Information Institute** (http://lii.law.cornell.edu). Intellectual property links and downloadable copies of statutes and cases.

Patent & Trademark Office (PTO) (www.uspto.gov). Offers a number of informational pamphlets, including an introduction to patents ("General Information About Patents") and an alphabetical and geographical listing of patent attorneys and agents registered to practice before the PTO ("Directory of Registered Patent Attorneys and Agents Arranged by States and Countries"). The PTO also has an online searchable database of patent abstracts (short summaries of patents). For purposes of patent searching, this database is an excellent and inexpensive first step in the searching procedure. Most patent forms can be downloaded from the PTO website, as can many important publications including the Manual of Patent Examining Procedures and Examination Guidelines for Computer-Related Inventions. For a catalog listing all the products and services available from the PTO online and off, call 800-PTO-9199 and ask for the "U.S. Patent and Trademark Office Products and Services Catalog."

- **PCT Applicant's Guide** (www.wipo.int). PCT information and software for facilitating completion of the PCT forms is available through the PCT's website.
- **Trademarks** (www.uspto.gov). Trademarks are examined and registered by a division of the PTO. An introductory pamphlet about trademarks ("General Information About Trademarks") and information about the operations of the Patent and Trademark Office are available from the Superintendent of Documents, Government Printing Office, Washington, DC 20402, or from the PTO's website at www.uspto.gov. This site includes the relevant applications and trademark office forms.

#### 3. Patent Searching Online

Here are several organizations that offer computer searching of patent records and a description of their services. Several of the "for fee" databases also provide foreign patent information.

- U.S. Patent & Trademark Office (www.uspto.gov/patft/ index.html). Free online full-text searchable database of patents and drawings that covers the period from January 1976 to the most recent weekly issue date (usually each Tuesday). In order to view the drawings, your computer must be able to view TIFF files. The PTO's site is linked to a source that provides a free downloadable TIFF reader program. For faster searching there is also a Bibliographic Database that contains only the text of each patent without drawings.
- **Google Patents** (www.google.com/patents) is an excellent free resource that includes U.S. patents back to the beginning. I strongly recommend this site.

- **Patents.com** (www.patents.com) is another good free search site that goes back to 1976 and includes the maintenancefee status (expired or in-force) and claims, abstract, or description on the front page.
- **Delphion** (www.delphion.com). Fee-based online searchable database with full text searching capability for patents issued from 1974 to the present.
- **European Patent Office** (www.espacenet.com). Enables searching of text, titles, and abstracts back to the 1920s.
- **LexPat** (www.lexis-nexis.com). Commercial database of U.S. patents searchable from 1971 to the present. In addition, the LEXPAT library offers extensive prior-art searching capability of technical journals and magazines.
- **MicroPatent** (www.micropatent.com). Commercial database of U.S. patents searchable from 1836 to the present. Users must first set up an account. Also offers delivery of patent copies dating back to 1790 by U.S. mail, fax, and email.

**Pat2PDF** (www.pat2pdf.com). Free PDF copies of patents.

**QPAT** (www.qpat.com). A database, which includes U.S. patents searchable from 1974 to the present and full-text European A (1987–present) and B (1991–present) patents.

#### **Nolo Books on Intellectual Property**

Nolo, the publisher of this book, also publishes a number of other titles on intellectual property, including:

- Patent Savvy for Managers, by Kirk Teska
- How to Make Patent Drawings: A Patent It Yourself
   Companion, by Jack Lo and David Pressman
- What Every Inventor Needs to Know About Business & Taxes, by Stephen Fishman
- *Nolo's Patents for Beginners*, by David Pressman and Richard Stim
- Patent Pending in 24 Hours, by Richard Stim and David Pressman
- Patent, Copyright & Trademark: An Intellectual Property Desk Reference, by Richard Stim
- Profit From Your Idea: How to Make Smart Licensing Deals, by Richard Stim
- Legal Guide to Web & Software Development, by Stephen Fishman
- The Copyright Handbook: What Every Writer Needs to Know, by Stephen Fishman.
- The Inventor's Notebook: A Patent It Yourself Companion, by Fred Grissom and David Pressman
- The Public Domain: How to Find & Use Copyright-Free Writings, Music, Art & More, by Stephen Fishman
- Trademark: Legal Care for Your Business & Product Name, by Stephen Elias.

#### Nolo's Legal Encyclopedia

Nolo's website (www.nolo.com) features an extensive Legal Encyclopedia that includes a section on intellectual property. You'll find answers to frequently asked questions about patents, copyrights, trademarks, and other related topics; as well as sample chapters of Nolo books and a wide range of articles. Simply click on "Legal Encyclopedia" and then on "Patents, Copyright & Trademark."

# C. Books of Use and Interest

Below are lists of books and magazines that may be of special interest to inventors, including general interest books, business books, and books relating to self-improvement. Many of these books may out of print or available only in libraries. You can often acquire out-of-print books from online booksellers, such as Amazon.com, Powells.com, and Bookfinder.com.

I provide comment where the title of the book or source isn't self-explanatory. Most books that can't be found in a general or business library may be found in a law library. (Most county courthouses and law schools have law libraries.) Prices aren't indicated since they change frequently. This list isn't exclusive by any means. If you browse in your bookstore or a patent depository or law library, you'll find many other valuable books.

#### 1. Patent Books, Magazines, and a Museum Relating to Patents, Inventions, and Trademarks

- A Patent on Murder, by Kaplan, Charles M., Esq. (Booklocker. com 2006). A mystery thriller involving a patent attorney and a client who invents a ray gun for combating Arab terrorists. This page-turner is not only a must read for anyone involved with patents and inventions, but also provides an irresistible introduction to patent lore for the newbie.
- A Patent on Greed, by Kaplan, Charles M., Esq. (Booklocker. com 2008). A sequel to my colleague Mr. Kaplan's above book. Orin Aldrich invents a device that enables a car to get 250 mpg. Arab terrorists try to suppress it and murder him and try to kill his attorney. The president backs a free-lance assassin known as The Ghost to attack the leaders of the jihad. Another page-turner full of patent lore.

- American Heritage of Invention and Technology, P.O. Box 5338, Harlan, IA 51593-2838. A beautiful, artistic, and interesting magazine. www.americanheritage.com/ inventionandtechnology.
- *The Catalyst,* by Harness, Charles R., Esq. Pocket Books, New York. Science fiction story involving a patent attorney, an invention, and an interference.
- **Complete Guide to Making Money With Your Ideas and Inventions**, by Paige, R.E. Barnes & Noble, New York, NY. Excellent guide to invention marketing.
- **Thompson CompuMark Directory of U.S. Trademarks.** Thomson & Thomson, Quincy, MA. Available in search libraries. Trademark search service. http://compumark. thomson.com.
- *Edison, The Man Who Made the Future,* by Clark, R.W. Putnam, New York.
- **The Existential Pleasures of Engineering,** by Florman, S.C. St. Martins, 1976. A brilliant, eloquent panegyric of technology; a crushing blow to Reich, Mumford, Rozak, et al.
- *Eureka! The Invention and Innovation Newsletter,* 156 Columbia Street West, Waterloo, Ontario N2L 3L3. A quarterly inventor publication primarily for Canadian inventors.
- *The Firefly Visual Dictionary,* by Corbeil and Archambault, Firefly Books 2002.
- *How to Become an Inventor,* by Daniels, J.R. (ebook, www. booklocker.com).
- *Idea Marketplace,* P.O. Box 131758, Staten Island, NY 10313, Phone: 800-IDEA-MRK (\$14.95/year/6 issues). A semimonthly magazine covering issues of interest to inventors.
- Inventing: How the Masters Did It. Moore Pub., Durham, NC.
- The Inventor's Bible: How to Market and License Your Brilliant Ideas, by Docie, R.L., Sr., Ten Speed Press, Berkeley, CA.
- **Inventure Place**, 221 South Broadway, Akron, OH 44308, Phone: 216-762-4463. A museum of inventors and inventions.
- Landis on Mechanics of Patent Claim Drafting, by Faber, R.C. (PLI 2006).
- *Licensing Royalty Rates,* by Battersby, G.J. and Grimes, C.W. (Aspen 2005).
- *License Agreements–Forms & Checklists,* by G.J. Battersby and C.W. Grimes (Aspen 2005).
- *Man of High Fidelity: Edwin Howard Armstrong,* by Lessing, L. Lippincott, Philadelphia, PA. Biography of the inventor of frequency modulation; he committed suicide because of the delays and difficulties of patent litigation against

the large radio companies, but his widow eventually collected millions in settlements.

- *Marketing Your Invention,* by Mosley, Thomas E., Jr. Upstart Publishing, Chicago, IL. Another excellent guide to invention marketing.
- Millions From the Mind, by Tripp, A.R. Teletyano Press 2003.
- The National Inventors Hall of Fame. *Biographies of Inductees.* NIHF Foundation, Room 1D01, Crystal Plaza 3, 2001 Jefferson Davis Highway, Arlington, VA 22202. Free.
- **One Day at Kitty Hawk,** by Walsh, J.E. Crowell, New York, NY. The story of the development and sale of rights to the airplane.
- **Patently Female—Stories of Women Inventors,** by Vare, E.A., and Ptacek, G. Wiley. A great history of female inventors.
- Patent Infringement Remedies, by Sung, L.M. (BNA 2005).
  The Black Inventor Online Museum. Stories of African-American inventors, including boxer Jack Johnson and peanut genius George Washington Carver. www. blackinventor.com.
- Will It Sell? How to Determine If Your Invention Is Profitably Marketable (Before Wasting Money on a Patent), by White, James E. (www.willitsell.com).

#### 2. Publications Relating to Business

- **Apollo Handbook of Practical Public Relations,** by Adams, A.B. Apollo Editions, New York, NY. How to get publicity.
- **Applied Sciences and Technology Index.** H.W. Wilson Co., Bronx, NY 10452. Lists engineering, scientific, and industrial periodical articles by subject.
- Bacon's Publicity Checker—Magazines; Bacon's Publicity Checker—Newspapers. Annual. Bacon Pub. Co., Chicago, IL. Classifies all sources of publicity.
- Business Plans That Win \$\$\$: Lessons From the MIT Enterprises Forum, by Rich, S.R., and Gumpert, D. Harper & Row.
- California Manufacturers Register. Annual. 1115 South Boyle Avenue, Los Angeles, CA 90023.
- *Conover Mast Purchasing Directory.* Conover Mast, Denver, CO 80206. Annual. Three volumes. Manufacturers listed alphabetically and by products. Also lists trademarks.
- **Dun & Bradstreet Reference Book.** Six issues per year. Lists three million businesses in the United States and Canada. D&B also publishes specialized reference books and

directories, such as *Apparel Trades Book* and *Metalworking Marketing Directory*.

- The Entrepreneur's Manual. Brown, D. Ballantine.
- *Gale Directory of Publications and Broadcast Media.* Annual. Ayer Press, Philadelphia, PA 19106. Lists United States newspapers and magazines geographically.
- Getting to Yes; Negotiating Agreements Without Giving In, by Fisher, R., and Ury, W. Penguin.
- *Guide to American Directories.* B. Klein Pubs., New York, NY. Lists directories by industry, profession, and function.
- *How to License Your Million Dollar Idea,* by Reese, H., Wiley 2002.
- *How to Market a Product for Under \$500!* by Dobkin, J. Danielle Adams Pub., Box 100, Merion Station, PA 19066.
- How to Write a Business Plan, by McKeever, M., Nolo.
- *Innovation and Entrepreneurship,* by Drucker, P. Harper & Row. How any organization can become entrepreneurial.
- International Yellow Pages. R.H. Donnelley Corp., New York, NY 10017. Similar to local yellow pages, but provides foreign business listings.
- *Licensing Royalty Rates,* by Battersby, G.J., and Grimes, C.W. (Aspen 2004). Details royalty rates for 1,500 products and services and ten major categories.
- *MacRae's Blue Book.* MacRae's Blue Book Co., Hinsdale, IL 60521. Sources of industrial equipment, products, and materials. Also lists trademarks.
- *Marketing Without Advertising,* by Phillips, M., and Rasberry, S. Nolo.
- *Form a Partnership: The Complete Legal Guide,* by Clifford, D., and Warner, R. Nolo.
- *Pratt's Guide to Venture Capital Sources.* Venture Economics, Inc.
- **R & D Partnerships,** by Petillon, L.R., and Hull, R.J. Clark Boardman.
- Thomas Register of American Manufacturers. Thomas Pub. Co., New York, NY 10001. Eleven volumes. Similar to *Conover Mast Directory* above.
- *Ulrich's International Periodicals Directory.* R.R. Bowker Co., New York, NY 10036. Lists periodicals by subject.
- *Up Your Own Organization,* by Dible, D.M. Entrepreneur Press, c/o Hawthorn Books, New York, NY. How to start and finance a business.
- **Young Inventors, A Kit for Competition Organizers,** by Huta, Y. Inventors of the Future Project, P.O. Box 19405, Washington, DC 20030.

## D. Books Relating to Self-Improvement

I believe that the real key to success and happiness, in inventing as well as life, lies principally within each individual's own mind. A positive, optimistic attitude, hard work and perseverance, the willingness to take full responsibility for one's own destiny, and living and thinking mainly in the present time—rather than luck, inherited abilities, and circumstances—are principally responsible for success and happiness. I have therefore provided a list of books whose main purpose is to prime you with the attitude to secure such success and happiness so that you'll be able to use *Patent It Yourself* as effectively as possible.

- *Explorations in Awareness,* by Bois, S. Harper & Row. Break through mental blocks and preconceptions.
- Higher Creativity—Liberating the Unconscious for Breakthrough Insights, by Harman, W., and Rheingold, H. J.P. Tarcher.
- *Language in Thought and Action,* by Hayakawa, S.I., and A.R. Harcourt Brace Jovanovich.
- *Levels of Knowing & Existence,* by Weinberg, H. Harper & Row. A new approach that answers many questions.
- A New Guide to Rational Living, by Ellis, A., and Harper, R.A. Wilshire Book Co., Los Angeles, CA.
- The Pleasure Trap, Mastering the Hidden Force that Undermines Health & Happiness, by Lisle, D.J., Ph.D., and Goldhamer, A., D.C. Healthy Living Publications, Sumnertown, TN 2003. How to recognize and overcome the distracting and often destructive pursuit of pleasure and focus on happiness instead.
- *People in Quandries,* by Johnson, W. Harper & Row. Classic book on emotional problem solving.
- *The Psychology of Self-Esteem,* by Branden, N. Nash, Los Angeles, CA.
- *Three Minute Therapy: Change Your Thinking, Change Your Life,* by Edelstein, M.R., Ph.D. and Steele, D.R. Glenbridge Publishing, Denver, CO 1997. Rapidly applied techniques for overcoming problems and focusing on your goals.
- **303** of the World's Worst Predictions, by Coffey, W. Tribeca Communications, Inc.
- Your Erroneous Zones, by Dyer, W.W. Funk and Wagnalls, New York, NY.

# Glossaries

A. Glossary of Useful Technical Terms	460
B. Glossary of Legal Terms	466

Section A contains a glossary of words used to describe parts and functions of inventions. Section B contains a glossary of legal terms and their definitions as used in patent law.

# A. Glossary of Useful Technical Terms

This Glossary<sup>1</sup> provides a list of useful words to describe the hardware, parts, and functions of your invention in the specification and claims. The most esoteric of these words are briefly defined. While some definitions are similar, this is due to space limitations; all words have nuances in meanings.

If you're looking for a word to describe a certain part, look through the list for a likely prospect and then check a dictionary for its precise meaning. If you can't find the right word here, look in your search patents, in *What's What* or another visual dictionary, or in a thesaurus. If you can't find an appropriate word, you'll probably be able to get away with "member" or "means-plus-a-function" language. Also, for new fields, you may invent words, preferably using Latin or Greek roots, as Farnsworth did with "television," or by extending the meaning of words from analogous devices (e.g., "base" for a part of a transistor). Very technical or specialized fields have their own vocabulary (e.g., "catamenial" in medicine, "syzygy" in astronomy); look in appropriate tutorial texts for these. The words are grouped loosely by the following functions:

- 1. Structure
- 2. Mounting and Fastening
- 3. Springs
- 4. Numbers
- 5. Placement (Relation)
- 6. Voids
- 7. Shape
- 8. Materials and Properties
- 9. Optics
- 10. Fluid
- 11. Electronics
- 12. Movement
- 13. Rotation/Machine
- 14. Biology.

<sup>&</sup>lt;sup>1</sup> Expanded and used with kind permission and thanks from a list originally prepared by Louis B. Applebaum, Esq., of Newport, Rhode Island.

#### 1. Structure

annulus (ring) apron apse (dome) arbor (shaft) arm bail (arch wire) band barrel bascale (seesaw) base batten (support strip) beam -cantilever -simple belt bib billet (ingot or bar) blade blower board bob (hanging weight) bodkin (stiletto) body bollard (thick post) boom boss (projection) bougie (body-insertion member) boule (pear-shaped) branch breech (back part) bunker caisson canard (front wing) carriage case channel charger (shallow dish) chase chord cincture (encircling band) clew (sail part) column configuration container

conveyor cornice (horiz. top of structure) cover crenation (rounded edge) cupola (projection) cylinder dasher (plunger, churn) derrick detent device dibble (pointed tool) die disparate (dissimilar) diversion doctor blade (scraper) dog (holder) drum echelon (staggered line) element enclosure fence (stop on tool) felly (rim of spoked wheel) fillet (narrow strip) fin finger finial (ornament) flabellate (fan-shaped) flange fluke (triangular part) flute (groove on shaft) frame fret frit (vitreous substance) frustrum (cut-off area) furcate (branch) futtock (curved ship timber) gabion (support cylinder) gaff (hook, spar) gauge generatrix (path traced) gnomon (sundial upright) graticulate (squares) grommet groove gusset (triangular insert) handle

head header (base, support conduit) homologous horn housing hub jacket iaw jib (crane arm) knocker (clapper) lagging (support) ledger (horizonal support) leg lip list (margin strip) lobe magazine mandrel (tapered axle) manifold marge (edge) marginate (w/margin) medium member mullion (dividing strip) nacelle (pod) napiform (turnip-shaped) neck obcordate (heart shaped) object outcrop panel parietal (wall) particle partition piece piston placket (slit in garment) platform plug plunger pontoon portion post pounce (fine powder) projection purlin (horiz. rafter support)

putlog (horiz. support above ledger) race raceway rank (row, series, range) reticulum (netlike) rib riddle (sieve) riffles (obstructions) ring rod sash (frame) score (notch, scratch) screed (guide strip) scroll sear (catch) shell shoe shoulder skeleton sleeve sluice (channel) snare snorkel spar (pole, support) spline (projection on shaft) spoke sponsor (projection) sprag (spoke stop) spur stanchion station stay stem stent (stretcher) step stepped stile (dividing strip) stop strake (ship plank) strip strut stylet tang (shank, tool) tare (net weight) tendril (long, slender curl) tine tip

tittle (a tiny bit) tongue trace (pivoted rod) tracery (scrolling) track trave (crossbar) truss tuft turret tuyere (air pipe) upright vang (guy) volar (palm, sole) wall ward (ridge or notch) warp woof (weft) ziggurat (pyramid with terraces)

#### 2. Mounting and Fastening

attach belay billet (tip of belt) bolt bonnet braze busing cable camber caster clamp cleat (reinforcer) clevis (U-shaped pin) colligate (bound together) connection corbel (cornice support) couple coupling cribbing (support) demountably dentil (block under cornice) docking dowel engage fay (join tightly)

ferrule (barrel) ferruminate (attach, solder) fix funicular (ropelike) gib (holding member) gland (sliding holder) gunnel/gunwale (vessel's upper edge) guy wire harp (lamp shade support) hold holder hook imbricate (regular overlap) joint -universal keeper key latch lock lug matrix mount nail nut pin plinth (base) pricket (holding spike) pylon (support) restraint ribband (holds ribs) rivet scarf (notched joint) screw seam seat secure set sheathed sliding snare/loop solder spike

spline (projection or groove

on a shaft)

springably

support

toe-in

thill (horse joinder stake) thrust trammel (restraint) weld

3. Springs

air bias -element coil compressed elastic expanded helical -compression -tension leaf press relaxed resilient torsional urge

4. Numbers

argument caboodle (collection, bunch) compound congeries (collection, aggregation) difference dividend divisor equation formula index lemma minuend modulo multiplicand multiplicity multiplier plurality power product quotient remainder sheaf

subtrahend variable

# 5. Placement (Relation)

adjacent aft aligned angle aposition (facing) arrav attached axial bottom close complementary concentric contiguous contracted course crest disposed distal divided edge engaged equitant (overlap in two ranks) evert (inside out) extended external face fiducial (reference) film fore horizontal imbricate (overlapping series) incline integral intermediate internal interposed juxtaposed layer located lower

mating meshing mesial (between) normal oblique obtuse offset open opposed overlapping parallel perpendicular pitched positioned projecting prolapsed (out of place) proximal proximate raked (pitched) reference removable resting rim row sandwich section slant spacer staggered superimposed supported surface surrounding symmetrical tilt top ubiety (located in a place) vernier (9:10 gauge) vertical

#### 6. Voids

aperture bore cavity chamber concavity cutout dimple duct embrasure (slant opening) engraved erose (irregular notch) filister (groove) foramen (opening) fossa (depression) furrow (groove) gain (notch) gap groove hole hollow infold intaglinated (engraved) invaginate (enclosed, turned in) lumen (bore of tube) lunette (crescent opening) mortise (cutout) nock (notch on arrow) notch opening orifice passage placket (garment slit) polled (dehorned) rabbet (groove) raceway recess rifling (spiral groove) separation slit slot spandrel (triangular gap above arch side) sulcus (groove) ullage (lost liquid) via (path) void wicket (small door or gate)

#### 7. Shape

acclivity (slope) acicular (needle-shaped) agonic (no angle) annular anticline (peak) applanation arch arcuate bandy (bowed out) barrel bevel bifurcated (2 branches) bight (bend) botryoidal (like a bunch of grapes) bucket buckled catenary (curve of hanging cable) chamfer (beveled) channel circular coin concave congruent (same shape) conical convex convoluted (curled in) corner (inside, outside) corrugated crest crimp crispate (curled) cup cusp (projection) cylinder depression dihedral (two-faced) direction disc dome draw (depression) drawing (pulling out) elliptical fairing (streamlined) fin flange fold fork fossa (groove) fundus (base)

furcate (branched) goffer (ridges or pleats) helical hook incurvate (curved in) infundibuliform (funnel shaped) invaginate (sheathed, folded in) line lobe lozenge (diamond-shaped) lune (crescent) mammilated (nippleshaped) navicular (boat-shaped) notch oblate (flattened) oblong ogive (pointed arch) orb (globe) oval parabolic parallelogram plane plicate (pleated) prolate (cigar-shaped) rectangular reticulated (gridlike) rhomboid (nonequal adjacent sides) rhombus (equal adjacent sides) rick-rock rill (long narrow valley) round salient (standing out) serrated setaceous (bristlelike) sheet shelf sinusoidal skive (shaven) slab spall (broken chips) spherical spica (overlapping reverse spirals)

square stamped striated (grooved or ridged) swaged (flattened) swale (depression) syncline (V-shaped) taper terminus (end) tesselated (tiled) topology (unchangeable geometry) tortuous (twisting) tram (on wheels) trefoil (three-leaved) triangular trihedral (3-sided) trough tubular tumescence (detumescence) turbinate (top/spiral shaped) twist upset (distorted) vermiculate (worm-eaten) volute (spiral) wafer web wedge whorl (spiral) xyresic (razor-sharp)

# 8. Materials and Properties

adhesive alluvial (sand or clay deposited by water) concrete cork dappled (spotted) denier (gauge) dense elastic enlarged fabric fiber flexible foraminous frigorific (chilling) frit (fused glass)

frosting (dull finish) gloss haptic (sense of touch) humectant (moistener) insulation intenerate (soften) liquid material metal nappy opaque passivation (inert coating) pied (splotched) placer (glacial deposit) plastic porous prill refractory resilient rigid rubber sand screen shirred (gathered) smectic (cleaning) stratified (layered) strong sturdy translucent transparent wood xerotic (dry)

#### 9. Optics

aniseikonic (unequal sizes) astigmatic bezel bulb —fluorescent —incandescent fresnel lamp light —beam —ray opaque parallax (change in direction) pellicle pellucid (clear) reflection refraction schlieren (streaks) translucent transmission transparent window

## 10. Fluid

accumulator afferent (to center) aspirator bellows bibb (valve) bung (hole or stopper) cock (valve) conduit confluent (flow together) connector convection cylinder -piston -rod dashpot diaphragm discharge dispenser efferent (away from center) filter fitting flue gasket hermetic hose hydraulic medium navicular (like boat) nozzle obturator (blocker) outlet pipe plunger poppet (axial valve)

port —inlet -outlet pump -centrifugal —gear -piston -reservoir —seal -siphon —tank -vane sparge (spray) spud (short connecting pipe) sprue (vent tube) suctorial (sucking) sufflate (inflate) swash (channel barrier) trompe (water pipe blower) tube valve -ball -check -control -gate -shutoff wattle (intertwined wall) weir (dam) wicket (gate or door)

#### 11. Electronics

adder amplifier astable capacitance clipping conductor contact control element demodulator diode electrode electromagnet filament flip flop gate (AND, OR, etc.) impedance

inductance insulator integrated circuit laser lead light emitting diode line cord liquid crystal maser memory motor multiplier multivibrator oscillator pixel (CRT spot) power supply raster read-and-write memory read-only memory resistance sampling Schmitt trigger shift register Schottky diode socket solenoid switch terminal thermistor transformer transistor triode valve varistor wire Zener diode

#### 12. Movement

alternate articulate (jointed) avulsion (tear away) cadent (rhythmic) cam compression cyclic detent (click) downward

draft (pull) drag drift pin drill eccentric emergent epicyclic (on circle) equilibrate (bring into equilibrium) escapement extensible extrude grinding impact inclined plane inertia interval lag lead lever linkage -parallel longitudinal machine meeting nutate (to and fro) pressing propelling pulverize sagging sequacious (regular) severing shuttle (to & fro member) skive (peel) slidable snub (stop) straight line -motion terminating toggle torque traction transverse traversing triturate (grind to powder) trochoid (roll on circle) urging vibrating

wedge 13. Rotation/ Machine antifriction -ball -needle -roller -tapered arbor (shaft) bell crank bobbin (spool) brake -band -disk -shoe bushing cam chain clevis (circular holder) clutch -centrifugal -one-way -sprag (stop) -toothed cog (tooth) comminute (pulverize) connecting rod crank arm drive -belt -pulley -sheave -toothed flexible coupling friction fulcrum gear -bevel -crown —internal -noncircular -pinion -right angle -spur -wheel -worm

gimbal (double pivot) gin (hoist, pile driver, pump) guide gudgeon (axle) hinge intermittent -escapement -geneva -pawl -pendulum -ratchet jack journal mandrel orbit pinion (small wheel) pintle (axle) pivot pulley radial radius bar score (thinned strip) screw seal sheave (pulley) spindle sprocket swash (wobble) plate tappet (valve cam) trunnion variable speed vertiginous (turning) ward (ridge or notch) winch yoke

#### 14. Biology

anastomosis (connection of tubes) atrium (cavity) brady (slow) catamenial (menstrual) explant (transplant living tissue) fibrillation (twitching) tachy (rapid) ventricle (chamber)

# B. Glossary of Legal Terms

- **abandonment** (1) allowing a pending, active patent application to be removed from the PTO's active files and treated as if the inventor has given up all claims to a patent on the invention. An inventor can expressly abandon an application by letter or allow an application to go abandoned by not timely replying to an office action. (2) treating an invention as if the inventor has lost all interest in exploiting it, usually by not developing it or by not filing a patent application on it for a very long time.
- **abstract** a concise, one-paragraph summary of the patent. It details the structure, nature, and purpose of the invention. The abstract is used by the PTO and the public to quickly determine the gist of what is being disclosed.
- actual damages (also known as compensatory damages) in a lawsuit, money awarded to one party to cover actual injury or economic loss. Actual damages are intended to put the injured party in the position he was in prior to the injury.
- **agent (patent)** a person licensed by the PTO to represent others in handling patents and patent applications before the PTO. Patent agents are required to have a technical degree or technical knowledge in a specific field.
- **answer** a written response to a complaint (the opening papers in a lawsuit) in which the defendant admits or denies the allegations and may provide a list of defenses.
- **assignee** a person or legal entity to which an assignment is made.

assignor one who makes an assignment.

- **assignment** a document transferring ownership of an invention and/or a patent application or patent.
- **attorney (patent)** a person licensed by the PTO to represent others in handling patents and patent applications before the PTO and who is also licensed to practice law. Patent attorneys are required to have a technical degree or technical knowledge in a specific field.
- **best mode** a term indicating that a patent application should disclose the way the inventor presently prefers to make the invention.
- **Board of Appeals and Patent Interferences (BAPI)** a tribunal of judges at the PTO that hears appeals from final Office Actions.
- **cease and desist letter** correspondence from the owner of a proprietary work that requests the cessation of all infringing activity.
- **clear and convincing proof** evidence that is highly probable and free from serious doubt.
- **complaint** papers filed with a court clerk by the plaintiff to initiate a lawsuit by setting out facts and legal claims (usually called causes of action).

- **compositions of matter** items such as chemical compositions, conglomerates, aggregates, or other chemically significant substances that are usually supplied in bulk (solid or particulate), liquid, or gaseous form.
- **conception** the mental part of inventing, including how an invention is formulated or how a problem is solved.
- **confidentiality agreement (also known as a nondisclosure agreement)** a contract in which one or both parties agree not to disclose certain information.
- **continuation application** a new patent application that allows the applicant to re-present an invention and get a second or third bite at the apple. The applicant can file a new application (known as a "continuation") while the original (or "parent") application is still pending. A continuation application consists of the same invention, cross-referenced to the parent application, and a new set of claims. The applicant retains the filing date of the parent application for purposes of determining the relevancy of prior art.
- **Continuation-in-Part (CIP)** less common than a continuation application, this form of extension application is used when a portion or all of an earlier patent application is continued and new matter (not disclosed in the earlier application) is included. CIP applications are used when an applicant wants to present an improvement but is prevented from adding a pending application to it because of the prohibition against adding "new matter."
- **Continuing Prosecution Application (CPA)** a patent application that is like a continuation application in effect, but no new application need be filed. The applicant merely pays another filing fee, submits new claims, and files a CPA request form. CPAs can only be used for applications filed prior to 2000 May 29. Applications after that date must use the Request for Continued Examination.
- **contributory infringement** occurs when a material component of a patented invention is sold with knowledge that the component is designed for an unauthorized use. This type of infringement cannot occur unless there is a direct infringement. In other words, it is not enough to sell infringing parts; those parts must be used in an infringing invention.
- **copyright** the legal right to exclude others, for a limited time, from copying, selling, performing, displaying, or making derivative versions of a work of authorship such as a writing, music, or artwork.
- **counterclaim** a legal claim usually asserted by the defendant against an opposing party, usually the plaintiff.

- **Court of Appeals for the Federal Circuit (CAFC)** the federal appeals court that specializes in patent appeals. If the Board of Appeals and Patent Interferences rejects an application appeal, an applicant can further appeal to the CAFC within 60 days of the decision. If the CAFC upholds the PTO, the applicant can request the United States Supreme Court hear the case (although the Supreme Court rarely hears patent appeals).
- **date of invention** the earliest of the following dates: (a) the date an inventor filed the patent application (provisional or regular), (b) the date an inventor can prove that the invention was built and tested in the U.S. or a country that is a member of the North American Free Trade Association (NAFTA) or the World Trade Organization (WTO), or (c) the date an inventor can prove that the invention was conceived in a NAFTA or WTO country, provided the inventor can also prove diligence in building and testing it or filing a patent application on it.
- **declaratory action** a request that the court sort out the rights and legal obligations of the parties in the midst of an actual controversy.
- **deed (patent)** a document under seal or certificate issued by the PTO containing a printed copy of a patent and granting a patent monopoly to the patentee and the patentee's assignee.

deposit date the date the PTO receives a patent application.

- **deposition** oral or written testimony of a party or witness and given under oath.
- **design patent** covers the unique, ornamental, or visible shape or design of a nonnatural object.
- divisional application a patent application used when an applicant wants to protect several inventions claimed in the original application. The official definition is "a later application for a distinct or independent invention, carved out of a pending application and disclosing and claiming only subject matter disclosed in the earlier or parent application" (MPEP 201.06). A divisional application is entitled to the filing date of the parent case for purposes of overcoming prior art. The divisional application must be filed while the parent is pending. A divisional application can be filed as a CPA.
- **Doctrine of Equivalents (DoE)** a form of patent infringement that occurs when an invention performs substantially the same function in substantially the same manner and obtains the same result as the patented invention. A court analyzes each element of the patented invention separately. Under a recent Supreme Court decision, the DoE must be applied on an element-by-element basis to the claims.

- **double patenting** when an applicant has obtained a patent and has filed a second application containing the same invention, the second application will be rejected. If the second application resulted in a patent, that patent will be invalidated. Two applications contain the same invention when the two inventions are literally the same or the second invention is an obvious modification of the first invention.
- **embodiment** a physical version of an invention as described in a patent application; a patent application may describe several embodiments of an invention, but is supposed to state the one that the inventor considers the **best mode** as of the filing date; see **ramification**.
- enhanced damages (treble damages) in exceptional infringement cases, financial damages may be increased, at the discretion of the court, up to triple the award for actual damages (known as "enhanced damages").
- examiner's answer a brief submitted by a patent examiner in response to an applicant's brief in an appeal to the PTO's Board of Patent Appeals and Interferences.
- **exclusive jurisdiction** the sole authority of a court to hear a certain type of case.
- exhaustion (see "first sale doctrine").
- **ex parte** (Latin: one party only) refers to legal proceedings where only one party is present or represented.
- **experimental use doctrine** a rule excusing an inventor from the one-year bar provided that the alleged sale or public use was primarily for the purpose of perfecting or testing the invention.
- file wrapper estoppel (or prosecution history estoppel) affirmative defense used in patent infringement litigation that precludes the patent owner from asserting rights that were disclaimed during the patent application process. The term is derived from the fact that the official file in which a patent is contained at the Patent and Trademark Office is known as a "file wrapper." All statements, admissions, correspondence, or documentation relating to the invention are placed in the file wrapper. Estoppel means that a party is prevented from acting contrary to a former statement or action when someone else has relied to his detriment on the prior statement or action.
- **final Office Action** the examiner's response to the applicant's first amendment. The final Office Action is supposed to end the prosecution stage but a "final action" is rarely final.
- first Office Action (sometimes called an "official letter" or "OA") response from the patent examiner after the initial examination of the application. It is very rare that an application is allowed in the first Office Action. More often, the examiner rejects some or all of the claims.

- **first sale doctrine (also known as the exhaustion doctrine)** once a patented product (or product resulting from a patented process) is sold or licensed, the patent owner's rights are exhausted and the owner has no further rights as to the resale of that particular article.
- **generic** (genus) an entire group or class, or a group of related items or species.
- **grace period** a period in which an action may be taken even though the normal period for taking action has passed.
- indirect infringement occurs either when someone is persuaded to make, use, or sell a patented invention without authorization (inducing infringement); or when a material component of a patented invention is sold with knowledge that the component is designed for an unauthorized use (contributory infringement). An indirect infringement cannot occur unless there is a direct infringement. In other words, it is not enough to sell infringing parts; those parts must be used in an infringing invention.
- **infringement** an invention is infringing if it is a literal copy of a patented invention or if it performs substantially the same function in substantially the same manner and obtains the same result as the patented invention (see "doctrine of equivalents").
- injunction a court order requiring that a party halt a particular activity. In the case of patent infringement, a court can order all infringing activity be halted at the end of a trial (a permanent injunction) or the patent owner can attempt to halt the infringing activity immediately, rather than wait for a trial (a preliminary injunction). A court uses two factors to determine whether to grant a preliminary injunction: (1) Is the plaintiff likely to succeed in the lawsuit? (2) Will the plaintiff suffer irreparable harm if the injunction is not granted? The patent owner may seek relief for a very short injunction known as a temporary restraining order or TRO, which usually only lasts a few days or weeks. A temporary restraining order may be granted without notice to the infringer if it appears that immediate damage will result-for example, that evidence will be destroyed.
- **intellectual property (IP)** the law dealing with works that are produced by mental activity, including ideas, inventions, patents, trademarks, trade secrets, copyrightable material, and unfair competition.
- **intellectual property attorney** a person licensed to practice law by one or more states and who specializes in intellectual property. There are two types of IP attorneys: those who are licensed by the PTO (and can handle invention and patent matters before the PTO); and those who are not.

- interference a costly, complex PTO proceeding that determines who will get a patent when two or more applicants are claiming the same invention. It is basically a method of sorting out priority of inventorship.Occasionally an interference may involve a patent that has been in force for less than one year.
- **inter partes** (Latin: between parties) refers to legal proceedings where all parties to the action are represented.
- **interrogatories** written questions that must be answered under oath.
- **invention** any new article, machine, composition, or process or new use developed by a human.
- **jury instructions** explanations of the legal rules that the jury must use in reaching a verdict.
- **lab notebook** a system of documenting an invention that usually includes descriptions of the invention and novel features; procedures used in the building and testing of the invention; drawings, photos, or sketches of the invention; test results and conclusions; discussions of any known prior-art references; and additional documentation such as correspondence and purchase receipts.
- **literal infringement** occurs if a defendant makes, sells, or uses the invention defined in the plaintiff's patent claim. In other words, the infringing product includes each and every component, part, or step in the patented invention. It is a literal infringement because the defendant's device is actually the *same* invention in the patent claim.
- **machine** a device or things used for accomplishing a task; usually involves some activity or motion performed by working parts.
- **magistrate** an officer of the court, who may exercise some of the authority of a federal district court judge, including the authority to conduct a jury or nonjury trial.
- manufactures (sometimes termed "articles of manufacture") items that have been made by human hands or by machines; may have working or moving parts as prime features.
- **means-plus-function clause (or means-for clause)** a provision in a patent claim in which the applicant does not specifically describe the structure of one of the items in the patent and instead describes the function of the item. Term is derived from the fact that the clause usually starts with the word "means."
- **new matter** any technical information, including dimensions, materials, etc., that was not present in the patent application as originally filed. An applicant can never add new matter to an application (PTO Rule 118).
- **new-use invention** a new and unobvious process or method for using an old and known invention.

- **nonobviousness** a standard of patentability that requires that an invention produce "unusual and surprising results." In 1966, the U.S. Supreme Court established the steps for determining unobviousness in the case of *Graham v. John Deere*, 383 U.S. 1 (1966).
- **Notice of Allowance** a document issued when the examiner is convinced that the application meets the requirements of patentability. An issue fee is due within three months.
- **objection** a disapproval made by an examiner to a nonsubstantive matter, such as an unclear drawing or dependent claim having a rejected claim.
- **objects and advantages** a phrase used to explain "what the invention accomplishes." Usually, the objects are also the invention's advantages, since those aspects are intended to be superior over prior art.

Office Action (OA, also known as Official Letter or Examiner's Action) correspondence (usually including forms and a letter) from a patent examiner that describes what is wrong with the application and why it cannot be allowed. Generally, an OA will reject claims, list defects in the specifications or drawings, raise objections, or cite and enclose copies of relevant prior art demonstrating a lack of novelty or nonobviousness.

- **one-year rule** a rule that requires an inventor to file a patent application within one year after selling, offering for sale, or commercially or publicly using or describing an invention. If an inventor fails to file within one year of such occurrence the inventor is barred from obtaining a patent.
- **on-sale bar** prevents an inventor from acquiring patent protection if the application is filed more than one year from the date of sale, use, or offer of sale of the invention in the United States.
- patent a grant from a government that confers upon an inventor the right to exclude others from making, using, selling, importing, or offering an invention for sale for a fixed period of time.
- **patent application** a set of papers that describe an invention and that are suitable for filing in a patent office in order to apply for a patent on the invention.
- Patent Application Declaration (PAD) a declaration that identifies the inventor or joint inventors and provides an attestation by the applicant that the inventor understands the contents of the claims and specification and has fully disclosed all material information. The PTO provides a form for the PAD.

**patent misuse** a defense in patent infringement that prevents a patent owner who has abused patent law from enforcing patent rights. Common examples of misuse are violation of the antitrust laws or unethical business practices.

patent pending (also known as the "pendency period")

time between filing a patent application (or PPA) and issuance of the patent. The inventor has no patent rights during this period. However, when and if the patent later issues, the inventor will obtain the right to prevent the continuation of any infringing activity that started during the pendency period. If the application has been published by the PTO during the pendency period and the infringer had notice, the applicant may later seek royalties for these infringements during the pendency period. It's a criminal offense to use the words "patent applied for" or "patent pending" (they mean the same thing) in any advertising if there's no active, applicable regular or provisional patent application on file.

**patent prosecution** the process of shepherding a patent application through the Patent and Trademark Office.

Patent Rules of Practice administrative regulations located in Volume 37 of the Code of Federal Regulations (37 CFR § 1).

pendency period (see patent pending).

- **permanent injunction** a durable injunction issued after a final judgment on the merits of the case; permanently restrains the defendant from engaging in the infringing activity.
- **Petition to Make Special** an applicant can, under certain circumstances, have an application examined sooner than the normal course of PTO examination (one to three years). This is accomplished by filing a "Petition to Make Special" (PTMS), together with a Supporting Declaration.
- **plant patent** covers plants that can be reproduced through the use of grafts and cuttings (asexual reproduction).
- **power of attorney** a document that gives another person legal authority to act on your behalf. If an attorney is preparing an application on behalf of an inventor, a power of attorney should be executed to authorize the patent attorney or agent to act on behalf of the inventor. The power of attorney form may be combined with the PAD.

prima facie (Latin: on its face) at first sight, obvious.

**prior art** the state of knowledge existing or publicly available either before the date of an invention or more than one year prior to the patent application date.

**priority** the benefit of the filing date of an earlier patent application accorded to a later-filed patent application.

**process (sometimes referred to as a "method")** a way of doing or making things that involves more than purely mental manipulations.

- **Provisional Patent Application (PPA)** an interim document that clearly explains how to make and use the invention. The PPA is equivalent to a reduction to practice (see below). If a regular patent application is filed within one year of filing the PPA, the inventor can use the PPA's filing date for the purpose of deciding whether a reference is prior art. In addition to an early filing date, an inventor may claim patent pending status for the one-year period following the filing of the PPA.
- **ramification** a version or variation of an invention that is different from a main version or **best mode**.
- reduction to practice the point at which the inventor can demonstrate that the invention works for its intended purpose. Reduction to practice can be accomplished by building and testing the invention (actual reduction to practice) or by preparing a patent application or provisional patent application that shows how to make and use the invention and that it works (constructive reduction to practice). In the event of a dispute or a challenge at the PTO, invention documentation is essential in order to prove the "how and when" of conception and reduction to practice.
- reissue application an application used to correct information in a patent. It is usually filed when a patent owner believes the claims are not broad enough, the claims are too broad (the applicant discovered a new reference), or there are significant errors in the specification. In these cases, the applicant seeks to correct the patent by filing an application to get the applicant's original patent reissued at any time during its term. The reissue patent will take the place of the applicant's original patent and expire the same time as the original patent would have expired. If the applicant wants to broaden the claims of the patent through a reissue application, the applicant must do so within two years from the date the original patent issued. There is a risk in filing a reissue application because all of the claims of the original patent will be examined and can be rejected.
- **rejection** a disapproval made by an examiner to a substantive matter such as a claim which is deemed obvious over the prior art.
- **repair doctrine** affirmative defense based on the right of an authorized licensor of a patented device to repair and replace unpatented components. It also includes the right to sell materials used to repair or replace a patented invention The defense does not apply for completely rebuilt inventions, unauthorized inventions, or items that are made or sold without authorization of the patent owner.
- **reply** a brief submitted by a patent applicant in response to an examiner's answer.

- **request for admission** request for a party to the lawsuit to admit the truthfulness of a statement.
- **Request for Continued Examination (RCE)** a paper filed when a patent applicant wishes to continue prosecuting an application that has received a final **Office Action**. Filing the RCE with another filing fee effectively removes the final action so that the applicant can submit further amendments, for example, new claims, new arguments, a new declaration, or new references.
- **request for production of documents** the way a party to a lawsuit obtains documents or other physical evidence from the other side.
- reverse doctrine of equivalents (or negative doctrine of equivalents) a rarely used affirmative defense to patent infringement in which, even if there is a literal infringement, the court will excuse the defendant's conduct if the infringing device has a different function or result than the patented invention. The doctrine is applied when the allegedly infringing device performs the same function in a substantially different way.
- **sequence listing** an attachment to a patent application used if a biotech invention includes a sequence listing of a nucleotide or amino acid sequence. The applicant attaches this information on separate sheets of paper and refers to the sequence listing in the application (see PTO Rule 77). If there is no sequence listing, the applicant states "Nonapplicable."
- small entity a status that enables small businesses, independent inventors, and nonprofit companies to pay a reduced application fee. There are three types of small entities: (1) independent inventors, (2) nonprofit companies, and (3) small businesses. To qualify, an independent inventor must either own all rights, or have transferred—or be obligated to transfer—rights to a small business or nonprofit organization. Nonprofit organizations are defined and listed in the Code of Federal Regulations and usually are educational institutions or charitable organizations. A small-entity business is one with fewer than 500 mployees. The number of employees is computed by averaging the number of full- and part-time employees during a fiscal year.
- **species** one of a group of related individual items collectively subordinate to a genus.
- **specification** a patent application disclosure made by the inventor and drafted so that an individual skilled in the art to which the invention pertains could, when reading the patent, make and use the invention without needing further experiment. A **specification** is constructed of several sections. Collectively, these sections form a narrative that describes and distinguishes the invention.

If it can later be proved that the inventor knew of a better way (or "best mode") and failed to disclose it, that failure could result in the loss of patent rights.

- statute of limitations the legally prescribed time limit in which a lawsuit must be filed. In patent law there is no time limit (statute of limitations) for filing a patent infringement lawsuit, but monetary damages can only be recovered for infringements committed during the six years prior to the filing the lawsuit. For example, if a patent owner sues after ten years of infringement, the owner cannot recover monetary damages for the first four years of infringement. Despite the fact that there is no law setting a time limit, courts will not permit a patent owner to sue for infringement if the owner has waited an unreasonable time to file the lawsuit ("laches").
- **Statutory Invention Registration (SIR)** a document that allows an applicant who abandons an application to prevent anyone else from getting a valid patent on the same invention. This is accomplished by converting the patent application to a SIR.
- **statutory subject matter** an invention that falls into one of the five statutory classes: process (method), machine, article of manufacture, composition, or a "new use" of one of the first four.
- substitute application essentially a duplicate of an abandoned patent application. (See MPEP § 201.09.) The disadvantage of a substitute application is that the applicant doesn't get the benefit of the filing date of the previously abandoned patent application, which could be useful, because any prior art occurring after the filing date of the earlier case can be used against the substitute case. If the applicant's substitute application issues into a patent, the patent will expire 20 years from the filing date of the substitute.
- successor liability responsibility for infringement that is borne by a company that has purchased another company that is liable for infringements. In order for successor liability to occur, there must be an agreement between the companies to assume liability, a merger between the companies, or the purchaser must be a "continuation" of the purchased business. If the sale is made to escape liability and lacks any of the foregoing characteristics, liability will still attach.

- **summons** a document served with the complaint that tells the defendant he has been sued, has a certain time limit in which to respond, and must appear in court on a stated date.
- **temporary restraining order (TRO)** a court order that tells one party to do or stop doing something—for example to stop infringing. A TRO is issued after the aggrieved party appears before a judge. Once the TRO is issued, the court holds a second hearing where the other side can tell its story and the court can decide whether to make the TRO permanent by issuing an injunction. The TRO is often granted *ex parte* (without allowing the other side to respond), and for that reason is short in duration and only remains in effect until the court has an opportunity to schedule a hearing for the preliminary injunction. **traverse** to argue against.
- tying a form of patent misuse in which, as a condition of a transaction, the buyer of a patented device must also purchase an additional product. For example, in one case a company had a patent on a machine that deposited salt tablets in canned food. Purchasers of the machine were also required to buy salt tablets from the patent owner. A party that commits patent misuse may have its patent invalidated, may have to pay monetary damages, or both.
- **utility patent** the main type of patent, which covers inventions that function in a unique manner to produce a utilitarian result.
- **verified statement** a statement made under oath or a declaration. A false verified statement is punishable as perjury.
- vicarious liability legal responsibility that results when a business such as a corporation or partnership is liable for infringements committed by employees or agents. This liability attaches when the agent acts under the authority or direction of the business, an employee acts within the scope of employment, or the business benefits from, or adopts or approves the infringing activity.
- **voir dire** (*"speak the truth"*) process by which attorneys and judges question potential jurors in order to determine whether they may be fair and impartial.

# Fee Schedule

## CAUTION

The following table provides the patent-related PTO fees as of the date of publication of this edition. To see current fees go to the PTO website (www.uspto.gov), then click Patents, then Fees, then Current FY20xx Fee Schedule. If you file by EFS-Web (strongly recommended) all current fees are also on the Fee-Payment pages. The PTO usually raises its fees every October 1, but has not done so for 2009 and 2010. If you underpay any fee, the PTO imposes a stiff surcharge. The second column identifies the purpose of the fee and the first column identifies the pertinent PTO Rule. The third column indicates the fee for a large entity and the fourth column indicates the fee for a small entity. If there is no entry in the fourth column the fee in the third column also applies to a small entity.

37 CFR	Description	Fee	Small Entity Fee
Patent Appli	cation Filing Fees		
1.16(a)(1)	Basic filing fee—Utility *	330	165
1.16(a)(1)	Basic filing fee—Utility (electronic filing for small entities) *	n/a	82
1.16(h)	Independent claims in excess of three	220	110
1.16(i)	Claims in excess of 20	52	26
1.16(j)	Multiple dependent claim	390	195
1.16(f)	Surcharge—Late filing fee, search fee, exam fee, or oath/ declaration	130	65
1.16(s)	Utility Application Size Fee—for each additional 50 sheets that exceed 100 sheets	270	135
1.16(b)(1)	Basic filing fee—Design *	220	110
1.16(c)(1)	Basic filing fee—Plant *	220	110
1.16(e)(1)	Basic filing fee—Reissue *	330	165
1.16(h)	Reissue independent claims in excess of three	220	110
1.16(i)	Reissue claims in excess of 20	52	26
1.16(s)	Reissue Application Size Fee—for each additional 50 sheets that exceed 100 sheets	270	135
1.16(d)	Provisional application filing fee	220	110
1.16(s)	Provisional Application Size Fee—for each additional 50 sheets that exceed 100 sheets	270	135
1.16(g)	Surcharge—Late provisional filing fee or cover sheet	50	25
1.17(i)	Non-English specification	130	

\* Basic filing fee, search fee, and examination fees for Utility, Design, Plant, and Reissue applications must all be paid in one lump sum.

37 CFR	Description	Fee	Small Entity Fee
1.16(k)	Utility Search Fee *	540	270
1.16(l)	Design Search Fee *	100	50
1.16(m)	Plant Search Fee *	330	165
1.16(n)	Reissue Search Fee *	540	270
1.16(o)	Utility Examination Fee *	220	110
1.16(p)	Design Examination Fee *	140	70
1.16(q)	Plant Examination Fee *	170	85
1.16(r)	Reissue Examination Fee *	650	325
Patent Post-/	Allowance Fees		
1.18(a)	Utility issue fee	1,510	755
1.18(b)	Design issue fee	860	430
1.18(c)	Plant issue fee	1,190	595
1.18(a)	Reissue issue fee	1,510	755
1.18(d)	Publication fee for early, voluntary, or normal publication	300	
1.18(d)	Publication fee for republication	300	
Patent Main	tenance Fees		
1.20(e)	Due at 3.5 years	980	490
1.20(f)	Due at 7.5 years	2,480	1,240
1.20(g)	Due at 11.5 years	4,110	2,055
1.20(h)	Surcharge—year 3.5—Late payment within 6-month grace period	130	65
1.20(h)	Surcharge—year 7.5—Late payment within 6-month grace period	130	65
1.20(h)	Surcharge—year 11.5—Late payment within 6-month grace period	130	65
1.20(i)(1)	Surcharge after expiration—Late payment is unavoidable	700	
1.20(i)(2)	Surcharge after expiration—Late payment is unintentional	1,640	
Miscellaneou	is Patent Fees		
1.17(e)	Request for Continued Examination (RCE) (see 37 CFR 1.114)	810	405
1.17(i)	Processing fee, except in provisional applications	130	
1.17(i)	Request for voluntary publication or republication	130	
1.17(k)	Request for expedited examination of a design application	900	
1.17(n)	Request for publication of SIR—Prior to examiner's action	920 °	
1.17(o)	Request for publication of SIR—After examiner's action	1,840 °	
1.17(p)	Submission of an Information Disclosure Statement	180	

\* Basic filing fee, search fee, and examination fees for Utility, Design, Plant, and Reissue applications must all be paid in one lump sum. ° Reduced by basic filing fee paid.

37 CFR	Description	Fee	Small Entity Fee
1.17(q)	Processing fee to correct error in provisional applications	50	
1.17(r)	Filing a submission after final rejection under special transitional procedure (see 37 CFR 1.129(a))	810	405
1.17(s)	For each additional invention to be examined (see 37 CFR 1.129(b))	810	405
1.20(d)	Statutory disclaimer	140	70
Post-Issuance	Fees		
1.20(a)	Certificate of correction	100	
1.20(c)(1)	Request for ex parte reexamination	2,520	
1.20(c)(2)	Request for inter partes reexamination	8,800	
1.20(c)(4)	Reexamination claims in excess of 20 and also in excess of the number of claims in the patent under reexamination	52	26
1.20(d)	Statutory disclaimer	140	70
Extension-of-	Time Fees		
1.17(a)(1)	Extension for response within first month	130	65
1.17(a)(2)	Extension for response within second month	490	245
1.17(a)(3)	Extension for response within third month	1,110	555
1.17(a)(4)	Extension for response within fourth month	1,730	865
1.17(a)(5)	Extension for response within fifth month	2,350	1,175
Patent Appea	l Fees		
41.20(b)(1)	Notice of appeal	540	270
41.20(b)(2)	Filing a brief in support of an appeal	540	270
41.20(b)(3)	Request for oral hearing	1,080	540
Patent Petitio	n Fees		
1.17(f)	Petitions requiring the petition fee set forth in 37 CFR 1.17(f) (Group I)	400	
1.17(g)	Petitions requiring the petition fee set forth in 37 CFR 1.17(g) (Group II)	200	
1.17(h)	Petitions requiring the petition fee set forth in 37 CFR 1.17(h) (Group III)	130	
1.17(l)	Petition to revive unavoidably abandoned application	540	270
1.17(m)	Petition to revive unintentionally abandoned application	1,620	810
1.17(t)	Acceptance of an unintentionally delayed claim for priority, or for filling a request for the restoration of the right of priority	1,410	
1.18(e)	Filing an application for patent term adjustment	200	
1.18(f)	Request for reinstatement of term reduced	400	
1.20(j)(1)	Extension of term of patent	1,120	
1.20(j)(2)	Initial application for interim extension (see 37 CFR 1.790)	420	
1.20(j)(3)	Subsequent application for interim extension (see 37 CFR 1.790)	220	

37 CFR	Description	Fee	Small Entity Fee
PCT Fees			
1.492(a)	Basic National Stage Fee		165
1.492(b)(1)	National Stage Search Fee—U.S. was the ISA or IPEA and all claims satisfy PCT Article 33(1)-(4)		0
1.492(b)(2)	National Stage Search Fee—U.S. was the ISA	100	50
1.492(b)(3)	National Stage Search Fee—search report prepared and provided to USPTO	430	215
1.492(b)(4)	National Stage Search Fee—all other situations	540	270
1.492(c)(1)	National Stage Examination Fee—U.S. was the ISA or IPEA and all claims satisfy PCT Article 33(1)-(4)	0	0
1.492(c)(2)	National Stage Examination Fee—all other situations	220	110
1.492(d)	Claims—extra independent (over three)	220	110
1.492(e)	Claims—extra total (over 20)	52	26
1.492(f)	Claims—multiple dependent	390	195
1.492(j)	National Stage Application Size Fee—for each additional 50 sheets that exceed 100 sheets	270	135
1.492(h)	Search fee, examination fee, or oath or declaration after 30 months from priority date	130	65
1.445(a)(1)	Transmittal fee	240	
1.445(a)(2)	Search fee—regardless of whether there is a corresponding application (see 35 USC 361(d) and PCT Rule 16)	2,080	
1.445(a)(3)	Supplemental search fee when required, per additional invention	2,080	
1.482(a)(1)	Preliminary examination fee—U.S. was the ISA	600	
1.482(a)(1)	Preliminary examination fee—U.S. was not the ISA	750	
1.482(a)(2)	Supplemental examination fee per additional invention	600	
	Late payment fee	variable	
1.445(a)(4)	Transmitting application to Intl. Bureau to act as receiving office	240	
	International filing fee (first 30 pages—filed in paper with PCT EASY zip file or electronically without PCT EASY zip file )	1,181	
	International filing fee (first 30 pages)—filed electronically with PCT Easy zip file	1,085	
	International filing fee (first 30 pages)	1,277	
	Supplemental fee (for each page over 30)	14	
	International search (EPO)	2,185	
	International search (IPAU)	1,605	
	International search (KIPO)	1,092	
	Handling fee	195	
	Handling Fee—90% reduction, if applicants meet criteria specified at: www.wipo. int/pct/en/fees/fee_reduction.pdf	19.50	

37 CFR	Description	Fee	Small Entity Fee
Patent Service Fees			
1.19(a)(1)	Printed copy of patent w/o color, delivery by USPS, USPTO Box, or electronic means	0	
1.19(a)(2)	Printed copy of plant patent in color	15	
1.19(a)(3)	Color copy of patent (other than plant patent) or SIR containing a color drawing	25	
1.19(a)(1)	Patent Application Publication (PAP)	3	
1.19(b)(1)(i)(A)	Copy of patent application as filed	20	
1.19(b)(1)(i)(B)	Copy of patent-related file wrapper and contents of 400 or fewer pages, if provided on paper	200	
1.19(b)(1)(i)(C)	Additional fee for each additional 100 pages of patent-related file wrapper and (paper) contents, or portion thereof	40	
1.19(b)(1)(i)(D)	Individual application documents, other than application as filed, per document	25	
1.19(b)(1)(ii)(B)	Copy of patent-related file wrapper and contents if provided electronically or on a physical electronic medium as specified in 1.19(b)(1)(ii)	55	
1.19(b)(1)(ii)(C)	Additional fee for each continuing physical electronic medium in single order of 1.19(b)(1)(ii)(B)	15	
1.19(b)(2)(i)(A)	Copy of patent-related file wrapper contents that were submitted and are stored on compact disk or other electronic form (e.g., compact disks stored in Artifact folder), other than as available in 1.19(b)(1); first physical electronic medium in a single order	55	
1.19(b)(2)(i)(B)	Additional fee for each continuing copy of patent-related file wrapper contents as specified in 1.19(b)(2)(i)(A)	15	
1.19(b)(2)(ii)	Copy of patent-related file wrapper contents that were submitted and are stored on compact disk, or other electronic form, other than as available in 1.19(b)(1); if provided electronically other than on a physical electronic medium, per order	55	
1.19(b)(3)	Copy of office records, except copies of applications as filed	25	
1.19(b)(4)	For assignment records, abstract of title, and certification, per patent	25	
1.19(c)	Library service	50	
1.19(d)	List of U.S. patents and SIRs in subclass	3	
1.19(e)	Uncertified statement re status of maintenance fee payments	10	
1.19(f)	Copy of non-U.S. document	25	
1.19(g)	Petitions for documents in form other than that provided by this part, or in form other than that generally provided by Director, to be decided in accordance with merits	at cost	
1.21(d)	Local delivery box rental, annually	50	
1.21(e)	International type search report	40	
1.21(g)	Self-service copy charge, per page	25¢	
1.21(h)	Recording each patent assignment, agreement, or other paper, per property	40	

37 CFR	Description	Fee	Small Entity Fee
1.21(i)	Publication in Official Gazette	25	
1.21(j)	Labor charges for services, per hour or fraction thereof	40	
1.21(k)	Unspecified other services, excluding labor	at cost	
1.21(l)	Retaining abandoned application	130	
1.21(n)	Handling fee for incomplete or improper application	130	
1.296	Handling fee for withdrawal of SIR	130	
Trademark Fe	es		
2.6(a)(1)(i)	Application for registration, per international class (paper filing)	375	
2.6(a)(1)(ii)	Application for registration, per international class (electronic filing, TEAS application)	325	
2.6(a)(1)(iii)	Application for registration, per international class (electronic filing, TEAS Plus application)	275	
2.6(a)(2)	Filing an Amendment to Allege Use under § 1(c), per class	100	
2.6(a)(3)	Filing a Statement of Use under § 1(d)(1), per class	100	
2.6(a)(4)	Filing a Request for a Six-month Extension of Time for Filing a Statement of Use under § 1(d)(1), per class	150	
2.6(a)(15)	Petitions to the Director	100	
2.6(a)(19)	Dividing an application, per new application (file wrapper) created	100	
2.6(a)(1)(iv)	Additional fee for application that doesn't meet TEAS Plus filing requirements, per class	50	
2.6(a)(5)	Application for renewal, per class	400	
2.6(a)(6)	Additional fee for filing renewal application during grace period, per class	100	
2.6(a)(21)	Correcting a deficiency in a renewal application	100	
2.6(a)(12)	Filing § 8 affidavit, per class	100	
2.6(a)(14)	Additional fee for filing § 8 affidavit during grace period, per class	100	
2.6(a)(20)	Correcting a deficiency in a § 8 affidavit	100	
2.6(a)(13)	Filing § 15 affidavit, per class	200	
2.6(a)(7)	Publication of mark under § 12(c), per class	100	
2.6(a)(8)	Issuing new certificate of registration	100	
2.6(a)(9)	Certificate of correction, registrant's error	100	
2.6(a)(10)	Filing disclaimer to registration	100	
2.6(a)(11)	Filing amendment to registration	100	
2.6(a)(16)	Petition for cancellation, per class	300	
2.6(a)(17)	Notice of opposition, per class	300	
2.6(a)(18)	Ex parte appeal, per class	100	

37 CFR	Description	Fee	Small Entity Fee
7.6(a)(1)	Certifying an International application based on single application or registration, per class	100	
7.6(a)(2)	Certifying an International application based on more than one basic application or registration, per class	150	
7.6(a)(3)	Transmitting a Request to Record an Assignment or restriction under 7.23 or 7.24	100	
7.6(a)(4)	Filing a Notice of Replacement, per class	100	
7.6(a)(5)	Filing an affidavit under § 71 of the Act, per class	100	
7.6(a)(6)	Surcharge for filing affidavit under § 71 of the Act during grace period, per class	100	
7.6(a)(7)	Transmitting a subsequent designation	100	
7.7(1)	International application fee	Reference CFR 7.7 for	
7.14(c)	Correcting irregularities in an International application		t of fees to onal Bureau (IB)
7.21	Subsequent designation fee	and IB calculator at: www.wipo.int/madrid/en	
7.23	Recording of an assignment of an international registration under § 7.23		
2.6(b)(1)	Printed copy of registered mark, delivery by USPS, USPTO Box, or electronic means	3	
2.6(b)(7)	For assignment records, abstracts of title, and certification per registration	25	
2.6(b)(9)	Self-service copy charge, per page	25¢	
2.6(b)(6)	Recording trademark assignment, agreement, or other paper, first mark per document	40	
2.6(b)(6)	For second and subsequent marks in the same document	25	

# Mail, Telephone, Fax, and Email Communications With the PTO

A. Patent and Trademark Office Mail Address	es482
B. Patent and Trademark Office Telephones a	nd Faxes483

# A. Patent and Trademark Office Mail Addresses

#### **Special Boxes for Patent Mail**

If you are sending mail in any of the "Type of Mail" categories below to the PTO, add the appropriate Mail Stop below as the first line of your address as indicated. If your mail does not fall into one of these categories, e.g., an amendment with a fee for extra claims, simply address it using just the last three lines of the address below.

> Mail Stop \_\_\_\_\_ Commissioner for Patents P.O. Box 1450 Alexandria, VA 22313-1450

Mail Stop	Type of Mail
Mail Stop AF	Amendments and other responses after final rejection, other than an appeal brief.
Mail Stop Amendment	Information Disclosure Statements, drawings, Notices of Appeal, and replies to Office Actions in patent applications.
Mail Stop Appeal Brief—Patents	Appeal briefs.
Mail Stop Assignment Recordation Services	Assignments (with cover sheets).
Mail Stop Post Issue	Requests for Certificates of Correction and changes in patent files.
Mail Stop EBC	Mail for the Electronic Business Center.
Mail Stop Expedited Design	Initial filing of design applications accompanied by a request for expedited examination ("Rocket Docket").
Mail Stop Express Abandonment	Requests for abandonment of a patent application.
Mail Stop Issue Fee	All communications following the receipt of a Notice of Allowance and Fee(s) Due, and prior to the issuance of a patent.

Mail Stop	Type of Mail
Mail Stop PCT	Mail related to international applications filed under the Patent Cooperation Treaty.
Mail Stop Petition	Petitions to be decided by the Office of Petitions including petitions to revive and petitions to accept late payment of issue or maintenance fees.
Mail Stop PGPUB	Correspondence regarding pub- lication of patent applications, including request for early publica- tion and rescission of nonpublica- tion request.
Mail Stop RCE	Requests for continued examination under 37 CFR 1.114.
Mail Stop Ex Parte Reexam	Requests for Reexamination for original request papers only.
Mail Stop Inter Partes Reexam	Requests for Inter Partes Reexamination.
Mail Stop Reissue	All new and continuing reissue application filings.
Mail Stop Sequence	Submission of computer-readable form (CRF) for applications with sequence listings, when the CRF is not being filed with the application.

**Maintenance Fee Payments**. Maintenance fee payments should preferably be submitted over the Internet: go to www.uspto.gov and click Maintain/Pay Fees. Otherwise mail the payment form and fee to:

United States Patent and Trademark Office P.O. Box 979070 St. Louis, MO 63197-9000

**PTO Is Closed for Ten Holidays**. The PTO is closed on weekends and the following holidays: New Year's Day, Martin Luther King, Jr. Day, Presidents' Day, Memorial Day, Independence Day, Labor Day, Columbus Day, Veterans' Day, Thanksgiving, and Christmas. If any action falls due on a holiday or weekend, it is due on the next open-for-business day. If there is a disaster or service interruption, such as 9/11, Hurricane Katrina, or a mail strike, the PTO will publish a notice postponing the due dates for everyone (or just those in a particular geographical area if applicable).

# B. Patent and Trademark Office Telephones and Faxes

PTO phones and fax numbers change frequently. For that reason I have not provided a complete listing. Generally, PTO telephone numbers can be located by the following methods:

- A complete current listing of all PTO phones and faxes can be found by going to www.uspto.gov and searching for "telephone directory" in the search box and then clicking "Alphabetical List of PTO Organizations."
- Alternatively, to reach a specific person or department, call the PTO's main number, 800-786-9199.
- If you have received an Office Action, the examiner's phone number will be listed at the end.
- To send a fax to the PTO, all faxed communications should be sent to the PTO's central fax number, 571-273-8300, except for (a) corrected filing receipt papers, (b) responses to a requirement to file missing parts of a patent application, (c) PCT papers, (d) issue fee transmittals, (e) express abandonments, (f) electronic business center communications, (g) assignments, (h) reexamination and interference papers, (i) communications to the PTO's general counsel and solicitor, (j) communications to Licensing and Review, and (k) Petitions to withdraw an application from issue.
- If you need help with electronic filing, call the PTO's Electronic Business Center at 866-217-9197 from 6 a.m. to midnight Eastern time.

# **Quick-Reference Timing Chart**

The following is a summary of some of the more important timing intervals that apply in intangible property law. This list is not intended to be comprehensive, and certain exceptions may be applicable, so check the pertinent parts of this book, or with a patent attorney, if you have a special situation or need more precise advice.

From the date of first publication, offer of sale, sale, or public or commercial use (excluding experimental use) of anything embodying an invention, one must file a U.S. utility, design, or plant patent application within **1 year**.

From the date of filing a PPA, to get the benefit of its filing date, one must file a utility patent application and corresponding foreign applications within **1 year**.

To preserve foreign-filing rights in Convention Countries, one must not sell or publicly disclose details of an invention until **after U.S. filing date**.

To preserve foreign-filing rights in Non-Convention Countries (NCCs), one must not publicly disclose or sell invention until **after filing date in NCC**.

From the PTO's mailing date, unless an extension is purchased, or unless a shorter date is set, one must file a response to most Office Actions within **3 months**.

From the PTO's mailing date of a Notice of Allowance, one must pay the issue fee within a nonextendable period of **3 months.** 

The maximum statutory time to reply to an Office Action, provided extensions are bought, is **6 months**.

Unless a Nonpublication Request has been filed, or unless it has issued or is abandoned, every patent application is published **18 months after filing.** 

The full term of a utility or plant patent is measured from the filing date of its patent application, or from any earlier domestic nonprovisional (regular) application from which it claims priority, and is **20 years, plus any adjustment** (extension) granted by the PTO. The full term of a design patent is measured from the issue date and is **14 years.** 

From the date of issue (grant) the issue fee will keep a utility patent in force for the first **4 years**.

From the issue date of a patent, the patentee must file a reissue application that attempts to broaden the claims within **2 years.** 

From the issue date of a patent, an applicant in a pending application who wants to get into interference with the patent must copy the patent's claims in their application within **1 year**.

Timely payment of Maintenance Fee I (between year 3.0 and 3.5, or 3.5 and 4.0 with late charge) will keep a utility patent in force for another **4 years**.

Timely payment of Maintenance Fee II (between year 7.0 and 7.5, or 7.5 and 8.0 with late charge) will keep a utility patent in force for another **4 years**.

Timely payment of Maintenance Fee III (between year 11.0 and 11.5, or 11.5 and 12.0 with late charge) will keep a utility patent in force until expiration, which occurs **20** years after filing.

For works not made for hire, the copyright term is **author's** life + 70 years.

For works made for hire, the copyright term is the shorter of **95** years from publication or **120** years from creation.

To get statutory damages and attorney fees, one must apply to register a copyright before infringement begins or within **3 months of publication.** 

A California state trademark registration lasts for 10 years.

A U.S. (federal) trademark registration lasts for 10 years.

State and U.S. trademark registrations can be renewed in perpetuity.

If kept secret, and provided it's not discovered independently, a trade secret will be enforceable against those who discover it illegally **in perpetuity**.

Unless a foreign filing license has been granted on your filing receipt, after filing a U.S. patent application, before foreign filing a patent application, you must wait **6 months**.

From the U.S. filing date (priority date), to obtain priority of a utility patent application, one must file a foreign Convention application (PCT, EPO, or industrial countries) within **1 year**.

From the U.S. filing date (priority date), to obtain priority of a design patent application, one must file a foreign

Convention application (PCT, EPO, or industrial countries) within **6 months.** 

One must file a foreign Non-Convention application (most nonindustrial countries) **before invention becomes publicly known.** 

From the U.S. filing date, after filing a PCT application, if a patent in a foreign jurisdiction is desired, one must file abroad within **30 months.** 

From the U.S. filing date, after filing a PCT application, if examination in the USPTO or the European Patent Office is desired (Chapter II), one must file a request within **22** months or **3** months from search report.

#### APPENDIX

# **Tear-Out Forms**

Nondisclosure AgreementForm 3-1
Invention DisclosureForm 3-2
Provisional Patent Application Cover LetterForm 3-3
Application Data Sheet—PTO SB/14Form 3-4
Positive and Negative Factors EvaluationForm 4-1
Positive and Negative Factors SummaryForm 4-2
Consultant's Work AgreementForm 4-3
Searcher's WorksheetForm 6-1
Drawing Reference Numerals WorksheetForm 8-1
Declaration for Utility or Design Patent ApplicationForm 10-1A
Patent Application Declaration (Supplemental Sheet)Form 10-1B
Utility Patent Application TransmittalForm 10-2
Fee TransmittalForm 10-3
Credit Card Payment FormForm 10-4
Information Disclosure Statement Cover LetterForm 10-5
Information Disclosure Statement by ApplicantForm 10-6 (A and B)
Nonpublication RequestForm 10-7
Request Under MPEP 707.07(j)Form 10-8
Petition to Make SpecialForm 10-9
Design Patent ApplicationForm 10-10

# 

Form numbers indicate the chapters in which the forms are discussed; for example, Form 10-7 is discussed in Chapter 10. Some of these forms differ from the corresponding PTO versions due to the fact that I have simplified them and added warnings. However, both versions are perfectly acceptable. The PTO forms also have a Burden-Hour Statement, which you need not include on any forms you send to the PTO. The tear-out versions of these forms are 8" wide but may be used for PTO purposes if you copy them on to 8.5"-wide paper. (Place a white backing over the form to avoid a black edge on the side.) All papers submitted to the PTO should have writing on one side of the sheet only.

### **Nondisclosure Agreement**

1. Parties. This Disclosure Agreement (the "Agreement") is entered into by and between \_\_\_\_\_

(	("Disclosing Party"),
and	("Receiving Party"),
for the purpose of preventing the unauthorized disclosure of Confidential Information (as	defined below).

The parties agree to enter into a confidential relationship with respect to the disclosure of certain proprietary and confidential information ("Confidential Information").

2. Definition of Confidential Information. For purposes of this Agreement, "Confidential Information" shall include the following: \_\_\_\_\_\_

"Confidential Information" shall also include all information or material, written or oral, that has or could have commercial value or other utility in the business in which Disclosing Party is engaged.

[Receiving Party should check the box and initial the appropriate choice, below.]

**Receiving Party:** 

- □ has received the above Confidential Information from Disclosing Party (\_\_\_\_\_).
- □ understands that Disclosing Party will immediately send the above Confidential Information to Receiving Party upon Disclosing Party's receipt, from Receiving Party, of a signed copy of this Agreement (\_\_\_\_\_\_).
- will show the above materials to Receiving Party on \_\_\_\_\_\_ (date) but will keep such Confidential Information in Disclosing Party's possession (\_\_\_\_\_).
- **3.** Loan of Tangible Copies of Confidential Information. In the event that Disclosing Party furnishes physical or tangible copies of any of the Confidential Information to Receiving Party, Receiving Party acknowledges and agrees that these materials are furnished under the following conditions: (a) these materials are loaned to Receiving Party solely for purposes of evaluation and review; (b) these materials shall be treated consistent with the Receiving Party's obligation for Confidential Information under this Agreement; (c) Receiving Party may not copy or otherwise duplicate these materials; and (d) Receiving Party shall return to Disclosing Party any and all such material (including but not limited to records, notes, and other written, printed, or tangible materials) in its possession pertaining to Confidential Information immediately if Disclosing Party requests it in writing.
- 4. Exclusions From Confidential Information. Receiving Party's obligations under this Agreement do not extend to information that Receiving Party can show was: (a) publicly known at the time of disclosure or subsequently becomes publicly known through no fault of the Receiving Party; (b) discovered or created by the Receiving Party before disclosure by Disclosing Party; (c) learned by the Receiving Party through legitimate means other than from the Disclosing Party or Disclosing Party's representatives; or (d) disclosed by Receiving Party with Disclosing Party's prior written approval.
- 5. Obligations of Receiving Party. Receiving Party shall hold and maintain the Confidential Information in strictest confidence for the sole and exclusive benefit of the Disclosing Party. Receiving Party shall carefully restrict access to Confidential Information to employees, contractors, and third parties as is reasonably required and shall require those persons to sign nondisclosure restrictions at least as protective as those in this Agreement. Receiving Party shall not, without prior written approval of Disclosing Party, use for

Receiving Party's own benefit, publish, copy, or otherwise disclose to others, or permit the use by others for their benefit or to the detriment of Disclosing Party, any Confidential Information.

- 6. Time Periods. The nondisclosure provisions of this Agreement shall survive the termination of this Agreement and Receiving Party's duty to hold Confidential Information in confidence shall remain in effect until the Confidential Information no longer qualifies as a trade secret or until Disclosing Party sends Receiving Party written notice releasing Receiving Party from this Agreement, whichever occurs first.
- 7. Miscellaneous. Nothing contained in this Agreement shall be deemed to constitute either party a partner, joint venturer, or employee of the other party for any purpose. If a court finds any provision of this Agreement invalid or unenforceable, the remainder of this Agreement shall be interpreted so as best to effect the intent of the parties. This Agreement expresses the complete understanding of the parties with respect to the subject matter and supersedes all prior proposals, agreements, representations, and understandings. This Agreement may not be amended except in a writing signed by both parties. This Agreement shall not be a waiver of prior or subsequent rights. This Agreement and each party's obligations shall be binding on the representatives, assigns, and successors of such party. Each party has signed this Agreement through its authorized representative.

Receiving Party:		
(Print Name	of Organization or Individual)	
By:(Signature)	Date:	_//
(Print Name and	l Title, if any)	
Disclosing Party:(Print Nam	e of Organization or Individual)	
	-	
By:(Signature)	Date:	_//
(Print Name and	l Title, if any)	
OTHER PERSONS WITHIN RECEIVING PARTY'S ORGANI INFORMATION:	ZATION OBTAINING ACCESS TO C	CONFIDENTIAL
Signature:	Date:	_//
Print Name:		
Signature:	Date:	_//
Print Name:		
Signature:	Date:	_//
Print Name:		

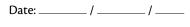
### **Invention Disclosure**

Sheet	of
-------	----

Inventor(s):		
Address(es):	 	
Title of Invention:		

To record **Conception**, describe: 1. Circumstances of conception, 2. Purposes and advantages of invention, 3. Description, 4. Sketches, 5. Operation, 6. Ramifications, 7. Possible novel features, and 8. Closest known prior art. To record **Building and Testing**, describe: 1. Any previous disclosure of conception, 2. Construction, 3. Ramifications, 4. Operation and Tests, and 5. Test results. Include sketches and photos, where possible. Continue on additional identical copies of this sheet if necessary; inventors and witnesses should sign all sheets.

								 D	ate: _		/	_/_
entor(	(s):	 	 	 	 	 	 	 D	ate: _		/	_/_



Date: \_\_\_\_\_ / \_\_\_\_ / \_\_\_\_

## In the United States Patent and Trademark Office

Mailed 20\_\_\_

Mail Stop Provisional Patent Application Commissioner for Patents P.O. Box 1450 Alexandria, VA 22313-1450

Sir:

Please file the enclosed Provisional Patent Application (PPA) papers listed below under 37 C.F.R. § 1.53(b)(2).

Each of the undersigned understands:

- A. This PPA is not a substitute for a Regular Patent Application (RPA), cannot get into interference with an RPA of another person, cannot be amended, will not be published, cannot claim any foreign priority, and will not mature into a patent;
- B. If an RPA referring to this PPA is not filed within one year of the filing date of this PPA, this PPA will be worthless and will be destroyed;
- C. Any desired foreign Convention applications (including PCT applications) based upon this PPA *must* be filed within one year of the filing date of this PPA in order to obtain benefit of the filing date of such PPA.
- D. This PPA *must* contain a written description of the invention, and of the manner and process of making and using it, in such full, clear, concise, and exact terms as to enable any person skilled in the art to which it pertains, or with which it is most nearly connected, to make and use the same, and shall set forth the best mode contemplated by the inventor of carrying out his invention. 35 U.S.C. § 112, § 1. Otherwise this PPA will be worthless.
- E. Any RPA will be entitled to claim the benefit of this PPA only if such RPA names at least one inventor of this PPA and this PPA discloses such inventor's invention, as claimed in at least one claim of the RPA, in the matter provided in Item D above.

Inventor # 1, Name:	
Legal Residence:	
Inventor # 2, Name:	
Legal Residence:	
Title of Invention:	
Specification, sheets:	Drawing(s), sheets:
$\Box$ Check or Credit Card Payment (use PTO-2038) for \$_	for
□ small entity □ large entity filing fee	
Return Receipt Postcard Addressed to Inventor # 1	
Return Receipt Postcard Addressed to Inventor # 2.	
Application Data Sheet (optional).	
Very respectfully,	
Signature of Inventor # 1	Signature of Inventor # 2
Print Name of Inventor # 1	Print Name of Inventor # 2
Telephone Number of Inventor # 1	Telephone Number of Inventor # 2
Address (Send Correspondence Here)	Address
Express Mail Label #	; Date of Deposit 20
	, but of Deposit 20
NOLO	

Under the Paperwork Reduction Act of 1995, no persons are required to respond to a collection of information unless it contains a valid OMB control number.

Application Data Sheet 37 CFR 1.76	Attorney Docket Number	
Application Data Sheet 37 Cr R 1.70	Application Number	

**Title of Invention** 

The application data sheet is part of the provisional or nonprovisional application for which it is being submitted. The following form contains the bibliographic data arranged in a format specified by the United States Patent and Trademark Office as outlined in 37 CFR 1.76. This document may be completed electronically and submitted to the Office in electronic format using the Electronic Filing System (EFS) or the document may be printed and included in a paper filed application.

# Secrecy Order 37 CFR 5.2

Portions or all of the application associated with this Application Data Sheet may fall under a Secrecy Order pursuant to 37 CFR 5.2 (Paper filers only. Applications that fall under Secrecy Order may not be filed electronically.)

## **Applicant Information:**

Applic	ant								Remove	
Applic	ant Authority $ullet$ Ir	nventor OL	egal	Representative u	nder 35	U.S.C. 11	7 OPar	ty of Ir	nterest under 35 U.S.	C. 118
			the	authority to file f	or the pa	atent on I	behalf of the	inven	tor, the inventor is:	j.
Prefix	Given Name			Middle Name			Family Na	me		Suffix
Resid	ence Information	(Select One)	$\odot$	) US Residency	() N	on US Res	sidency 🔿	Activ	e US Military Service	
City			St	ate/Province		Countr	y of Reside	nce		
City			Co	ountry Of Resid	lencei					
Active	Military Service in	n				7.				
Citizer	nship under 37 CF	R 1.41(b)								
Mailin	g Address of App	licant:								
Addre	ss 1									
Addre	ss 2									
City					Stat	te/Provir	nce			
Postal	Code			C	ountry					
If the re	epresentative for th	e inventor is a	an C	Drganization che	ck here.					
Organ	ization Name									
Prefix	Given Name			Middle Name			Family Na	me		Suffix
						Ĵ				
Reside	ence Information	of the Invento	or's	Representative	):					
Reside	ence Information (	Select One)	$\odot$	US Residency	() N	on US Re	sidency 🔘	Activ	e US Military Service	
City			St	ate/Province		Countr	y of Reside	ncė		
City			Co	ountry Of Resid	lencei					
Active	Military Service in	n								
Citizer	nship under 37 CF	R 1.41(b)i								
Mailing	g Address of the I	nventor's Re	pre	sentative:						
Addre	ss 1									
Addre	ee 2									

Add

Under the Paperwork Reduction Act of 1995, no persons are required to respond to a collection of information unless it contains a valid OMB control number.

Application Da	ta Sheet 37 CFR 1.76	Attorney Docket Number	
Application Da		Application Number	
Title of Invention			
City		State/Province	
Postal Code		Country	

All Inventors Must Be	Listed - Additional Inventor I	nformation	blocks n	may be
generated within this for	m by selecting the Add button.			

# **Correspondence Information:**

Enter either Customer Number or com For further information see 37 CFR 1.3		section below.	
An Address is being provided for	the correspondence Information of this	application.	
Customer Number			
Name 1	Name 2		
Address 1			
Address 2			
City	State/Province		
Countryi	Postal Code		
Phone Number	Fax Number		
Email Address	·	Add Email	Remove Email

## **Application Information:**

Title of the Invention	
Attorney Docket Number	Small Entity Status Claimed
Application Type	
Subject Matter	
Suggested Class (if any)	Sub Class (if any)
Suggested Technology Center (if any)	
Total Number of Drawing Sheets (if any)	Suggested Figure for Publication (if any)
Plant Submissions Only:	
Latin Name	Variety Denomination Name
	· · · · · · · · · · · · · · · · · · ·

## Publication Information:

Request Early Publication (Fee required at time of Request 37 CFR 1.219)

Request Not to Publish. I hereby request that the attached application not be published under 35 U.S. C. 122(b) and certify that the invention disclosed in the attached application has not and will not be the subject of an application filed in another country, or under a multilateral international agreement, that requires publication at eighteen months after filing.

# **Representative Information:**

Under the Paperwork Reduction Act of 1995, no persons are required to respond to a collection of information unless it contains a valid OMB control number.

Applicatio	n Data Si	neet 37 CFR 1	1 76 A	ttorney Docl	ket Number		
Applicatio	on Data Si	leet 37 CFK	A	pplication N	umber		
Title of Inven	tion				÷		
this information Enter either	n in the Appli Customer	cation Data Sheet Number or	does not o complete	the Repr	ower of attorney in t	r of attorney in the app the application (see 37 CF e section below. If ring processing.	FR 1.32).
Please Selec	t One:	Customer N	lumber	🔿 US Pa	tent Practitioner	C Limited Recognition	on (37 CFR 11.9)
Customer Nu	umber						
Prefix	Given N	ame l	Middle Na	ame	Family Name	Suffix	Remove
Registration	Number						
Prefix	Given N	ame	Middle Na	ame	Family Name	Suffix	Remove
-							
	Number						

# **Domestic Benefit/National Stage Information:**

Prior Application	on Status					Rem	nove
Application N	umber	Conti	inuity Type	Prior Application Nur	nber	Filing Dat	e (YYYY-MM-DD)
Application Number	Contir	nuity Type	Prior Application Number	Filing Date (YYYY-MM-DD)	Pate	ent Number	Issue Date (YYYY-MM-DD)

# **Foreign Priority Information:**

This section allows for the applicant to claim benefit of foreign priority and to identify any prior foreign application for which priority is
not claimed. Providing this information in the application data sheet constitutes the claim for priority as required by 35 U.S.C. 119(b) and 27 CEP 1 55(a)
and 37 CFR 1.55(a).

		R	emove
Application Number	Country <sup>i</sup>	Parent Filing Date (YYYY-MM-DD)	Priority Claimed
			⊙ Yes ⊖ No
Additional Foreign Priority Data Add button.	may be generated wit	hin this form by selecting the	Add

## **Assignee Information:**

Providing this information in the application data sheet does not substitute for compliance with any requirement of part 3 of Title 37 of the CFR to have an assignment recorded in the Office.

Assignee

Remove

PTO/SB/14 (11-08) Approved for use through 09/30/2010. OMB 0651-0032 U.S. Patent and Trademark Office; U.S. DEPARTMENT OF COMMERCE

Under the Paperwork Reduction Act of 1995, no persons are required to respond to a collection of information unless it contains a valid OMB control number.

Application Data Sheet 37 CFR 1.76		Attorney Docket Number	er	
Application Data	Sheet 3/ CFK 1.70	Application Number		
Title of Invention				
If the Assignee is an C	Organization check here.			
Organization Name				
Prefix	Given Name	Middle Name	Family Name	Suffix
Mailing Address Info	ormation:			
Address 1				
Address 2				
City		State/Pro	ovince	
Country		Postal Code		
Phone Number		Fax Num	iber	
Email Address				
Additional Assignee E button.	Data may be generated v	vithin this form by selecti	ng the Add	Add
Signature				

## Signature:

A signature of the applicant or representative is required in accordance with 37 CFR 1.33 and 10.18. Please see 37 CFR 1.4(d) for the form of the signature.				
Signature		Date (YYYY-MM-DD)		
First Name	Last Name	Registration Number		

This collection of information is required by 37 CFR 1.76. The information is required to obtain or retain a benefit by the public which is to file (and by the USPTO to process) an application. Confidentiality is governed by 35 U.S.C. 122 and 37 CFR 1.14. This collection is estimated to take 23 minutes to complete, including gathering, preparing, and submitting the completed application data sheet form to the USPTO. Time will vary depending upon the individual case. Any comments on the amount of time you require to complete this form and/or suggestions for reducing this burden, should be sent to the Chief Information Officer, U.S. Patent and Trademark Office, U.S. Department of Commerce, P.O. Box 1450, Alexandria, VA 22313-1450. DO NOT SEND FEES OR COMPLETED FORMS TO THIS ADDRESS. SEND TO: Commissioner for Patents, P.O. Box 1450, Alexandria, VA 22313-1450.

# Positive and Negative Factors Evaluation

Inventor(s): \_\_\_\_\_\_ Invention: \_\_\_\_\_

Factor	Weight (–100 to +100)	Factor	Weight (–100 to +10
1. Cost		33. Related Product Addability	
2. Weight		34. Satisfies Existing Need	
3. Size		35. Legality	
4. Safety/Health		36. Operability	
5. Speed		37. Development	
6. Ease of Use		38. Profitability	
7. Ease of Production		39. Obsolescence	
3. Durability		40. Incompatibility	
9. Repairability		41. Product Liability Risk	
). Novelty		42. Market Dependence	
1. Convenience/Social Benefit/		43. Difficulty of Distribution	. <u> </u>
Mechanization		44. Service Requirements	
2. Reliability		45. New Tooling Required	
3. Ecology		46. Inertia Must Be Overcome	
4. Salability		47. Too Advanced Technically	
6. Appearance		48. Substantial Learning Required	
5. Viewability		49. Difficult to Promote	
7. Precision		50. Lack of Market	
8. Noise		51. Crowded Field	
). Odor		52. Commodities	
). Taste		53. Combination Products	
I. Market Size		54. Entrenched Competition	
2. Trend of Demand		55. Instant Anachronism	
<ol> <li>Seasonal Demand</li> </ol>		56. Prototype Availability	
i. Difficulty of Market Penetration		57. Broad Patent Coverage Available	
5. Potential Competition		58. High Sales Anticipated	
5. Quality		59. Visibility of Invention in	
7. Excitement		Final Product	
3. Markup		60. Ease of Packaging	
<ol> <li>Inferior Performance</li> </ol>		61. Youth Market	
). "Sexy" Packaging		62. Part of a Current Fad	
1. Miscellaneous		63. Will Contingent Fee Litigator	
2. Long Life Cycle		Take Case?	
		Total	
gned:		Date:	
Inven	tor(s)		

# Positive and Negative Factors Summary

Inventor(s):		Invention:		
List Factors With Positive Values	Weight	List Factors With Negative Values	Weight	
Positive Total NET (Positive Total less Negative Total):		Negative Total		
Signed: Inventor(s)		Date:		

## Consultant's Work Agreement

1. Parties: This Work Agreement is made between the following parties:

	Name(s):
	Address(es):
	(hereinafter Contractor), and
	Name(s):
	Address(es):
	(hereinafter Consultant).
2.	Name of Project:
3.	Work to Be Performed by Consultant:
4.	Work/Payment Schedule:
5.	Date: This Agreement shall be effective as of the latter date below written.
6.	<b>Recitals:</b> Contractor has one or more ideas relating to the above project and desires to have such project
	developed more completely, as specified in the above statement of Work. Consultant has certain skills
	desired by Contractor relating to performance of the above Work.
7.	Performance: Consultant will perform the above work for Contractor, in accordance with the above-
	scheduled Work/Payment Schedule, and Contractor will make the above scheduled payments to Consultant.
	Any changes to the Work to Be Performed or the Work/Payment Schedule shall be described in a writing
	referring to this Agreement and signed and dated by both parties. Time is of the essence of this Agreement,
	and if Consultant fails to perform according to the above work schedule, Contractor may (a) void this
	agreement and pay Consultant 50% of what would otherwise be due, or (b) require that Consultant pay
_	Contractor a penalty of \$ per day.
8.	Intellectual Property: All intellectual property, including trademarks, writings, information, trade secrets,
	inventions, discoveries, or improvements, whether or not registrable or patentable, which are conceived,
	constructed, or written by Consultant and arise out of or are related to work and services performed under
	this agreement, are, or shall become and remain, the sole and exclusive property of Contractor, whether or
••	not such intellectual property is conceived during the time such work and services are performed or billed.
9A.	<b>Protection of Intellectual Property:</b> Contractor and Consultant recognize that under U.S. patent laws,
	all patent applications must be filed in the name of the true and actual inventor(s) of the subject matter sought to be patented. Thus if Consultant makes any patentable inventions relating to the above project,
	Consultant agrees to be named as an applicant in any U.S. patent application(s) filed on such invention(s).
0.0	Actual ownership of such patent applications shall be governed by clause 8.
ΫВ.	<b>Disclosure:</b> Consultant shall promptly disclose to Contractor in writing all information pertaining to any intellectual property generated or consultant by Consultant under this Agreement. Consultant berefy
	intellectual property generated or conceived by Consultant under this Agreement. Consultant hereby

assigns and agrees to assign all of Consultant's rights to such intellectual property, including patent rights and foreign priority rights. Consultant hereby expressly agrees, without further charge for time, to do all things and sign all documents deemed by Contractor to be necessary or appropriate to invest in intellectual property, including obtaining for and vesting in Contractor all U.S. and foreign patents and patent applications which Contractor desires to obtain to cover such intellectual property, provided that Contractor shall bear all expenses relating thereto. All reasonable local travel time and expenses shall be borne by Consultant.

- 10. Trade Secrets: Consultant recognizes that all information relating to the above Project disclosed to Consultant by Contractor, and all information generated by Consultant in the performance of the above Work, is a valuable trade secret of Contractor and Consultant shall treat all such information as strictly confidential, during and after the performance of Work under this Agreement. Specifically Consultant shall not reveal, publish, or communicate any such information to anyone other than Contractor, and shall safeguard all such information from access to anyone other than Contractor, except upon the express written authorization of Contractor. This clause shall not apply to any information which Consultant can document in writing is presently in or enters the public domain from a bona fide source other than Consultant.
- **11. Return of Property:** Consultant agrees to return all written materials and objects received from Contractor, to deliver to Contractor all objects and a copy (and all copies and originals if requested by Contractor) of all written materials resulting from or relating to work performed under this Agreement, and not to deliver to any person, organization, or publisher, or cause to be published, any such written material without prior written authorization.
- 12. Conflicts of Interest: Consultant recognizes a fiduciary obligation to Contractor arising out of the work and services performed under this agreement. Accordingly, Consultant will not offer services to or perform services for any competitor, potential or actual, of Contractor for the above Project. Consultant will not perform any other acts which may result in any conflict of interest by Consultant, during and after the term of this Agreement.

[Check one]

- Consultant represents to Contractor that prior to this agreement, Consultant has not made and does not own any inventions relating to the above Project.
- □ Consultant has made or does own inventions relating to this Project and has provided a list of such inventions on a separate sheet incorporated in this Agreement by reference.
- **13. Mediation and Arbitration:** If any dispute arises under this Agreement, the parties shall negotiate in good faith to settle such dispute. If the parties cannot resolve such dispute themselves, then either party may submit the dispute to mediation by a mediator approved by both parties. If the parties cannot agree to any mediator, or if either party does not wish to abide by any decision of the mediator, they shall submit the dispute to arbitration by any mutually acceptable arbitrator, or the American Arbitration Association (AAA). If the AAA is selected, the arbitration shall take place under the auspices of the nearest branch of such to both parties. The costs of the arbitration proceeding shall be borne according to the decision of the arbitrator, who may apportion costs equally, or in accordance with any finding of fault or lack of good faith of either party. The arbitrator's award shall be nonappealable and enforceable in any court of competent jurisdiction.
- 14. Governing Law: This Agreement shall be governed by and interpreted under and according to the laws of the State of \_\_\_\_\_\_.
- **15. Signatures:** The parties have indicated their agreement to all of the above terms by signing this Agreement on the respective dates below indicated. Each party has received an original signed copy hereof.

Contractor:	Date:
Consultant:	Date:

### Searcher's Worksheet

Sheet \_\_\_\_\_ of \_\_\_\_\_ Inventor(s): \_\_\_\_\_\_ Invention Description (use keywords and variations): \_\_\_\_\_\_\_

## **Selected Search Classifications**

Class/Sub	Description	Checked	Comments

## Patents (and Other References) Thought Relevant

Patent # or Title	Name or Country	Date	Class/Sub	Comment
		·		
Searcher:				Date:

## **Drawing Reference Numerals Worksheet**

	PART NAME		PART NAME
10		84	
12		86	
14		88	
16			
18			
20			
40			
58 60			
70			
76			
82		156	

#### Doc Code: Oath Document Description: Oath or declaration filed

#### PTO/SB/01 (04-09) Approved for use through 09/30/2010. OMB 0651-0032 U.S. Patent and Trademark Office; U.S. DEPARTMENT OF COMMERCE

Under the Paperwork Reduction Act of 1995, no persons are required to respond to a collection of information unless it contains a valid OMB control number.

and the second se					
DECLARATION FOR UTILITY OR	Attorney Docket Number				
DESIGN PATENT APPLICATION	First Named Inventor				
(37 CFR 1.63)	COMPLETE IF KNOWN				
Deducation	Application Number				
Submitted OD Submitted After Initial	Filing Date				
Filing (37 CFR 1.16(f))	Art Unit				
required)	Examiner Name				
	I hereby declare that: (1) Each inventor's residence, mailing address, and citizenship are as stated below next to their name; and (2) I believe the inventor(s) named below to be the original and first inventor(s) of the subject matter which is claimed and for which a patent is sought on the invention titled:				
the application of which					
is attached hereto					
OR					
was filed on (MM/DD/YYYY)as	United States Application Number or PCT International				
Application Numberand was amended on (MM/DD/YYYY)(if applicable).					
I hereby state that I have reviewed and understand the contents of the above identified application, including the claims, as amended by any amendment specifically referred to above.					
I acknowledge the duty to disclose information which is material to patentability as defined in 37 CFR 1.56, including for continuation-in-part applications, material information which became available between the filing date of the prior application and the national or PCT international filing date of the continuation-in-part application.					
Authorization To Permit Access To Application by Par	ticipating Offices				
If checked, the undersigned hereby grants the USPTO authority to provide the European Patent Office (EPO), the Japan Patent Office (JPO), the Korean Intellectual Property Office (KIPO), the World Intellectual Property Office (WIPO), and any other intellectual property offices in which a foreign application claiming priority to the above-identified patent application is filed access to the above-identified patent application. See 37 CFR 1.14(c) and (h). This box should not be checked if the applicant does not wish the EPO, JPO, KIPO, WIPO, or other intellectual property office in which a foreign application claiming priority to the above-identified patent application claiming priority to the above-identified patent application is filed to have access to the above-identified patent application.					
In accordance with 37 CFR 1.14(h)(3), access will be provided to a copy of the above-identified patent application with respect to: 1) the above-identified patent application-as-filed; 2) any foreign application to which the above-identified patent application claims priority under 35 U.S.C. 119(a)-(d) if a copy of the foreign application that satisfies the certified copy requirement of 37 CFR 1.55 has been filed in the above-identified patent application; and 3) any U.S. application-as-filed from which benefit is sought in the above-identified patent application.					
Permit Access to Application by Participating Offices.					
[Page 1 of 3] This collection of information is required by 35 U.S.C. 115 and 37 CFR 1.63. The information is required to obtain or retain a benefit by the public which is to file (and by the USPTO to process) an application. Confidentiality is governed by 35 U.S.C. 122 and 37 CFR 1.11 and 1.14. This collection is estimated to take 21 minutes to complete, including gathering, preparing, and submitting the completed application form to the USPTO. Time will vary depending upon the individual case. Any comments on the amount of time you require to complete this form and/or suggestions for reducing this burden, should be sent to the Chief Information Officer, U.S. Patent and Trademark Office, U.S. Department of Commerce, P.O. Box 1450, Alexandria, VA 22313-1450. DO NOT SEND FEES OR COMPLETED FORMS TO THIS ADDRESS. SEND TO: Commissioner for Patents, P.O. Box 1450, Alexandria, VA 22313-1450.					

# **DECLARATION** — Utility or Design Patent Application

#### **Claim of Foreign Priority Benefits**

I hereby claim foreign priority benefits under 35 U.S.C. 119(a)-(d) or (f), or 365(b) of any foreign application(s) for patent, inventor's or plant breeder's rights certificate(s), or 365(a) of any PCT international application which designated at least one country other than the United States of America, listed below and have also identified below, by checking the box, any foreign application for patent, inventor's or plant breeder's rights certificate(s), or any PCT international application having a filing date before that of the application on which priority is claimed.

Prior Foreign Application Number(s)	Country	Foreign Filing Date (MM/DD/YYYY)	Priority Not Claimed	Certified Copy Attached? YES NO	
Number(s)	-				
Additional foreign application number(s) are listed on a supplemental priority data sheet PTO/SB/02B attached hereto.					

[Page 2 of 3]

DECLARAT	DECLARATION — Utility or Design Patent Application							
Direct all The address correspondence to:	with		OR	Correspondence address below				
Name								
Address								
City		State		Zip				
Country	Telephone	1	Email					
		WARNING:						
Petitioner/applicant is cautioned to avoid submitting personal information in documents filed in a patent application that may contribute to identity theft. Personal information such as social security numbers, bank account numbers, or credit card numbers (other than a check or credit card authorization form PTO-2038 submitted for payment purposes) is never required by the USPTO to support a petition or an application. If this type of personal information is included in documents submitted to the USPTO, petitioners/applicants should consider redacting such personal information is available to the public after publication of the application (unless a non-publication request in compliance with 37 CFR 1.213(a) is made in the application) or issuance of a patent. Furthermore, the record from an abandoned application may also be available to the public if the application is referenced in a published application or an issued patent (see 37 CFR 1.14). Checks and credit card authorization forms PTO-2038 submitted for payment purposes are not retained in the application file and therefore are not publicly available. Petitioner/applicant is advised that documents which form the record of a patent application (such as the PTO/SB/01) are placed into the Privacy Act system of records DEPARTMENT OF COMMERCE, COMMERCE-PAT-7, System name: <i>Patent Application Files</i> . Documents not retained in an application file (such as the PTO-2038) are placed into the Privacy Act system of COMMERCE/PAT-TM-10, System name: <i>Deposit Accounts and Electronic Funds Transfer Profiles</i> .								
NAME OF SOLE OR FIRST INVEN	TOR:	A petition has been filed for this unsigned inventor						
Given Name (first and middle [if any])		Family Name or Su	ırname					
Inventor's Signature		Da	ite					
Residence: City State		Country		Citizenship				
Mailing Address								
City State		Zip		Country				
Additional inventors or a legal representation	ative are being nam	ned on the sup	plemental sheet(s) P	PTO/SB/02A or 02LR attached hereto				

[Page 3 of 3]

PTO/SB/02A (07-07) Approved for use through 06/30/2010. OMB 0651-0032 U.S. Patent and Trademark Office; U.S. DEPARTMENT OF COMMERCE

Under the Paperwork Reduction Act of 199	<ol><li>no persons are required to respond to a c</li></ol>	collection of information u	unless it contains a v	alid OMB control numb

Under the Paperwork Reduction Act of 1995, no person	ns are required to re			of information unless it cont INVENTOR(S)	ains a va	alid OMB control number.
DECLARATION		Supplemen				
					Pag	e of
Name of Additional Joint Inventor, if any	y:	A peti	tion h	nas been filed for this ur	nsigned	inventor
Given Name (first and middle (if any)	)	Family Nam	e or S	Surname		
Inventor's Signature					Date	
Residence: City	State		Cour	ntrv	Citize	nship
					011120	
Mailing Address						
~						
City	State			Zip	Count	ry
Name of Additional Joint Inventor, if any	y:	A peti	tion h	nas been filed for this ur	nsigned	inventor
Given Name (first and middle (if any)	)			Family Name or Se	urname	
Inventor's Signature					Date	
Residence: City	State			Country		Citizenship
Mailing Address						
Maning / Marcoo						
City	State			Zip	Count	ry
Name of Additional Joint Inventor, if any	y:	A peti	tion h	nas been filed for this ur	nsigned	inventor
Given Name (first and middle (if any))		Family Name or Surname				
				,		
Inventor's Signature					Date	
Residence: City	State			Country		Citizenship
<b>-</b>						
Mailing Address						
City	State			Zip	Count	
This collection of information is required by 35 U.S.C. 115 a		e information is	requir			

(and by the USPTO to process) an application. Confidentiality is governed by 35 U.S.C. 122 and 37 CFR 1.11 and 1.14. This collection is estimated to take 21 minutes to complete, including gathering, preparing, and submitting the completed application form to the USPTO. Time will vary depending upon the individual case. Any comments on the amount of time you require to complete this form and/or suggestions for reducing this burden, should be sent to the Chief Information Officer, U.S. Patent and Trademark Office, U.S. Department of Commerce, P.O. Box 1450, Alexandria, VA 22313-1450. DO NOT SEND FEES OR COMPLETED FORMS TO THIS ADDRESS. SEND TO: Commissioner for Patents, P.O. Box 1450, Alexandria, VA 22313-1450.

PTO/SB/05 (08-08) Approved for use through 06/30/2010. OMB 0651-0032 rademark Office. U.S. DEPARTMENT OF COMMERCE U.S. Patent and

Under the F	Paperwork Reduction Act of 1995, no persons are requ	uired to re				a valid OMB control number	
(	UTILITY		Attorney Docket No.				
F	PATENT APPLICATION		First Inventor				
	TRANSMITTAL		Title				
(Only for i	new nonprovisional applications under 37 CFR 1.53(b)	))	Express Mail Label No.				
See MPEP o	APPLICATION ELEMENTS chapter 600 concerning utility patent application conte	nts.	ADDRESS TO:	Ρ.	ommissioner fe O. Box 1450 exandria VA 2		
1. Eee Tra	ansmittal Form (e.g., PTO/SB/17)		ACCOMPA	NYIN	G APPLICA	TION PARTS	
	ant claims small entity status. 7 CFR 1.27.		9. Assignment	Paper	rs (cover sheet	& document(s))	
3. Specifi Both the (For info	cication [Total Pages e claims and abstract must start on a new page mration on the preferred arrangement, see MPEP 608.01(a)) ng(s) (35 U.S.C. 113) [Total Sheets	.]	Name of As	-			
5. Oath or Deo a Ne b A c (for		]	10. 37 CFR 3.73( (when there 11. English Tran	is an		Power of Attorney f applicable)	
	Signed statement attached deleting inventor(s) name in the prior application, see 37 CFR 1.63(d)(2) and 1.33(b).				sure Statemer itations attache	nt (PTO/SB/08 or PTO-1449 d	
6. Application Data Sheet. See 37 CFR 1.76			13. Preliminary Amendment				
7. CD-ROM or CD-R in duplicate, large table or Computer Program ( <i>Appendix</i> ) Landscape Table on CD			14.  Return Receipt Postcard (MPEP 503) (Should be specifically itemized)				
<ol> <li>Nucleotide and/or Amino Acid Sequence Submission (if applicable, items a. – c. are required)</li> </ol>			15. Certified Copy of Priority Document(s) (if foreign priority is claimed)				
	Computer Readable Form (CRF) Specification Sequence Listing on:		16. <b>Nonpublication Request</b> under 35 U.S.C. 122(b)(2)(B)(i). Applicant must attach form PTO/SB/35 or equivalent.				
i. [ ii. [	CD-ROM or CD-R (2 copies); or Paper		17. Other:				
	Statements verifying identity of above copies						
	NUING APPLICATION, check appropriate box, llowing the title, or in an Application Data Sheet			ion be	low and in the f	irst sentence of the	
Contir	nuation Divisional Divisional	Continua	tion-in-part (CIP) of	prior ap	oplication No.:		
Prior application i	information: Examiner		Art	Unit:			
	19. CORRI	ESPON	DENCE ADDRESS				
The addres	as associated with Customer Number:			OR	Correspo	ndence address below	
Name							
Address							
City	5	State			Zip Code		
Country	Tele	phone			Email		
Signature			D	ate			
Name (Print/Type)					Registration No (Attorney/Agen		

This collection of information is required by 37 CFR 1.53(b). The information is required to obtain or retain a benefit by the public which is to file (and by the USPTO to process) an application. Confidentiality is governed by 35 U.S.C. 122 and 37 CFR 1.11 and 1.14. This collection is estimated to take 12 minutes to complete, including gathering, preparing, and submitting the completed application form to the USPTO. Time will vary depending upon the individual case. Any comments on the amount of time you require to complete this form and/or suggestions for reducing this burden, should be sent to the Chief Information Officer, U.S. Patent and Trademark Office, U.S. Department of Commerce, P.O. Box 1450, Alexandria, VA 22313-1450. DO NOT SEND FEES OR COMPLETED FORMS TO THIS ADDRESS. SEND TO: Commissioner for Patents, P.O. Box 1450, Alexandria, VA 22313-1450.

PTO/SB/17 (10-08) Approved for use through 06/30/2010. OMB 0651-0032 CE

	/ approved for allowing	IT CONCOLLET ON CHILD COCT OF
	U.S. Patent and Trademark Office; U.S. D	EPARTMENT OF COMMERC
1995	995 no persons are required to respond to a collection of information unless it display	ys a valid OMB control numb

Under the Paperw	ork Reduction Act	t of 1995 no	persons are required to	respond to a collection	n of information unle	ss it displays a va	id OMB control number	
Eees pursuant to th		12/08/2004.	Act, 2005 (H.R. 4818)		Complete if Known			
·				Application Nun	nber			
			IITTAL	Filing Date				
	For F	Y 200	9	First Named Inv	ventor			
	aime emall ontit	v etetus Sv	e 37 CFR 1.27	Examiner Name	9			
			E 37 CFR 1.27	Art Unit				
	F OF PAYMEN	т (\$)		Attorney Docke	t No.			
METHOD OF P	AYMENT (ch	eck all tha	t apply)					
Check	Credit Card	Mor	ey Order	one Other (p	blease identify):			
Deposit Ac	count Deposit	Account Nur	nber:	Deposit A	ccount Name:			
			unt, the Director is h			oply)		
Cha	arge fee(s) indic	ated below		Charg	e fee(s) indicated	helow excent	for the filing fee	
	• • • •		r underpayments of				for the ming lee	
L und	ler 37 CFR 1.16	6 and 1.17	e public. Credit card		t any overpaymen		aradit card	
information and aut			e public. Credit card	information should h	ot be included on t	nis form. Provide	credit card	
FEE CALCULA								
1. BASIC FILIN			MINATION FEES	;				
	FI	LING FEE	S SEA	RCH FEES	EXAMINATIO			
Application T	ype <u>Fe</u>		<u>e (\$)</u> <u>Fee</u>	<u>Small Entity</u> (\$) Fee (\$)		<u>l Entity</u> e (\$)	Fees Paid (\$)	
Utility	33	30 1	55 540	270	220 1	10		
Design	22	20 1	10 100	50	140	70 _		
Plant	22	20 1	10 330	165	170	85 _		
Reissue	3.	30 1	55 540	270	650 32	25 _		
Provisional	22	20 1	10 0	) 0	0	0 _		
2. EXCESS CL							II Entity	
Fee Description	<u>on</u> over 20 (inclu	ding Doig	1000)			Fee (\$) For 52	<del>ee (\$)</del> 26	
			uding Reissues)				110	
	bendent claim	· ·	adding recissues)				195	
Total Claims	Extr	ra Claims		ee Paid (\$)	Ν	Iultiple Depend		
- 2 HP = highest num	0 or HP =	)	< =			<u>Fee (\$)</u>	Fee Paid (\$)	
Indep. Claims		ra Claims		ee Paid (\$)	_			
	or HP =	x	=					
HP = highest num 3. APPLICATIO	-	nt claims paid	l for, if greater than 3.					
If the specifica	ation and drav	vings exce	ed 100 sheets of p	aper (excluding e	electronically fil	led sequence o	r computer	
			e application size			ntity) for each	additional 50	
sheets or fi Total Sheet	raction thereo	f. See 35 ra Sheets	U.S.C. 41(a)(1)(C	and 37 CFR 1.1 ach additional 50 c	6(s).	of Fee (\$)	Fee Paid (\$)	
	<u> </u>	a oneeta	/ 50 =		whole number)	<	=	
4. OTHER FEE( Non-English		n, \$130	fee (no small entit	y discount)			Fees Paid (\$)	
Other (e.g.,	late filing sur	charge):						
SUBMITTED BY								
Signature				Registration No.		Telephone		
Name (Print/Type)				(Attorney/Agent)		Date		
						1		

This collection of information is required by 37 CFR 1.136. The information is required to obtain or retain a benefit by the public which is to file (and by the USPTO to process) an application. Confidentiality is governed by 35 U.S.C. 122 and 37 CFR 1.14. This collection is estimated to take 30 minutes to complete, including gathering, preparing, and submitting the completed application form to the USPTO. Time will vary depending upon the individual case. Any comments on the amount of time you require to complete his form and/or suggestions for reducing this burden, should be sent to the Chief Information Officer, U.S. Patent and Trademark Office, U.S. Department of Commerce, P.O. Box 1450, Alexandria, VA 22313-1450. DO NOT SEND FEES OR COMPLETED FORMS TO THIS ADDRESS. **SEND TO: Commissioner for Patents, P.O. Box 1450, Alexandria, VA 22313-1450.** 

# United States Patent and Trademark Office Instructions for Completing the Credit Card Payment Form

# **Credit Card Information**

- Enter all credit card information including the payment amount to be charged to your credit card and remember to sign the form. The United States Patent and Trademark Office (USPTO) cannot process credit card payments without an authorized signature.
- The USPTO does <u>not</u> accept a general authorization to charge any payment deficiency or any additional fees to a credit card.
- The USPTO does <u>not</u> accept debit cards or check cards that require use of a personal identification number as a method of payment.

# **Credit Card Billing Address**

Address information is required for credit card payment as a means of verification. Failure to complete
the address information, including zip/postal code, may result in the payment not being accepted by
your credit card institution.

# **Request and Payment Information**

- Provide a description of your request based on the payment amount. For example, indicate the item as
   "basic filing fee" (patent) or "first maintenance fee" (patent maintenance fee) or "application for
   registration" (trademark) or "certified copy of a patent" (other fee).
- Indicate the nature of your request by the type of fee you wish to pay: Patent Fee, Patent Maintenance Fee, Trademark Fee or Other Fee. Complete information for each type of fee as applicable to identify the nature of your request. Indicate only one type of fee per form.
- If you are requesting and paying a fee based on a previously filed patent or trademark application, indicate the application/serial number, patent number or registration number that is associated with your request.
   "Other Fee" is used to request copies of patent and trademark documents, certified copies, assignments, and other information products.
- IDON numbers are assigned by the USPTO for customers ordering patent and trademark information and products specified as "Other Fee" on the order form. If you have been assigned an IDON number from a previous customer order, include it with your request.
- For more information on USPTO fees and amounts, refer to the current fee schedule at <u>www.uspto.gov</u> (click on the "Site Index" link, "Fees, USPTO" link). To request a copy by mail, call the USPTO Contact Center at (800) 786-9199 or (571) 272-1000. Information on mailing addresses is also available at <u>www.uspto.gov</u> (click on the "Site Index" link, "Mailing Addresses" link).

# **Protect Your Credit Card Information**

- The USPTO strongly recommends using this form <u>for credit card payments submitted by mail, facsimile, or</u> <u>by hand-delivery</u>. To protect your credit card information use only this form and do not include credit card information on any other form or document.
- To protect your credit card information, do not submit this form electronically through "EFS-Web" or any other USPTO Internet site. Credit card information for electronic credit card payments should be entered exclusively on the USPTO Internet site providing electronic payment capability.

#### Form 10-4: Credit Card Payment Form

United States Patent and Trademark Office; U.S. DEPARTMENT OF COMMERCE Under the Paperwork Reduction Act of 1995, no persons are required to respond to a collection of information unless it displays a valid OMB control number.

# Credit Card Payment Form (Do not submit this form electronically via EFS-Web) Please Read Instructions before Completing this Form

	Cre	edit Card I	nform	nation			
Credit Card Type:	🗌 Visa	☐ MasterCarc	a 🗌	American Express	Discover		
Credit Card Account #:							
Credit Card Expiration Dat	e (mm/yyyy):						
Name as it Appears on Cr	edit Card:						
Payment Amount (US Doll	ars): \$						
Cardholder Signature:				Date (mm/dd/yyyy):			
Refund Policy: The USPTO may refund a fee paid by mistake or in excess of that required. A change of purpose after the payment of a fee will not entitle a party to a refund of such fee. The USPTO will not refund amounts of \$25.00 or less unless a refund is specifically requested and will not notify the payor of such amounts (37 CFR 1.26). Refund of a fee paid by credit card will be issued as a credit to the credit card account to which the fee was charged. Service Charge: There is a \$50.00 service charge for processing each payment refused (including a check returned "unpaid") or charged back by a financial institution (37 CFR 1.21 (m)).							
Street Address 1:							
Street Address 2:							
City:							
State/Province:			Zip/Postal Code:				
Country:							
Daytime Phone #:			Fax #:				
Description of Request an			nent I	nformation			
Patent Fee	Patent Main	ntenance Fee	🗌 Tra	ademark Fee	Other Fee		
Application No.	Application No.		Applica	tion No.	IDON Customer No.		
Patent No.	Patent No.		Registra	ation No.			
Attorney Docket No.			Identify	or Describe Mark			

If the cardholder includes a credit card number on any form or document other than the Credit Card Payment Form or submits this form electronically via EFS-Web, the United States Patent and Trademark Office will not be liable in the event that the credit card number becomes public knowledge.

Form 10-4: Credit Card Payment Form

Serial Number:	
Appn. Filed:	
Applicant(s):	
Appn. Title:	
Examiner/GAU:	
	Mailed:
	Δτ·

#### Information Disclosure Statement Cover Letter

Commissioner for Patents P.O. Box 1450 Alexandria, VA 22313-1450

Sir:

Attached is a completed Form PTO/SB/08(A&B) and copies of any non-U.S. patent references cited thereon. Following are comments on any non-English-language references pursuant to Rule 98:

Very respectfully,	
Applicant(s):	
Enc.: PTO/SB/08(A&B)	
c/o:	
Telephone:	
Cer	tificate of Mailing

I certify that this correspondence will be deposited with the United States Postal Service as first class mail with proper postage affixed in an envelope addressed to: "Commissioner for Patents, P.O. Box 1450, Alexandria, VA 22313-1450" on the date below.

Date: 20\_\_\_\_

\_, Applicant

PTO/SB/08a (07-09) Approved for use through 07/31/2012. OMB 0651-0031 U.S. Patent and Trademark Office; U.S. DEPARTMENT OF COMMERCE

Under the Paperwork Reduction Act of 1995, no persons are required to respond to a collection of information unless it contains a valid OMB control number

Substitute for form 1449/PTO

Sheet

# INFORMATION DISCLOSURE STATEMENT BY APPLICANT

(Use as many sheets as necessary) of

Complete if Known					
Application Number					
Filing Date					
First Named Inventor					
Art Unit					
Examiner Name					
Attorney Docket Number					

	U. S. PATENT DOCUMENTS								
Examiner Initials*	Cite No. <sup>1</sup>	Document Number Number-Kind Code <sup>2 (if known)</sup>	Publication Date MM-DD-YYYY	Name of Patentee or Applicant of Cited Document	Pages, Columns, Lines, Where Relevant Passages or Relevant Figures Appear				
		US-							
		US-							
		US-							
		US-							
		US-							
		US-							
		US-							
		US-							
		US-							
		US-							
		US-							
		US-							
		US-							
		US-							
		US-							
		US-							
		US-							
		US-							
		US-							

	FOREIGN PATENT DOCUMENTS								
Examiner Initials*	Cite No. <sup>1</sup>	Foreign Patent Document	Publication Date MM-DD-YYYY	Name of Patentee or Applicant of Cited Document	Pages, Columns, Lines, Where Relevant Passages Or Relevant Figures Appear	т6			
		Country Code <sup>3</sup> Number <sup>4</sup> Kind Code <sup>5</sup> ( <i>if known</i> )			Girteletant igaies , ppear	<u> </u>			
						_			
Examiner				Date					

Examiner Signature					

\*EXAMINER: Initial if reference considered, whether or not citation is in conformance with MPEP 609. Draw line through citation if not in conformance and not considered. Include copy of this form with next communication to applicant. <sup>1</sup>Applicant's unique citation designation number (optional). <sup>2</sup>See Kinds Codes of USPTO Patent Documents at <u>www.uspto.gov</u> or MPEP 901.04. <sup>3</sup>Enter Office that issued the document, by the two-letter code (WIPO Standard ST.3). <sup>4</sup> For Japanese patent documents, the indication of the year of the reign of the Emperor must precede the serial number of the patent document. <sup>5</sup>Kind of document by the appropriate symbols as indicated on the document under WIPO Standard ST.16 if possible. <sup>6</sup>Applicant is to place a check mark here if English language Translation is attached.

Considered

This collection of information is required by 37 CFR 1.97 and 1.98. The information is required to obtain or retain a benefit by the public which is to file (and by the USPTO to process) an application. Confidentiality is governed by 35 U.S.C. 122 and 37 CFR 1.14. This collection is estimated to take 2 hours to complete, including gathering, preparing, and submitting the completed application form to the USPTO. Time will vary depending upon the individual case. Any comments on the amount of time you require to complete this form and/or suggestions for reducing this burden, should be sent to the Chief Information Officer, U.S. Patent and Trademark Office, P.O. Box 1450, Alexandria, VA 22313-1450. DO NOT SEND FEES OR COMPLETED FORMS TO THIS ADDRESS. SEND TO: Commissioner for Patents, P.O. Box 1450, Alexandria, VA 22313-1450.

PTO/SB/08b (07-09) Approved for use through 07/31/2012. OMB 0651-0031 U.S. Patent and Trademark Office; U.S. DEPARTMENT OF COMMERCE

Under the Paperwork Reduction Act of 1995, no persons are required to respond to a collection of information unless it contains a valid OMB control number.

Substitute for form 1449/PTO				Complete if Known				
				Application Number				
INFC	ORMATION	DIS	CLOSURE	Filing Date				
STATEMENT BY APPLICANT			PPLICANT	First Named Inventor				
(Use as many sheets as necessary)				Art Unit				
(Use as many sneets as necessary)			, and the second s	Examiner Name				
Sheet		of		Attorney Docket Number				

		NON PATENT LITERATURE DOCUMENTS	
Examiner Initials*	Cite No. <sup>1</sup>	Include name of the author (in CAPITAL LETTERS), title of the article (when appropriate), title of the item (book, magazine, journal, serial, symposium, catalog, etc.), date, page(s), volume-issue number(s), publisher, city and/or country where published.	T <sup>2</sup>

Examiner	Date	
Signature	Considered	

\*EXAMINER: Initial if reference considered, whether or not citation is in conformance with MPEP 609. Draw line through citation if not in conformance and not considered. Include copy of this form with next communication to applicant.

1 Applicant's unique citation designation number (optional). 2 Applicant is to place a check mark here if English language Translation is attached. This collection of information is required by 37 CFR 1.98. The information is required to obtain or retain a benefit by the public which is to file (and by the USPTO to process) an application. Confidentiality is governed by 35 U.S.C. 122 and 37 CFR 1.14. This collection is estimated to take 2 hours to complete, including gathering, preparing, and submitting the completed application for to the USPTO. Time will vary depending upon the individual case. Any comments on the amount of time you require to complete his form and/or suggestions for reducing this burden, should be sent to the Chief Information Officer, U.S. Patent and Trademark Office, P.O. Box 1450, Alexandria, VA 22313-1450. DO NOT SEND FEES OR COMPLETED FORMS TO THIS ADDRESS. **SEND TO: Commissioner for Patents, P.O. Box 1450, Alexandria, VA 22313-1450.** 

NONPUBLICATION REQUEST	First Named	d Inventor	
UNDER 35 U.S.C. 122(b)(2)(B)(i)	Title		
55 0.0.0. 122(b)(2)(b)(1)	Attorney Do	ocket Number	

I hereby certify that the invention disclosed in the attached application **has not and will not be** the subject of an application filed in another country, or under a multilateral international agreement, that requires publication at eighteen months after filing.

I hereby request that the attached application not be published under 35 U.S.C. 122(b).

Signature

Typed or printed name

Registration Number, if applicable

Date

**Telephone Number** 

This request must be signed in compliance with 37 CFR 1.33(b) and submitted with the application **upon filing.** 

Applicant may rescind this nonpublication request at any time. If applicant rescinds a request that an application not be published under 35 U.S.C. 122(b), the application will be scheduled for publication at eighteen months from the earliest claimed filing date for which a benefit is claimed.

If applicant subsequently files an application directed to the invention disclosed in the attached application in another country, or under a multilateral international agreement, that requires publication of applications eighteen months after filing, the applicant **must** notify the United States Patent and Trademark Office of such filing within forty-five (45) days after the date of the filing of such foreign or international application. **Failure to do so will result in abandonment of this application (35 U.S.C. 122(b)(2)(B)(iii)).** 

This collection of information is required by 37 CFR 1.213(a). The information is required to obtain or retain a benefit by the public which is to file (and by the USPTO to process) an application. Confidentiality is governed by 35 U.S.C. 122 and 37 CFR 1.11 and 1.14. This collection is estimated to take 6 minutes to complete, including gathering, preparing, and submitting the completed application form to the USPTO. Time will vary depending upon the individual case. Any comments on the amount of time you require to complete this form and/or suggestions for reducing this burden, should be sent to the Chief Information Officer, U.S. Department of Commerce, P.O. Box 1450, Alexandria, VA 22313-1450. DO NOT SEND FEES OR COMPLETED FORMS TO THIS ADDRESS. SEND TO: Commissioner for Patents, P.O. Box 1450, Alexandria, VA 22313-1450.

Serial Number:	-	
Appn. Filed:	-	
Applicant(s):		
Appn. Title:		
Examiner/GAU:		
	Mailed:	

At:\_\_\_\_\_

#### Request Under MPEP 707.07(j)

Mail Stop Non-Fee Amendments Commissioner for Patents P.O. Box 1450 Alexandria, VA 22313-1450

Sir:

The undersigned pro se applicant(s) respectfully requests that if the Examiner finds patentable subject matter disclosed in this application, but feels that Applicant's present claims are not entirely suitable, the Examiner draft one or more allowable claims for applicant, pursuant to MPEP 707.07(j).

Very respectfully,

Signature of Inventor # 1

Address

Signature of Inventor # 2

Address

Telephone

Telephone

Serial Number:	-
Appn. Filed:	-
Applicant(s):	_
Appn. Title:	_
Examiner/GAU:	_
	Mailed:

At: \_\_\_\_\_

#### Petition to Make Special

Commissioner for Patents P.O. Box 1450 Alexandria, VA 22313-1450

Sir:

Applicant hereby respectfully petitions that the above application be made special under MPEP Sec. 708.02 for the following reason; attached is a declaration in support thereof:

- □ Applicant's state of health is such that he or she might not be available to assist in the prosecution of the application if it were to run its normal course
- □ Applicant's age is 65 or greater
- $\Box$  The subject matter of this application will materially enhance the quality of the environment
- □ The subject matter of this application will materially contribute to the development or conservation of energy resources
- $\Box$  The subject matter of this application will materially contribute to countering terrorism

Very respectfully,

Applicant(s): \_\_\_\_\_

Attachment(s): Supporting Declaration.

Applicant(s): \_\_\_\_\_

c/o:\_\_\_\_\_

Telephone: \_\_\_\_\_

#### **Certificate of Mailing**

I certify that this correspondence will be deposited with the United States Postal Service as first class mail with proper postage affixed in an envelope addressed to: "Commissioner for Patents, P.O. Box 1450, Alexandria, VA 22313-1450" on the date below.

Date: 20\_\_\_\_

\_\_\_\_\_, Applicant

#### Design Patent Application—Preamble, Specification, and Claim

Mail Stop Design Commissioner for Patents P.O. Box 1450 Alexandria, VA 22313-1450 Sir:

PREAMBLE:

SPECIFICATION:

The undersigned has (have) invented a new, original, and ornamental design entitled "\_\_\_\_\_\_

" of which the following is

a specification. Reference is made to the accompanying drawings which form a part hereof, the figures of which are described as follows:

CROSS-REFERENCE TO RELATED APPLICATIONS:

STATEMENT REGARDING FEDERALLY SPONSORED RESEARCH:

**DRAWING FIGURES:** 

		, as shown.
Express Mail Label #	; Date of Deposit 20	

CLAINAL (MA) Claim

PTO/SB/18 (08-08) Approved for use through 06/30/2010. OMB 0651-0032 U.S. Patent and Trademark Office; U.S. DEPARTMENT OF COMMERCE

Under the Paperwork Reduction Act of 1995, no persons are	Attorney	spond to a collection Docket No.	of information unl	ess it displays	a valid OMB control number.	
		First Named Inventor				
PATENT APPLICATION						
TRANSMITTAL		Title				
(Only for new nonprovisional applications under 37 CFR 1.53(b))	Express	Mail Label No.				
ADDRESS TO: wa Commissioner for Patents and P.O. Box 1450 sha Alexandria, VA 22313-1450 pail	ILITY:       A "design patent" protects an article's ornamental appearance (e.g., the ooks) (35 U.S.C. 171), while a "utility patent" protects the way an article is used (55 U.S.C. 101). The ornamental appearance of an article includes its its or surface ornamentation upon the article, or both. Both a design and a utility bitained on an article if invention resides both in its ornamental appearance and its information, see MPEP 1502.01.         ACCOMPANYING APPLICATION PARTS         7.       Assignment Papers (cover sheet & document(s))         37. CER 3.73(b) Statement					
Applicant claims small entity status. See 37 CFR 1.27.     Specification [ <i>Total Pages</i> ( <i>preferred arrangement set forth below, MPEP 150</i> - Preamble - Cross References to Related Applications - Statement Regarding Fed sponsored R & D - Description of the figure(s) of the drawings - Feature description - Claim (only one (1) claim permitted, MPEP 1503.03) -	] ] ed)	37 CFR 3.73(b) Statement (when there is an assignee)       Power of Attorney         9.       English Translation Document (if applicable)         10.       Information Disclosure Statement (IDS) PTO/SB/08 or PTO-1449 Copies of foreign patent documents, publications, & other information         11.       Preliminary Amendment         12.       Return Receipt Postcard (MPEP 503) (Should be specifically itemized)         13.       Certified Copy of Priority Document(s) (if foreign priority is claimed)         14.       Request for Expedited Examination of a Design Application (37 CFR 1.155) (NOTE: Use "Mail Stop Expedited Design")         15.       Other:				
16. If a CONTINUING APPLICATION, check appropri	iate box, an	d supply the requis	ite information b	elow and in	the first sentence of the	
Prior application information: Examiner	inuation-in-p	part (CIP) of prior a	Art Unit:			
The address associated with	ALC PON		OR [	Corres	oondence address below	
Customer Number:					Sondence address Delow	
Name						
Address						
City S	state			Zip Code		
Country T	elephone		Ema	ail		
Signature			Date	9		
Name (Print/Type)			10.55752	istration No.		
This collection of information is required by 37 CFR 1.53(b). The	e information	is required to obtain		t by the publi		

This collection of information is required by 37 CFR 1.53(b). The information is required to obtain or retain a benefit by the public which is to file (and by the USPTO to process) an application. Confidentiality is governed by 35 U.S.C. 122 and 37 CFR 1.11 and 1.14. This collection is estimated to take 12 minutes to complete, including gathering, preparing, and submitting the completed application form to the USPTO. Time will vary depending upon the individual case. Any comments on the amount of time you require to complete this form and/or suggestions for reducing this burden, should be sent to the Chief Information Officer, U.S. Patent and Trademark Office, U.S. Department of Commerce, P.O. Box 1450, Alexandria, VA 22313-1450. DO NOT SEND FEES OR COMPLETED FORMS TO THIS ADDRESS. **SEND TO: Commissioner for Patents, P.O. Box 1450, Alexandria, VA 22313-1450.** 

	ns are required to respond to collection of information unless it displays a valid O	
	Application Number	
REQUEST FOR EXPEDITED	Filing Date	
EXAMINATION OF A DESIGN	First Named Inventor	
APPLICATION (37 CFR 1.155)	Title	
	Atty Docket Number	
ADDRESS TO: MAIL STOP EXPEDITED DESIG COMMISSIONER FOR PATENTS P.O. Box 1450 Alexandria, VA 22313-1450		
Related applications:		
f not previously filed for the above-identified	application, the following items required by 37 CFR 1.1	55 are
f not previously filed for the above-identified enclosed: • Formal drawings (see 37 CFR • The fee set forth in 37 CFR 1.1	. 1.84).	55 are
f not previously filed for the above-identified enclosed: • Formal drawings (see 37 CFR • The fee set forth in 37 CFR 1.1	k 1.84). 17(k).	55 are
f not previously filed for the above-identified enclosed: • Formal drawings (see 37 CFR • The fee set forth in 37 CFR 1.1 • An information disclosure state	1.84). 17(k). ement in compliance with 37 CFR 1.98.	

This collection of information is required by 37 CFR 1.155. The information is required to obtain or retain a benefit by the public which is to file (and by the USPTO to process) an application. Confidentiality is governed by 35 U.S.C. 122 and 37 CFR 1.11 and 1.14. This collection is estimated to take 6 minutes to complete, including gathering, preparing, and submitting the completed application form to the USPTO. Time will vary depending upon the individual case. Any comments on the amount of time you require to complete this form and/or suggestions for reducing this burden, should be sent to the Chief Information Officer, U.S. Patent and Trademark Office, U.S. Department of Commerce, P.O. Box 1450, Alexandria, VA 22313-1450. DO NOT SEND FEES OR COMPLETED FORMS TO THIS ADDRESS. SEND TO: Commissioner for Patents, P.O. Box 1450, Alexandria, VA 22313-1450.

If you need assistance in completing the form, call 1-800-PTO-9199 and select option 2.

Serial Number:	
Appn. Filed:	
Applicant(s):	
Appn. Title:	
Examiner/GAU:	
	Mailed:
	At:
Amendmer	nt
Commissioner for Patents P.O. Box 1450 Alexandria, VA 22313-1450	
Sir:	
In response to the Office Letter mailed above application as follows:	, 20, please amend the
$\Box$ SPECIFICATION: Amendments to the specification	n begin on page of this amendment.
$\Box$ DRAWINGS: Amendments to the drawings are di	scussed on page of this amendment.
$\Box$ CLAIMS: Amendments to the claims begin on page	ge of this amendment.
□ REMARKS begin on page of this amendme	nt.

Serial Number:	_
Appn. Filed:	_
Applicant(s):	_
Appn. Title:	
Examiner/GAU:	_
	Mailed:
	At:

#### **Submission of Corrected Drawings**

Commissioner for Patents P.O. Box 1450 Alexandria, VA 22313-1450 Attn: Chief Draftsperson				
Sir:				
New drawing sheet(s) () for the above application is/are enclosed, corrected as necessary. Please substitute this/these for the corresponding sheet(s) on file.				
$\Box$ A copy of sheet(s) is attached and is marked in red to indicate the changes being made.				
Very respectfully,				
Applicant(s):				
c/o:				
Telephone:				
c/o:				

## **Certificate of Mailing**

I certify that this correspondence will be deposited with the United States Postal Service as first class mail with proper postage affixed in an envelope addressed to: "Commissioner for Patents, P.O. Box 1450, Alexandria, VA 22313-1450."

\_\_\_\_\_

Date: 20\_\_\_\_\_

\_\_\_\_\_, Applicant

Serial Number:	
Appn. Filed:	
Applicant(s):	
Appn. Title:	
Examiner/GAU:	
	Mailed:

At: \_\_\_\_\_

#### **Supplemental Declaration**

#### (for Use After Close of Prosecution or With Continuation-in-Part Application)

As an applicant in the above-identified application, I declare as follows:

- 1. If only one inventor is named below, I am a sole inventor, and if more than one inventor is named below, I am a joint inventor with the inventor(s) named below of the subject matter of the above-identified application.
- 2. I have reviewed and understand the contents of the specification and claims, as originally filed, and as amended by the amendment(s) dated \_\_\_\_\_\_.
- 3. I believe that I, and the other inventor(s) named below if more than one inventor is named below, am the original and first inventor or inventors of the subject matter which is claimed and for which a patent is sought.
- 4. I acknowledge the duty to disclose information which is material to the examination of the application in accordance with 37 C.F.R. Section 1.56(a), and if this oath accompanies or refers to a continuation-in-part application, I acknowledge the duty to disclose material information as defined in 37 C.F.R. Section 1.56(a) which occurred between the filing date of the prior application and the national or PCT international filing date of the continuation-in-part application.
- 5. I hereby declare that all statements made herein of my own knowledge are true and that all statements made on information and belief are believed to be true, and further that these statements were made with the knowledge that willful false statements and the like so made are punishable by fine or imprisonment, or both, under Section 1001 of Title 18 of the United States Code, and that such willful false statements may jeopardize the validity of the application, any patent issuing thereon, or any patent to which this verified statement is directed.

Signature of Inventor	Signature of Joint Inventor
Printed Name of Inventor	Printed Name of Joint Inventor

Date

Date

PTO/SB/22 (07-09)

Approved for use through 07/31/2012. OMB 0651-0031 U.S. Patent and Trademark Office; U.S. DEPARMENT OF COMMERCE

Under the paperwork Reduction Act of 1995, no persons are required to respond to a collection of information unless it displays a valid OMB control number.

DETITION	FOR EXTENSION OF TIME LINDER	37 CEP 1 136/a)	Docket Number (Option	nal)		
FEITION	PETITION FOR EXTENSION OF TIME UNDER 37 CFR 1.136(a) FY 2009		Dooker Humber (option	Docket Number (Optional)		
(Fees	pursuant to the Consolidated Appropriations Act	, 2005 (H.R. 4818).)				
Application	Number		Filed			
For						
Art Unit			Examiner			
This is a request under the provisions of 37 CFR 1.136(a) to extend the period for filing a reply in the above identified application.						
The request	ed extension and fee are as follows (cheo	ck time period desire	d and enter the appropria	te fee below):		
		Fee	Small Entity Fee			
	One month (37 CFR 1.17(a)(1))	\$130	\$65	\$		
	Two months (37 CFR 1.17(a)(2))	\$490	\$245	\$		
	Three months (37 CFR 1.17(a)(3))	\$1110	\$555	\$		
	Four months (37 CFR 1.17(a)(4))	\$1730	\$865	\$		
	Five months (37 CFR 1.17(a)(5))	\$2350	\$1175	\$		
Applica	nt claims small entity status. See 37 CFR	1.27.				
A chec	k in the amount of the fee is enclosed	d.				
Payme	ent by credit card. Form PTO-2038 is	attached.				
🗌 The Di	rector has already been authorized to	charge fees in this	s application to a Depo	sit Account.		
The Director is hereby authorized to charge any fees which may be required, or credit any overpayment, to Deposit Account Number						
WARNIN	NG: Information on this form may become p credit card information and authorization o	ublic. Credit card info	rmation should not be incl	luded on this form.		
I am the	applicant/inventor.					
	assignee of record of the entir	re interest. See 37	CFR 3.71.			
	Statement under 37 CFR 3		A			
	attorney or agent of record. R	egistration Numbe	1 2			
	attorney or agent under 37 CFR 1.34. Registration number if acting under 37 CFR 1.34					
	Signature			Date		
	Typed or printed name		Teleph	one Number		
NOTE: Signatures of all the inventors or assignees of record of the entire interest or their representative(s) are required. Submit multiple forms if more than one signature is required, see below.						
Total	of forms a	are submitted.				
	information is required by 37 CFR 1.136(a). The info ss) an application. Confidentiality is governed by 35 l					

USPTO to process) an application. Confidentiality is governed by 35 U.S.C. 122 and 37 CFR 1.11 and 1.14. This collection is estimated to take 6 minutes to complete, including gathering, preparing, and submitting the completed application form to the USPTO. Time will vary depending upon the individual case. Any comments on the amount of time you require to complete this form and/or suggestions for reducing this burden, should be sent to the Chief Information Officer, U.S. Patent and Trademark Office, U.S. Department of Commerce, P.O. Box 1450, Alexandria, VA 22313-1450. DO NOT SEND FEES OR COMPLETED FORMS TO THIS ADDRESS. SEND TO: Commissioner for Patents, P.O. Box 1450, Alexandria, VA 22313-1450.

U.S. Patent and Trademark Office; U.S. DEPARTMENT OF COMMERCE Under the Paperwork Reduction Act of 1995, no persons are required to respond to a collection of information unless it displays a valid OMB control number.

PRE-APPEAL BRIEF REQUEST FOR REVIEW		Docket Number (	Optional)	
I hereby certify that this correspondence is being deposited with the United States Postal Service with sufficient postage as first class mail in an envelope addressed to "Mail Stop AF, Commissioner for Patents, P.O. Box 1450, Alexandria, VA 22313-1450" [37 CFR 1.8(a)]	Application N	lumber	Filed	
on	First Named	Inventor		
Signature	-			
Typed or printed name	Art Unit	Art Unit Examiner		
Applicant requests review of the final rejection in the above- with this request.	identified ap	plication. No a	mendments are being filed	
This request is being filed with a notice of appeal.				
The review is requested for the reason(s) stated on the attached sheet(s). Note: No more than five (5) pages may be provided.				
I am the				
applicant/inventor.	<u>2</u>	5	Signature	
assignee of record of the entire interest. See 37 CFR 3.71. Statement under 37 CFR 3.73(b) is enclosed.			9 - 9 4 60 (200 Au)	
(Form PTO/SB/96)				
attorney or agent of record. Registration number	_*	Telen	hone number	
attorney or agent acting under 37 CFR 1.34.		Telep		
Registration number if acting under 37 CFR 1.34			Date	
NOTE: Signatures of all the inventors or assignees of record of the entire interest or their representative(s) are required. Submit multiple forms if more than one signature is required, see below*.				
*Total of forms are submitted.				

This collection of information is required by 35 U.S.C. 132. The information is required to obtain or retain a benefit by the public which is to file (and by the USPTO to process) an application. Confidentiality is governed by 35 U.S.C. 122 and 37 CFR 1.11, 1.14 and 41.6. This collection is estimated to take 12 minutes to complete, including gathering, preparing, and submitting the completed application form to the USPTO. Time will vary depending upon the individual case. Any comments on the amount of time you require to complete this form and/or suggestions for reducing this burden, should be sent to the Chief Information Officer, U.S. Patent and Trademark Office, U.S. Department of Commerce, P.O. Box 1450, Alexandria, VA 22313-1450. DO NOT SEND FEES OR COMPLETED FORMS TO THIS ADDRESS. SEND TO: Mail Stop AF, Commissioner for Patents, P.O. Box 1450, Alexandria, VA 22313-1450.

If you need assistance in completing the form, call 1-800-PTO-9199 and select option 2.

PTO/SB/30 (0	7-09
Approved for use through 07/31/2012. OMB 0651	-003
. Patent and Trademark Office; U.S. DEPARTMENT OF COMME	RCE

Under the Paperwork Reduction Act of 1995, no persons are requi	U.S. Patent and Trademark Office; U.S. DEPARTMENT OF COMMERCE ired to respond to a collection of information unless it contains a valid OMB control number.		
Request	Application Number		
for	Filing Date		
Continued Examination (RCE) Transmittal	First Named Inventor		
Address to:			
Mail Stop RCE	Art Unit		
Commissioner for Patents P.O. Box 1450	Examiner Name		
Alexandria, VA 22313-1450	Attorney Docket Number		
Request for Continued Examination (RCE) practice under 37 Cl 1995, or to any design application. See Instruction Sheet for RC			
amendments enclosed with the RCE will be entered in th	te: If the RCE is proper, any previously filed unentered amendments and the order in which they were filed unless applicant instructs otherwise. If ntered amendment(s) entered, applicant must request non-entry of such		
a. Previously submitted. If a final Office action is considered as a submission even if this box is	outstanding, any amendments filed after the final Office action may be not checked.		
	rief or Reply Brief previously filed on		
li Other			
b Enclosed			
I. Amendment/Reply	iii. Information Disclosure Statement (IDS)		
ii Affidavit(s)/ Declaration(s)	iv Other		
2. Miscellaneous			
a. Suspension of action on the above-identified application is requested under 37 CFR 1.103(c) for a period of months. (Period of suspension shall not exceed 3 months; Fee under 37 CFR 1.17(i) required)			
b. Other			
3.       Fees       The RCE fee under 37 CFR 1.17(e) is require         a.       The Director is hereby authorized to charge the Deposit Account No.	he following fees, any underpayment of fees, or credit any overpayments, to		
i. RCE fee required under 37 CFR 1.17(e)	)		
ii. Extension of time fee (37 CFR 1.136 and 1	1.17)		
iii. Other			
b. Check in the amount of \$	enclosed		
c. Payment by credit card (Form PTO-2038 enclose			
WARNING: Information on this form may become public. Concern and authorization on PTO-2038.	redit card information should not be included on this form. Provide credit		
SIGNATURE OF APPLICA	ANT, ATTORNEY, OR AGENT REQUIRED		
Name (Print/Type)	Registration No.		
CERTIFICATE O	F MAILING OR TRANSMISSION		
addressed to: Mail Stop RCE, Commissioner for Patents, P. O. Box 1450 Office on the date shown below.	ted States Postal Service with sufficient postage as first class mail in an envelope 0, Alexandria, VA 22313-1450 or facsimile transmitted to the U.S. Patent and Trademark		
Signature Name (Print/Type)	Date		
This collection of information is required by 37 CFR 1.114. The informat	tion is required to obtain or retain a benefit by the public which is to file (and by the USPTO		
including gathering, preparing, and submitting the completed application	2 and 37 CFR 1.11 and 1.14. This collection is estimated to take 12 minutes to complete, form to the USPTO. Time will vary depending upon the individual case. Any comments on s for reducing this burden, should be sent to the Chief Information Officer, U.S. Patent and		

the amount of time you require to complete this form and/or suggestions for reducing this burden, should be sent to the Chief Information Officer, U.S. Patent and Trademark Office, U.S. Department of Commerce, P.O. Box 1450, Alexandria, VA 22313-1450. DO NOT SE ND FEES OR COMPLETED FORMS TO THIS ADDRESS. SEND TO: Mail Stop RCE, Commissioner for Patents, P.O. Box 1450, Alexandria, VA 22313-1450. If you need assistance in completing the form, call 1-800-PTO-9199 and select option 2.

# **Instruction Sheet for RCEs**

(not to be submitted to the USPTO)

# NOTES:

An RCE is not a new application, and filing an RCE will not result in an application being accorded a new filing date.

#### Filing Qualifications:

The application must be a utility or plant application filed on or after June 8, 1995. The application cannot be a provisional application, a utility or plant application filed before J une 8, 1995, a design application, or a patent under reexamination. See 37 CFR 1.114(e).

#### Filing Requirements:

**Prosecution in the application must be closed.** Prosecution is closed if the applicat ion is under appeal, or the last Office action is a final action, a notice of allowance, or an action that otherwise closes prosecution in the application (e.g., an Office action under *Ex parte Quayle*). See 37 CFR 1.114(b).

A submission and a fee are required at the time the RCE is filed. If reply to an Office action under 35 U.S.C. 132 is outstanding (e.g., the application is under final rejection), the submission must meet the reply requirements of 37 CFR 1.111. If there is no outstanding Office action, the submission can be an information disclosure statement, an amendment, new arguments, or new evidence. See 37 CFR 1.114(c). The submission may be a previously filed amendment (e.g., an amendment after final rejection).

# WARNINGS:

## Request for Suspension of Action:

All RCE filing requirements must be met before suspension of action is granted. A request for a suspension of action under 37 CFR 1.103(c) does not satisfy the submission requirement and does not permit the filing of the required submission to be suspended.

## Improper RCE will NOT toll Any Time Period:

**Before Appeal** - If the RCE is improper (e.g., prosecution in the application is not closed or the submission or fee has not been filed) and the application is not under appeal, the time period set forth in the last Office action will continue to run and the application will be abandoned after the statutory time period has expired if a reply to the Office action is not timely filed. No additional time will be given to correct the improper RCE.

**Under Appeal -** If the RCE is improper (e.g., the submission or the fee has not been filed) and the application is under appeal, the improper RCE is effective to withdraw the appeal. Withdrawal of the appeal results in the allowance or abandonment of the application depending on the status of the claims. If there are no allowed claims, the application is abandoned. If there is at least one allowed claim, the application will be passed to issue on the allowed claim(s). See MPEP 1215.01.

## See MPEP 706.07(h) for further information on the RCE practice.

Page 2 of 2

# In the United States Patent and Trademark Office

Patent No.:	
Issued:	
Patentee(s):	
Ser. Nr.:	
Filed:	

# **Request for Certificate of Correction**

Date: \_\_\_\_\_

Commissioner for Patents P.O. Box 1450 Alexandria, VA 22313-1450

Sir:

- 1. The above patent contains significant error, as indicated on the attached Certificate of Correction form (submitted in duplicate). These errors arose at the respective places in the application file indicated below.
- Such error arose through the fault of the Patent and Trademark Office, therefore patentee requests that the Certificate be issued at no cost.
- □ 3. Such error arose through the fault of patentee(s). A check or CCPF for \$\_\_\_\_\_\_ for the fee is enclosed. Such error is of a clerical or minor nature and occurred in good faith and therefore patentee requests issuance of the Certificate of Correction.
  - 4. Specifically,

Very respectfully,	
Patentee	Copatentee
Encs.	
Address	
Phone	

# UNITED STATES PATENT AND TRADEMARK OFFICE CERTIFICATE OF CORRECTION

Page \_\_\_\_\_ of \_\_\_\_\_

PATENT NO.

APPLICATION NO .:

:

ISSUE DATE :

INVENTOR(S) :

It is certified that an error appears or errors appear in the above-identified patent and that said Letters Patent is hereby corrected as shown below:

MAILING ADDRESS OF SENDER (Please do not use customer number below):

This collection of information is required by 37 CFR 1.322, 1.323, and 1.324. The information is required to obtain or retain a benefit by the public which is to file (and by the USPTO to process) an application. Confidentiality is governed by 35 U.S.C. 122 and 37 CFR 1.14. This collection is estimated to take 1.0 hour to complete, including gathering, preparing, and submitting the completed application form to the USPTO. Time will vary depending upon the individual case. Any comments on the amount of time you require to complete this form and/or suggestions for reducing this burden, should be sent to the Chief Information Officer, U.S. Patent and Trademark Office, U.S. Department of Commerce, P.O. Box 1450, Alexandria, VA 22313-1450. DO NOT SEND FEES OR COMPLETED FORMS TO THIS ADDRESS. SEND TO: Attention Certificate of Corrections Branch, Commissioner for Patents, P.O. Box 1450, Alexandria, VA 22313-1450.

If you need assistance in completing the form, call 1-800-PTO-9199 and select option 2.

# **Maintenance Fee Reminder**

	Next fee due: /	/
	yr	mo date
	(Write year in pencil and cha	nge after each payment)
Patent Nr.:	Issued:	
Application Serial Nr.:	Filed:	
Title:		
Patentee(s) (Inventor[s]/Applicant[s]):		
Assignee(s) (if any):		
Expires	(if all three main	ntenance fees are paid). <sup>1</sup>

□ Small entity status was filed in application or patent. (If not, large entity fees<sup>2</sup> must be paid.)

<b>.</b>		Fee	Due			-		Rece	
Maintenance Fee Number	From:		То:		Sent I & Che		Amount	Recei State	pt ment
I. Due 3.0 - 3.5 YAI <sup>3</sup>	/	/	/	/	/	/	\$	/	/
II. Due 7.0 - 7.5 YAI	/	/	/	/	/	/	\$	/	/
III. Due 11.0 - 11.5 YAI	/	/	/	/	/	/	\$	/	/

Notes: \_\_\_\_\_

<sup>1</sup> For applications filed after 1995 Jun 7, expiration is 20 years from filing date of application, or from any earlier domestic nonprovisional (regular) application from which it claims priority, plus any adjustment (extension) granted by the PTO.

<sup>2</sup> Please check all fee amounts before paying, since PTO fees change often.

<sup>3</sup> YAI = Years After Issue date.

<sup>4</sup> Send or make Internet payment at least a month before due date to allow time to take corrective action before entering grace (penalty) period in case PTO does not accept payment.

# In the United States Patent and Trademark Office

Patent No.:
Issued:
Patentee(s):
Ser. Nr.:
Filed:

# Submission of Maintenance Fee

United States Patent and Trademark Office P.O. Box 979070 St. Louis, MO 63197-9000

Sir:

Enclosed is the following maintenance fee for the above patent: this fee is for a  $\Box$  large entity  $\Box$  small entity, since small-entity status was filed in connection with the above application and small-entity status is still proper.

3.5 year fee; \$\_\_\_\_\_; due 3.0 to 3.5 years after issue; covers years 4.0 thru 8.0.

7.5 year fee; \$ \_\_\_\_\_; due 7.0 to 7.5 years after issue; covers years 8.0 thru 12.0.

11.5 year fee; \$\_\_\_\_\_; due 11.0 to 11.5 years after issue; covers years 12.0 thru expiration.

□ Also enclosed is a surcharge of \$ \_\_\_\_\_\_ (total enclosed \$ \_\_\_\_\_\_) since this fee is being filed in the six-month grace period after the above due period.

Very respectfully,

Either Patentee/Assignee

Address

Phone

# **Certificate of Mailing or Faxing**

I certify that I will:

- mail this correspondence with the U.S. Postal Service as First Class Mail in an envelope together with a check or PTO-2038 (Credit Card Payment Form), addressed to "United States Patent and Trademark Office, P.O. Box 979070, St. Louis, MO 63197-9000"
- ☐ fax this correspondence together with a PTO-2038 (Credit Card Payment Form), to the U.S. Patent and Trademark Office, at 571-273-6500 on the date below.

Date: 20\_\_\_

, Applicant

# Joint Applicants—Statement of Respective Contributions

The parties to this statement are Joint Applicants (JAs) to the invention or patent application entitled:

We understand that a patent application should be filed in the names of all persons who contributed to at least one claim and that any person who did not contribute to at least one claim should not be named as a JA.

We also recognize and agree that if the patent claims in any patent application based on the invention are altered so that the listing of any JA is inappropriate, that JA should be removed from the patent application.

In order to keep the contributions of the JAs in order and preserve them, we hereby record each JA's contributions as follows:

Joint Applicants		
Print Name:	Date:	
Signature:		
Contributions:		
Print Name:	Date:	
Signature:		
Contributions:		

."

# Joint Owners' Agreement

This agreement is made by and between the following parties who, by separate assignment or as joint applicants, own the following respective shares of the invention, patent application, or patent identified below:

	of		,%,
	of		,%,
	of		%.
Invention Title:			
Patent Application Ser. Nr.:		, Filed:	
Patent Nr.:		, Issued:	
Applicants:			

The above patent application data is to be filled in as soon as it becomes available if the application has not yet been filed.

The parties desire to stipulate the terms under which they will exploit this invention and patent application and therefore agree as follows:

- 1. No Action Without Everyone's Consent: None of the parties to this agreement shall license, use, make, or sell the invention or application, or take any other action, other than normal prosecution, without the written consent and cooperation of the other party or parties (hereinafter "parties") to this agreement, except as provided below. Any action so taken shall be committed to a writing signed by all of the parties, or as many parties as consent, with copies to all other parties.
- 2. Decisions: In case any decision must be made in connection with the invention or the patent application, including foreign filing, appealing from an adverse decision in the Patent and Trademark Office, or any opportunity to license, sell, make, or use the invention or application, the parties shall consult on such opportunity and a majority decision shall control. In the event the parties are equally divided, the matter shall be decided in accordance with Paragraph 5 below. After a decision is so made, all parties shall abide by the decision and shall cooperate fully by whatever means are necessary to implement and give full force to such decision. However, if an offer is involved and there is time for any parties to obtain a better or different offer, they shall be entitled to do so and the decision shall be postponed for up to one month to allow such other parties to act.
- **3. Proportionate Sharing:** The parties to this agreement shall share, in the percentages indicated above, in all income from, liabilities, and expenditures agreed to be made by any decision under Part 2 above in connection with the invention or patent application. In case a decision is made to make any expenditure, as for foreign patent application filing, exploitation, etc., and a minority or other parties opposes such expenditure or is unable to contribute his or her proportionate share, then the others shall advance the minority or other parties' share of the expenditure. Such others shall be reimbursed by the minority or other parties by double the amount so advanced from the minority or other parties' proportionate share of any income received, provided such income has some reasonable connection with the expenditure. No party shall be entitled to reimbursement or credit for any labor unless agreed to in advance by all of the parties hereto.
- 4. If Any Parties Desire to Manufacture, Etc.: If any parties who do not constitute all of the parties to this agreement desire to manufacture, distribute, or sell any product or service embodying the above invention,

they may do so with the written consent of the other parties under Part 1 above. The cost of the product or service shall include, in addition to normal profit, labor, commission, and/or overhead, etc., provision for a reasonable royalty which shall be paid for the term of the above patent application and any patent which may issue thereon. Such royalty shall be determined before any action is taken under this part and as if a valid patent on the invention had been licensed to an unrelated exclusive licensee (or a nonexclusive licensee if the patent is licensed to others) in an arm's-length transaction. Such royalty shall be distributed to all of the parties hereto according to their proportionate shares and on a quarterly basis, accompanied by a written royalty report and sent within one month after the close of each calendar quarter.

(City and State) and the law of (State) shall apply. The arbitrator shall settle the dispute in whatever manner he or she feels will do substantial justice, recognizing the rights of all parties and commercial realities of the marketplace. The parties shall abide by the terms of the arbitrator's decision and shall cooperate fully and do any acts necessary to implement such decision. The costs of the arbitrator shall be advanced by all of the parties or in accordance with Part 3 above and the arbitrator may make any allocation of arbitration costs he or she feels is reasonable. The arbitrator's award may be entered as a judgment by the prevailing party in any court of record.

6. Nonfrustration: No party to this Agreement shall commit any act or take any action which frustrates or hampers the rights of another party under this Agreement. Each party shall act in good faith and engage in fair dealing when taking any action under or related to this Agreement.

Signature	Date
Signature	Date
Signature	Date

# Assignment of Invention and Patent Application

For value received,	,
of	
(hereinafter ASSIGNOR), hereby sells, assigns, transfers, and sets or	ver unto
of	
and her or his successors or assigns (hereinafter ASSIGNEE)	
invented by ASSIGNOR; (B) the application for United States pater , U.S. Patent and Trademark Office Seria	
filed; (C) any patent or r	eissues of any patent that may be granted
thereon; and (D) any applications which are provisional patent app of, or nonprovisional applications which claim priority of said appl part, substitutes, or divisions of said application. ASSIGNOR autho and/or Serial Number and Filing Date in the spaces above. ASSIGN sioner for Patents to issue any resulting patent(s) as follows:	ication, or continuations, continuations-in- rizes ASSIGNEE to enter the date of signature OR also authorizes and requests the Commis-
% to ASSIGNEE. (The singular shall include the plural and vice vers	a herein.)
ASSIGNOR hereby further sells, assigns, transfers, and sets over un ASSIGNOR's entire right, title, and interest in and to said invention United States; and ASSIGNOR further conveys to ASSIGNEE the al from the above-identified application for United States patent. AS required testimony, and perform other lawful acts, at ASSIGNEE's ASSIGNEE to perfect ASSIGNEE's interest in any resulting patent o thereto, and to acquire, hold, enforce, convey, and uphold the valid thereof, and ASSIGNEE's interest therein. In testimony whereof ASSIGNOR has hereunto set its hand and set	a in each and every country foreign to the pove percentage of all priority rights resulting SIGNOR agrees to execute all papers, give any expense, as ASSIGNEE may require to enable f the United States and countries foreign dity of said patent and reissues and extensions
Signature	Date
Signature	Date
Witnessed by:	
Signature	Date
Signature	Date

Form **PTO-1595** (Rev. 03-09) OMB No. 0651-0027 (exp. 03/31/2009)

RECORDATION FORM COVER SHEET PATENTS ONLY			
To the Director of the U.S. Patent and Trademark Office: Please record the attached documents or the new address(es) below.			
1. Name of conveying party(ies)	2. Name and address of receiving party(ies) Name: Internal Address:		
Additional name(s) of conveying party(ies) attached?       Yes       No         3. Nature of conveyance/Execution Date(s):       Execution Date(s):         Execution Date(s)       Merger         Assignment       Merger         Security Agreement       Change of Name         Joint Research Agreement       Government Interest Assignment         Executive Order 9424, Confirmatory License       Other         4. Application or patent number(s):       This         A. Patent Application No.(s)       This	Street Address:		
Additional numbers attached?       Yes       No         5. Name and address to whom correspondence concerning document should be mailed:       6. Total number of applications and patents involved:			
Name:	<b>7. Total fee</b> (37 CFR 1.21(h) & 3.41) \$		
Internal Address:	Authorized to be charged to deposit account		
Street Address:	None required (government interest not affecting title)		
City:	8. Payment Information		
State:Zip:			
Phone Number:			
Fax Number:	Deposit Account Number		
Email Address:	Authorized User Name		
9. Signature:Signature	Total number of pages including cover sheet, attachments, and documents:		
Name of Person Signing			

Documents to be recorded (including cover sheet) should be faxed to (571) 273-0140, or mailed to: Mail Stop Assignment Recordation Services, Director of the USPTO, P.O.Box 1450, Alexandria, V.A. 22313-1450

# Guidelines for Completing Patents Cover Sheets (PTO-1595)

Cover Sheet information must be submitted with each document to be recorded. If the document to be recorded concerns both patents and trademarks separate patent and trademark cover sheets, including any attached pages for continuing information, must accompany the document. All pages of the cover sheet should be numbered consecutively, for example, if both a patent and trademark cover sheet is used, and information is continued on one additional page for both patents and trademarks, the pages of the cover sheet would be numbered from 1 to 4.

#### Item 1. Name of Conveying Party(ies).

Enter the full name of the party(ies) conveying the interest. If there is insufficient space, enter a check mark in the "Yes" box to indicate that additional information is attached. The name of the additional conveying party(ies) should be placed on an attached page clearly identified as a continuation of the information Item 1. Enter a check mark in the "No" box, if no information is contained on an attached page. If the document to be recorded is a joint research agreement, enter the name(s) of the party(ies) other than the owner of the patent or patent application as the conveying party(ies).

#### Item 2. Name and Address of Receiving Party(ies).

Enter the name and full address of the first party receiving the interest. If there is more than one party receiving the interest, enter a check mark in the "Yes" box to indicate that additional information is attached. Enter a check mark in the "No" box, if no information is contained on an attached page. If the document to be recorded is a joint research agreement, enter the name(s) of the patent or patent application owner(s) as the receiving party.

#### Item 3. Nature of Conveyance/Execution Date(s).

Enter the execution date(s) of the document. It is preferable to use the name of the month, or an abbreviation of that name, in order that confusion over dates is minimized. Place a check mark in the appropriate box describing the nature of the conveying document. If the "Other" box is checked, specify the nature of the conveyance.

#### Item 4. Application Number(s) or Patent Number(s).

Indicate the application number(s), and/or patent number(s) against which the document is to be recorded. National application numbers must include both the series code and a six-digit number (e.g., 07/123,456), and international application numbers must be complete (e.g., PCT/US91/12345).

Enter a check mark in the appropriate box: "Yes" or "No" if additional numbers appear on attached pages. Be sure to identify numbers included on attached pages as the continuation of Item 4. Also enter a check mark if this Assignment is being filed with a new application.

#### Item 5. Name and Address of Party to whom correspondence concerning the document should be

mailed. Enter the name and full address of the party to whom correspondence is to be mailed.

#### Item 6. Total Applications and Patents involved.

Enter the total number of applications and patents identified for recordation. Be sure to include all applications and patents identified on the cover sheet and on additional pages.

#### Block 7. Total Fee Enclosed.

Enter the total fee enclosed or authorized to be charged. A fee is required for each application and patent against which the document is recorded.

#### Item 8. Payment Information.

Enter the deposit account number and authorized user name to authorize charges.

#### Item 9. Signature.

Enter the name of the person submitting the document. The submitter must sign and date the cover sheet. Enter the total number of pages including the cover sheet, attachments, and document.

This collection of information is required by 35 USC 261 and 262 and 15 USC 1057 and 1060. The information is used by the public to submit (and by the USPTO to process) patent and trademark assignment requests. After the USPTO records the information, the records for patent and trademarks, assignments, and other associated documents can be inspected by the public. To view documents recorded under secrecy orders or documents recorded due to the interest of the federal government, a written authorization must be submitted. This collection is estimated to take 30 minutes to complete, including gathering, preparing, and submitting the form to the USPTO. Any comments on the amount of time you require to complete this form and/or suggestions for reducing this burden, should be sent to the Manager of the Assignment Division, USPTO, P.O. Box 1450, Alexandria, VA 22313-1450. DO NOT SEND FEES OR COMPLETED FORMS TO THIS ADDRESS. SEND TO: Mail Stop Assignment Recordation Services, Director of the USPTO, P.O. Box 1450, Alexandria, VA 22313-1450.

# **Universal License Agreement**

I. Parties and Summary of Terms:
Parties: This agreement is between:
icensor:,
icensee:,
of
Summary: Type of License: 🗌 Exclusive 🗌 Nonexclusive
nvention Title:
Patent Application Ser. Nr.:, Filing Date:
f Exclusive License, minimum number of units to be sold to compute Minimum Annual Royalty (MAR):
NARs start first quarter of
Option Granted: Premium \$ For term of: months
Patent Royalty Rate% 🛛 Know-How Licensed: Know-How Royalty Rate:%
Total Royalty Rate (Patent Royalty Rate plus Know-How Royalty, if applicable):%.
stimated 1st year's sales (units): x Estimated Unit Price \$
x Total Royalty Rate % = Licensing Fee S

- 2. Effective Date: This agreement shall be effective as of the latter of the signature dates below written and shall be referred to as the Agreement of such date.
- 3. Recitals:
  - A. LICENSOR has developed an invention having the above title and warrants that LICENSOR has filed a patent application on such invention in the U.S. Patent and Trademark Office, which patent application is identified by the above title, Serial Number, and Filing Date. LICENSOR warrants that LICENSOR has full and exclusive right to grant this license on this invention and LICENSOR's patent application. If the "Know-How Licensed" box above is checked, LICENSOR has also developed know-how in connection with said invention and warrants that LICENSOR owns and has the right to license said know-how.
  - **B.** LICENSEE desires, if the "Option Granted" box above is checked, to exclusively investigate LICENSOR's above invention for the term indicated. If said "Option Granted" box is not checked, or if said box is checked and LICENSEE investigates LICENSOR's invention for the term indicated and such investigation is favorable, LICENSEE desires to make, use, and sell the products embodying such invention and covered by the claims of LICENSOR's patent application and any patent(s) issuing thereon (hereinafter "Licensed Product").
- 4. If Option Granted: If the "Option Granted" box above is checked, then (A) the patent license grant of Part 5 below shall not take effect except as defined in this part, and (B) LICENSOR hereby grants LICENSEE, for the option premium stated above, an exclusive option to investigate LICENSOR's invention for the term indicated above, such term to commence from the date of this Agreement. LICENSOR will furnish LICENSEE with all information and know-how (if any) concerning LICENSOR's invention in LICENSOR's possession. LICENSEE will investigate LICENSOR's invention for operability, costing, marketing, etc. LICENSEE shall report the results of its investigation to LICENSOR at any time before the end of the option term. If LICENSEE's determination is favorable, it may thereupon exercise this option and the patent license grant of Part 5 below shall become effective. If LICENSEE's determination is unfavorable, then said option shall not be exercised and no patent license grant shall take effect, all rights hereunder shall revert to LICENSOR, LICENSEE shall deliver to LICENSOR all results of its investigations for LICENSOR's benefit, and LICENSEE shall promptly return to LICENSOR all know-how (papers and things) received from LICENSOR or generated by LICENSEE in its investigations.

- 5. Patent License If Option Exercised or If Option Not Granted: If the "Option Granted" box above is checked and LICENSEE has investigated LICENSOR's invention and such investigation is favorable and LICENSEE has exercised its option, or if said box is not checked, then LICENSOR hereby grants to LICENSEE, subject to the terms and conditions herein, a patent license of the type (Exclusive or Nonexclusive) checked above. Such patent license shall include the right to grant sublicenses, to make, have made, use, and sell the Licensed Product throughout the United States, its territories, and possessions. Such patent license shall be under LICENSOR's patent application, any continuations, divisions, continuations-in-part, substitutes, reissues of any patent from any of such applications (hereinafter and hereinbefore LICENSOR's patent application), any patent(s) issuing thereon, and if the "Know-How Licensed" box is checked above, any know-how transferred to LICENSEE.
- 6. If Know-How Licensed: If the "Know-How" box above is checked, LICENSOR shall communicate to LICENSEE all of LICENSOR's know-how in respect of LICENSOR's invention within one month after the date of this Agreement and shall be available to consult with LICENSEE, for up to 80 hours, with respect to the licensed invention and know-how. All travel and other expenses of LICENSOR for such consultation shall be reimbursed by LICENSEE within one month after LICENSOR submits its voucher therefor. LICENSOR makes no warranty regarding the value, suitability, or workability of such know-how. The royalty applicable for such know-how shall be paid, at the rate indicated above, for a minimum of three years from the date of this Agreement if no option is granted, or for three years from the date of exercise if an option is granted and exercised by LICENSOR, and thereafter for so long as LICENSEE makes, uses, or sells Licensed Products and has a share in the United States of at least 15% of the competitive market for Licensed Products.

#### 7. Royalties:

- A. Licensing Fee: Unless the "Option Granted" box above is checked, LICENSEE shall pay to LICENSOR, upon execution of this Agreement, a nonrefundable Licensing Fee. This Licensing Fee shall also serve as an advance against future royalties. Such Licensing Fee shall be computed as follows: (A) Take the Total Royalty Rate in percent, as stated above. (B) Multiply by LICENSEE's Estimate of Its First Year's Sales, in units of Licensed Product, as stated above. (C) Multiply by LICENSEE's Estimated Unit Price of Licensed Product, in dollars, as stated above. (D) The combined product shall be the Licensing Fee, in dollars, as stated above. When LICENSEE begins actual sales of the Licensed Product, it shall certify its Actual Net Factory Sales Price of Licensed Product to LICENSOR in writing and shall either (1) simultaneously pay LICENSOR any difference due if the Actual Net Factory Sales Price of Licensed Product is nore than the Estimated Unit Price, stated above, or (2) advise LICENSOR of any credit to which LICENSEE is entitled if the Actual Net Factory Sales Price of Licensed Product is less than the above Estimated Unit Price. In the latter case, LICENSEE may deduct such credit from its first royalty remittance to LICENSOR, under subpart B below. If an option is granted and exercised under Part 4 above, then LICENSEE shall pay this Licensing Fee to LICENSOR if and when LICENSEE exercises its option.
- **B.** Royalty: If the "Option Granted" box above is not checked, or if said box is checked and LICENSEE has exercised its option under Part 4, LICENSEE shall also pay to LICENSOR a Total Royalty, at the rate stated above. Such royalty shall be at the Patent Royalty Rate stated in Part 1 above, plus, if the "Know-How Licensed" box above is checked, a Know-How Royalty at the Know-How Royalty Rate stated above. Said Total Royalty shall be computed on LICENSEE's Net Factory Sales Price of Licensed Product. Such Total Royalty shall accrue when the Licensed Products are first sold or disposed of by LICENSEE, or by any sub-licensee of LICENSEE. LICENSEE shall pay the Total Royalty due to LICENSOR within one month after the end of each calendar quarter, together with a written report to LICENSOR of the number of units, respective sales prices, and total sales made in such quarter, together with a full itemization of any adjustments made pursuant to subpart F below. LICENSEE's first report and payment shall be made within one month after the end of the first calendar quarter following the execution of this Agreement. No royalties shall be paid by LICENSEE to LICENSOR until after the Licensing Fee under subpart A above has been earned, but LICENSEE shall make a quarterly report hereunder for every calendar quarter after the execution hereof,

whether or not any royalty payment is due for such quarter, except that if an option is granted, LICENSEE shall not make any royalty reports until and if LICENSEE exercises its option.

- **C. Minimum Annual Royalties:** If the "Exclusive" box above is checked, so that this is an exclusive license, then this subpart C and subpart D shall be applicable. But if the "Nonexclusive" box is checked above, then these subparts C and D shall be inapplicable. There shall be no minimum annual royalties due under this Agreement until the "Year Commencing," as identified in Part 1 above. For the exclusivity privilege of the patent license grant under Part 5 above, a Minimum Annual Royalty shall be due beginning with such royalty year and for each royalty year ending on the anniversary of such royalty year thereafter. Such Minimum Annual Royalty shall be equal to the Patent Royalty which would have been due if the "Minimum Number of Units [of Licensed Product] to Be Sold to Compute Minimum Annual Royalty" identified in Part 1 above were sold during such royalty year. If less than such number of units of Licensed Product are sold in any royalty year, then the Patent Royalty payable for the fourth quarter of such year shall be increased so as to cause the Patent Royalties paid for such year to equal said Minimum Annual Royalty. If an option is granted under Parts 1 and 4, then no Minimum Annual Royalties shall be due in any case until and if LICENSEE exercises its option.
- **D.** If Minimum Not Paid: If this part is applicable and if sales of Licensed Product in any royalty year do not equal or exceed the minimum number of units identified in Part 1 above, LICENSEE may choose not to pay the Minimum Annual Royalty under subpart C above. In this case, LICENSEE shall so notify LICENSOR by the date on which the last royalty for such year is due, i.e., within one month after any anniversary of the date identified in Part 1 above. Thereupon the license grant under Part 4 above shall be converted to a nonexclusive grant, and LICENSOR may immediately license others under the above patent.
- E. Most Favored Licensee: If this license is nonexclusive, or if it becomes nonexclusive under subpart D above, then (a) LICENSOR shall not grant any other license under the above patent to any other party under any terms which are more favorable than those which LICENSEE pays or enjoys under this Agreement, and (b) LICENSOR shall promptly advise LICENSEE of any such other grant and the terms thereof.
- F. When No Royalties Due: No Patent Royalties shall be due under this Agreement after the above patent expires or if it is declared invalid by a court of competent jurisdiction from which no appeal can be taken. Also, if LICENSOR's patent application becomes finally abandoned without any patent issuing, then the Patent Royalty under this Agreement shall be terminated as of the date of abandonment. Any Know-How Royalties under Part 6 above shall continue after any Patent Royalties terminate, provided such Know-How Royalties are otherwise due under such Part 6.
- **G. Late Payments:** If any payment due under this Agreement is not timely paid, then the unpaid balance shall bear interest until paid at an annual rate of 10% until the delinquent balance is paid. Such interest shall be compounded monthly.
- H. Net Factory Sales Price: "Net Factory Sales Price" is defined as the gross factory selling price of Licensed Product, or the U.S. importer's gross selling price if Licensed Product is made abroad, less usual trade discounts actually allowed, but not including advertising allowances or fees or commissions paid to employees or agents of LICENSEE. The Net Factory Sales Price shall not include (1) packing costs, if itemized separately, (2) import and export taxes, excise and other sales taxes, and customs duties, and (3) costs of insurance and transportation, if separately billed, from the place of manufacture if in the U.S., or from the place of importation if manufactured abroad, to the customer's premises or next point of distribution or sale. Bona fide returns may be deducted from units shipped in computing the royalty payable after such returns are made.
- 8. Records: LICENSEE and any of its sublicensees shall keep full, clear, and accurate records with respect to sales subject to royalty under this Agreement. The records shall be made in a manner such that the royalty reports made pursuant to Part 7B can be verified. LICENSOR, or its authorized agent, shall have the right to examine and audit such records upon reasonable notice during normal business hours, but not more than twice per year. In case of any dispute as to the sufficiency or accuracy of such records, LICENSOR may have

any independent auditor examine and certify such records. LICENSEE shall make prompt adjustment to compensate for any errors or omissions disclosed by any such examination and certification of LICENSEE's records. If LICENSOR does not examine LICENSEE's records or question any royalty report within two years from the date thereof, then such report shall be considered final and LICENSOR shall have no further right to contest such report.

**9. Sublicensees:** If LICENSEE grants any sublicenses hereunder, it shall notify LICENSOR within one month from any such grant and shall provide LICENSOR with a true copy of any sublicense agreement. Any sublicensee of LICENSEE under this Agreement shall be bound by all of the terms applying to LICENSEE hereunder and LICENSEE shall be responsible for the obligations and duties of any of its sublicensees.

#### **10. Patent Prosecution:**

- A. Domestic: LICENSOR shall, at LICENSOR's own expense, prosecute its above U.S. patent application, and any continuations, divisions, continuations-in-part, substitutes, and reissues of such patent application or any patent thereon, at its own expense, until all applicable patents issue or any patent application becomes finally abandoned. LICENSOR shall also pay any maintenance fees which are due on any patent(s) which issue on said patent application. If for any reason LICENSOR intends to abandon any patent application hereunder, it shall notify LICENSEE at least two months in advance of any such abandonment so as to give LICENSEE the opportunity to take over prosecution of any such application and maintenance of any patent. If LICENSEE takes over prosecution, LICENSOR shall cooperate with LICENSEE in any manner LICENSEE requires, at LICENSEE's expense.
- **B.** Foreign: LICENSOR shall have the opportunity, but not the obligation, to file corresponding foreign patent applications to any patent application under subpart A above. If LICENSOR files any such foreign patent applications, LICENSOR may license, sell, or otherwise exploit the invention, Licensed Product, or any such foreign application in any countries foreign to the United States as it chooses, provided that LICENSOR must give LICENSEE a right of first refusal and at least one month to exercise this right before undertaking any such foreign exploitation. If LICENSOR chooses not to file any corresponding foreign applications under this part, it shall notify LICENSEE at least one month prior to the first anniversary of the above patent application so as to give LICENSEE the opportunity to file corresponding foreign patent applications if it so chooses.
- **C.** If Licensee Acts: If LICENSEE takes over prosecution of any U.S. patent application under subpart A above, and LICENSEE is successful so that a patent issues, then LICENSEE shall pay LICENSOR royalties thereafter at a rate of 75% of the royalty rate and any applicable minimum under Part 7C above and LICENSEE shall be entitled to deduct prosecution and maintenance expenses from its royalty payments. If LICENSEE elects to prosecute any foreign patent applications under subpart B above, then LICENSEE shall pay LICENSOR royalties of 50% of the royalty rate under Part 7 above for any applicable foreign sales, less all foreign prosecution and maintenance expenses incurred by LICENSEE.
- **11. Marking:** LICENSEE shall mark all units of Licensed Product, or its container if direct marking is not feasible, with the legend "Patent Pending" until any patent(s) issue from the above patent application. When any patent(s) issue, LICENSOR shall promptly notify LICENSEE and thereafter LICENSEE shall mark all units of Licensed Product which it sells with proper notice of patent marking under 35 U.S.C. Section 287.
- 12. If Infringement Occurs: If either party discovers that the above patent is infringed, it shall communicate the details to the other party. LICENSOR shall thereupon have the right, but not the obligation, to take whatever action it deems necessary, including the filing of lawsuits, to protect the rights of the parties to this Agreement and to terminate such infringement. LICENSEE shall cooperate with LICENSOR if LICENSOR takes any such action, but all expenses of LICENSOR shall be borne by LICENSOR. If LICENSOR recovers any damages or compensation for any action it takes hereunder, LICENSOR shall retain 100% of such damages. If LICENSOR does not wish to take any action hereunder, LICENSOR shall also have the right, but not the obligation, to take any such action, in which case LICENSOR shall cooperate with LICENSEE, but all of LICENSEE's expenses shall be borne by LICENSEE shall receive 75% of any damages or

compensation it recovers for any such infringement and shall pay 25% of such damages or compensation to LICENSOR, after deducting its costs, including attorney fees.

#### 13. Disclaimer and Hold Harmless:

- **A. Disclaimer of Warranty:** Nothing herein shall be construed as a warranty or representation by LICENSOR as to the scope or validity of the above patent application or any patent issuing thereon.
- **B. Product Liability:** LICENSEE shall hold LICENSOR harmless from any product liability actions involving Licensed Product.
- **14. Term:** The term of this Agreement shall end with the expiration of the last of any patent(s) which issues on LICENSOR's patent application, unless terminated sooner for any reason provided herein, or unless know-how is licensed, in which case the terms of Part 6 shall cover the term of this Agreement.
- **15. Termination:** This Agreement may be terminated under and according to any of the following contingencies:
  - A. Default: If LICENSEE fails to make any payment on the date such payment is due under this Agreement, or if LICENSEE makes any other default under or breach of this Agreement, LICENSOR shall have the right to terminate this Agreement upon giving three months' written Notice of Intent to Terminate, specifying such failure, breach, or default to LICENSEE. If LICENSEE fails to make any payment in arrears, or otherwise fails to cure the breach or default within such three-month period, then LICENSOR may then send a written Notice of Termination to LICENSEE, whereupon this Agreement shall terminate in one month from the date of such Notice of Termination. If this Agreement is terminated hereunder, LICENSEE shall not be relieved of any of its obligations to the date of termination and LICENSOR may act to enforce LICENSEE's obligations after any such termination.
  - **B.** Bankruptcy, Etc.: If LICENSEE shall go into receivership, bankruptcy, or insolvency, or make an assignment for the benefit of creditors, or go out of business, this Agreement shall be immediately terminable by LICENSOR by written notice, but without prejudice to any rights of LICENSOR hereunder. This paragraph shall not apply so long as LICENSEE continues to pay royalties on time under Part 7, subpart B or C.
  - C. Antishelving: If LICENSEE discontinues its sales or manufacture of Licensed Product without intent to resume, it shall so notify LICENSOR within one month of such discontinuance, whereupon LICENSOR shall have the right to terminate this Agreement upon one month's written notice, even if this Agreement has been converted to a nonexclusive grant under Part 7D above. If LICENSEE does not begin manufacture or sales of Licensed Product within one and one-half years from the date of this Agreement or the date of its option exercise if an option is granted, or, after commencing manufacture and sales of Licensed Product, discontinues its manufacture and sales of Licensed Product for one and one-half years, LICENSOR shall have the right to terminate this Agreement upon one months' written notice, unless LICENSEE can show that it in good faith intends and is actually working to resume or begin manufacture or sales, and has a reasonable basis to justify its delay. In such case LICENSEE shall advise LICENSOR in writing, before the end of such one-and-one-half-year period, of the circumstances involved and LICENSEE shall thereupon have up to an additional year to resume or begin manufacture or sales. It is the intent of the parties hereto that LICENSOR shall not be deprived of the opportunity, for an unreasonable length of time, to exclusively license its patent if LICENSEE has discontinued or has not commenced manufacture or sales of Licensed Product. In no case shall LICENSOR have the right to terminate this Agreement if and so long as LICENSEE is paying LICENSOR minimum annual royalties under Part 7C above.
- **16. Notices:** All notices, payments, or statements under this Agreement shall be in writing and shall be sent by first-class certified mail, return receipt requested, postage prepaid, to the party concerned at the above address, or to any substituted address given by notice hereunder. Any such notice, payment, or statement shall be considered sent or made on the day deposited in the mails. Payments and statements may be sent by ordinary mail.
- **17. Mediation and Arbitration:** If any dispute arises under this Agreement, the parties shall negotiate in good faith to settle such dispute. If the parties cannot resolve such dispute themselves, then either party may submit the dispute to mediation by a mediator approved by both parties. The parties shall both cooperate

with the mediator. If the parties cannot agree to any mediator, or if either party does not wish to abide by any decision of the mediator, then they shall submit the dispute to arbitration by any mutually acceptable arbitrator. If no arbitrator is mutually acceptable, then they shall submit the matter to arbitration under the rules of the American Arbitration Association (AAA). The arbitration shall take place in \_\_\_\_\_\_

(City and State) and the law of (State) shall apply. Under any arbitration, both parties shall cooperate with and agree to abide finally by any decision of the arbitration proceeding. If the AAA is selected, the arbitration shall take place under the auspices of the nearest branch of the AAA to the other party. The costs of the arbitrator shall be advanced by all of the parties or in accordance with Part 3 above and the arbitrator may make any allocation of arbitration costs he or she feels is reasonable. The final costs of the arbitration proceeding shall be borne according to the decision of the arbitrator, who may apportion costs equally, or in accordance with any finding of fault or lack of good faith of either party. The arbitrator's award shall be nonappealable and may be entered as a judgment by the prevailing party in any court of record and shall be enforceable in any court of competent jurisdiction.

- 18. Assignment: The rights of LICENSOR under this Agreement shall be assignable or otherwise transferrable, in whole or in part, by LICENSOR and shall vest LICENSOR's assigns or transferees with the same rights and obligations as were held by LICENSOR. This Agreement shall be assignable by LICENSEE to any entity that succeeds to the business of LICENSEE to which Licensed Products relate or to any other entity if LICENSOR's permission is first obtained in writing.
- **19. Jurisdiction and Venue:** This Agreement shall be interpreted under the laws of LICENSOR's state, as given in Part 1 above. Any action related to this Agreement shall be brought in the county of LICENSOR'S above address; LICENSEE hereby consents to such venue.
- **20. Nonfrustration:** Neither party to this Agreement shall commit any act or take any action which frustrates or hampers the rights of the other party under this Agreement. Each party shall act in good faith and engage in fair dealing when taking any action under or related to this Agreement.
- **21. No Challenge:** LICENSEE has investigated the validity of LICENSOR's patent and shall not challenge, contest, or impugn the validity of such patent.
- **22. Rectification:** In case of any mistake in this Agreement, including any error, ambiguity, illegality, contradiction, or omission, this Agreement shall be interpreted as if such mistake were rectified in a manner which implements the intent of the parties as nearly as possible and effects substantial fairness, considering all pertinent circumstances.
- **23. Entire Agreement:** This Agreement sets forth the entire understanding between the parties and supersedes any prior or contemporaneous oral understandings and any prior written agreements.
- 24. Signatures: The parties, having carefully read this Agreement and having consulted or having been given an opportunity to consult counsel, have indicated their agreement to all of the above terms by signing this Agreement on the respective dates below indicated. LICENSEE and LICENSOR have each received a copy of this Agreement with both LICENSEE's and LICENSOR's original ink signatures thereon.

Licensor:	Date:
Print Licensor's Name:	
Licensee:	Date:
Print Licensee's Name:	

# 8

# Forms Available at the PTO Website

Appeal (Notice of) to Board of Patent Appeals and Interferences	PTO/SB/31
Assignment Recordation Cover Sheet	PTO-1595
Certificate of Correction Form to Correct Error In Patent	PTO/SB/44
* Correspondence Address, Change of, Patent	PTO/SB/123
* Correspondence Address, Change of, Patent Application	PTO/SB/122
* Credit Card Payment Form (CCPF)	PTO-2038
* Customer Number, Request for	PTO/SB/125
* Customer Number, Request for Address Change in Existing	PTO/SB/124
† Application Data Sheet	PTO/SB/14
Design Application, Request for Expedited Exam (Rocket Docket)	PTO/SB/27
* Design Patent Application Transmittal	PTO/SB/18
Disclaimer in Patent	PTO/SB/43
Express Abandonment Under 37 CFR 1.138	PTO/SB/24
Express Abandonment, Petition for, to Avoid Publication	PTO/SB/24a
Extension of Time Petition to Reply to Office Action	PTO/SB/22
Fax Transmission Certificate (Separate From Paper Transmitted)	PTO/SB/97

\* Form is fillable online and can be printed with entered data but is not savable as a computer file with entered data, except as a PDF using a save-to-PDF conversion program such as CutePDF.

† Form is fillable online and savable as a computer file with entered data. Data can be edited in computer file.

Fee Determination for Patent Application or Amendment	PTO/SB/06
† Information Disclosure Statement (IDS) in Patent Application	PTO/ SB/08a&b
Invention Promoter Complaint	PTO/SB/2048
Mailing Certificate (Separate From Paper Transmitted)	PTO/SB/92
Maintenance Fee Transmittal	PTO/SB/45
Maintenance Fee Unavoidably Delayed— Petition to Accept Late	PTO/SB/65
† Maintenance Fee Unintentionally Delayed—Petition to Accept Late	PTO/SB/66
† Maintenance Fee Unintentionally Delayed—Petition to Accept Late—to be filed by EFS-Web only	EFS-Web PTO/ SB/66
Multiple Dependent Claim Fee Calculation Sheet	PTO/SB/07
Nonpublication Request	PTO/SB/35
Nonpublication Request, Request to Rescind, + Not. of For. Filing	PTO/SB/36
* Oral Hearing Before Board of Patent Appeals & Interf., Request for	PTO/SB/32
Order Form for Service or Document— Charge to CCPA	PTO/SB/91
* Patent Application (Utility) Transmittal	PTO/SB/05
† Patent Application Data Sheet	PTO/SB/14
* Patent Application Declaration (Additional Inventors)	PTO/SB/02
Patent Application Fee Transmittal	PTO/SB/17
Petition Fee Transmittal	PTO/SB/17p
Petition for Extension of Time Under 37 CFR 1.136(b)	PTO/SB/23

† Petition to Make Special Under Accelerated Exam Program	PTO/SB/28
† Petition to Make Special Based on Age	PTO/SB/130
Plant Patent Application Declaration	PTO/SB/03
Plant Patent Application Transmittal	PTO/SB/19
Pre-Appeal Brief Request for Review	PTO/SB/33
Prior Art Citation in a Patent File	PTO/SB/42
† Provisional Patent Application (PPA) transmittal or cover sheet	PTO/SB/16
† RCE (Request for Continued Examination) Transmittal	PTO/SB/30
Reexamination, Ex Parte, Request for	PTO/SB/57
Reexamination, Inter Partes, Request for	PTO/SB/58
Reissue Application Declaration	PTO/SB/51
Reissue Application, Supplemental Declaration to Correct Errors	PTO/SB/51S
Reissue Application—Consent of Assignee	PTO/SB/53
Reissue Patent Application Fee Transmittal	PTO/SB/56

\* Form is fillable online and can be printed with entered data but is not savable as a computer file with entered data, except as a PDF using a save-to-PDF conversion program such as CutePDF.

+ Form is fillable online and savable as a computer file with entered data. Data can be edited in computer file.

* Reissue Patent Application Transmittal	PTO/SB/50
Reissue Patent Application, Statement re Loss of Original Patent	PTO/SB/55
Request for Continued Examination (RCE) Transmittal	PTO/SB/30
Revival of Abandoned Appn.—Failure to Notify of Foreign Filing	PTO/SB/64a
Statutory Invention Registration, Request for	PTO/SB/94
Supplemental Declaration for Utility or Design Patent Application	PTO/SB/04
Terminal Disclaimer to Accompany Petition (No Period Specified)	PTO/SB/63
Terminal Disclaimer to Accompany Petition (Period Specified)	PTO/SB/62
Terminal Disclaimer—Double Patenting Rejection on Pending Appn.	PTO/SB/25
Terminal Disclaimer—Double Patenting Rejection on Prior Patent	PTO/SB/26
Transmittal Form for General Use	PTO/SB/21
Unavoidably Abandoned Application, Petition for Revival	PTO/SB/61
Unintentionally Abandoned Application, Petition for Revival	PTO/SB/64
Utility or Design Patent Application Declaration	PTO/SB/01

# Index

# A

"A," correct use of, 202, 234–235, 243, 244, 250, 251 A4 size drawing boards, 261 A4 size paper, 257, 259, 260, 261, 269-270 for international application, 328, 329 Abandonment, 105 access to abandoned application, 176 by amendment being lost in mail, 387 after continuation-in-part is filed, 406, 407 after continuation is filed, 402 on discovery of prior art, 345 after final Office Action, 390, 391, 394 by forgetting to rescind NPR, 278, 332 Notice of, 394 by not replying to Office Action, 342, 345, 351, 397-398 of parent of divisional application, 405 reviving application after, 332, 397-398 Statutory Invention Registration and, 395 substitute application following, 409 trade secret and, 175, 176 Abbreviations, 451-452 Abstract finaling of, 269, 270 Inventor's Commandment and, 180 in patent search, 135, 141, 143, 151, 154, 156, 159 of Provisional Patent Application, 61, 71, 72, 73, 74

reviewing draft of, 205-206 of sample patent application, 219 of Statutory Invention Registration, 395, 408 as summary of specification, 182, 205, 276 writing of, 205, 209 Abstract ideas, 15, 96, 98, 238 Accelerated Examination Program (AEP), 293, 295 Accidental inventions, 37-38 Acknowledgment Receipt, in electronic filing, 74, 286 Information Disclosure Statement and, 288 Acrobat Reader, 274, 286 Actual reduction to practice, 48, 58 Addresses change of, 342 maintenance fees and, 420 of corresponding individual, 275, 278 of PTO, 482 Adobe Acrobat Reader, 274, 286 ADS. See Application Data Sheet (ADS) Advantages of embodiments, 180, 187, 204-205, 206 in sample patent application, 217-218 Advantages of invention discussed in specification, 182, 199, 213 entered in notebook, 51, 53 as limiting statements to avoid, 180, 199, 204-205 in marketability assessment, 81-87 Advertising copyright on, 22 for mail order distribution, 315 of patent for sale, 415

touting patent in, 416 trademark used in, 20 unfair competition and, 29 See also Publicity Advertising slogans, 17, 21, 29 Advisory action, from examiner, 391 AEP (Accelerated Examination Program), 293, 295 Aerospace inventions, 396 African Regional Intellectual Property Organization (ARIPO), 320, 322 Agents. See Patent agents Agent's exam, given by PTO, 17 Age of inventor, and Petition to Make Special, 293, 295, 297 Aggregates. See Compositions of matter Aggregations claims for, 237 obviousness of, 113 See also Combinations AIDS, inventions related to, 295 Algorithms patentability and, 15, 23, 96, 98, 238 - 239See also Software; Software patents Allowability, Notice of, 341, 389 Allowance Notice of (N/A), 183, 341, 386, 389, 390, 429 reasons for, in examiner's statement, 389 Alterna-TIFF viewer, 140, 162, 163, 166 Alternative embodiments, 204, 205, 216 Amendments, 183 after allowance, 389 checklist for, 388 to claim benefit of PPA, 278 to claims. See Claims, amendments to defined, 341

in divisional application, 405 to drawings, 183, 370-371, 381-382, 385-386, 389 entered for appeal, 348, 391 faxing to PTO, 347, 386-387, 388, 397 after final Office Action, 390, 391, 393 First Action Interview Pilot Program and, 286, 341 format for, 365, 379, 386, 388 insignificant, to please examiner, 363 interview with examiner and, 345, 363, 389 Inventor's Commandment about, 338 mailing, 386-387, 397 newly discovered prior art and, 342 paragraph numbers in, 365, 386 patentability and, 398 planning outline of, 364-365 Preliminary, before Office Action, 348 in divisional application, 405 remarks section of, 364-365, 379-385, 389 authorities for, 349 in RCE filing, 404-405 sample, 371-377 with request for continued examination, 393, 404-405 as response to every point in OA, 347 to specification, 183, 347, 364, 365, 381 after allowance, 389 summary, 398 Supplemental, before next OA, 348 Supplemental Declaration regarding, 389, 390 timing deadlines for sending, 342 missed deadline, 397-398 of response to, 342 typing, 386 v. response, 341, 363 voluntary, 348, 385-386 See also Office Action (OA) Amino acid sequence. See Biotechnology sequence

Amusing inventions, 101 Animals, utility patents on, 10, 100 Antecedents, in claims, 234-235, 243, 356, 363 Anticipation, 106, 151, 152 Anticybersquatting Consumer Protection Act, 21 Anti-recapture rule, 407 Antishelving clause, 447 Antitrust law, 416, 432 Apparatus (machine) claims, 225, 229-230, 243, 244, 246-247, 250, 251, 395 preamble to, 241 See also Machine patents Appeals, 390, 392, 393 amendment entered for, 348, 391 to CAFC, 392, 430-431 faxing of, 347 fees for, 475 of reexamination decision, 431 rejections and, 348-349, 350 term adjustment based on, 389, 393 tough or inexperienced examiners and, 343 Application. See Patent application Application Data Sheet (ADS), 182, 274, 276, 285 for design patent application, 298, 300 for divisional application, 405 for Provisional Patent Application, 59, 61, 72, 73, 74, 76 Application number. See Serial number of application Application Size Fee, 281 Arbitration of disputes with employer, 440 with infringer, 432 with licensee, 447 ARIPO (African Regional Intellectual Property Organization), 320, 322 Artesyn Tech, Power-One v., 240 Articles, grammatical, 202, 234-235, 243, 250, 251 Articles, technical. See Periodicals; Technical articles Articles of manufacture (manufactures), 95, 99-100 claims for, 230, 241 linked product claims, 395

designs as, 298 sketches of, 193 unobviousness based on ease of manufacture, 116 Art Unit, 288, 349, 351. See also Examining group ASCII files, 188, 189, 203 Asexually reproducible plants. See Plant patent Assignment, 440-443 by competing inventors to same assignee, 105 of continuation applications, 441 electronic filing of, 287, 441, 443 to employer, 438-441 of license rights by licensee, 443, 447 lump-sum payment for, 448 partial, 441 of Provisional Patent Application, 441 recording with PTO, 281, 287, 293, 441, 443 of reissue patent, 441 searching for patents by assignee, 162 small-entity status and, 276 for biotechnology invention, 295 summary, 449 See also Manufacturers; Marketing of invention; Sale of patent rights Assumptions incorrect, about patent law, 118 in inventing process, 40 Attorney docket number, 72, 275, 276, 278 for electronic filing, 285 Attorneys. See Patent attorneys Automated Search Tool. See EAST (Examiner Automated Search Tool) Automotive products, marketing of, 310 B

Bacteria, 10. See also Microorganisms BAPI (Board of Appeals and Patent Interferences), 390, 392, 393, 394 Bilski, In re, 97 Bilski v. Kappos, 5, 96, 97, 98, 229, 238-239, 251 Biotechnology, as hot area for inventing, 37

Biotechnology patents explaining in specification, 202 infringement of, 417 Petition to Make Special, smallentity, 295 Biotechnology sequence, 181, 187-188, 189, 198, 205, 219 transmittal letter and, 276 See also DNA; Genes Boat hull designs, 22 Books as prior art, 151, 152, 183-184 of use to inventors, 456-458 Boolean logic of claims, 140, 232, 243-244 in patent searching, 139, 140, 142, 163, 165, 166 Brainstorming, 40-41 Brand names. See Trademark Breaking a patent, 428, 432 Bristol board, 257, 261, 264, 269 amending drawings on, 386 Brochures, drawings for, 259 Brokers. See Invention developers Building and testing, 89-90 confidentiality in, 49 date of, 102, 103 documentation of, 12, 45, 46, 48, 52, 53, 56, 59, 61 interference and, 395 marketability evaluation and, 85 priority and, 48 Provisional Patent Application and, 56-57, 57-58, 59, 75 reasons for, 48 witnesses to, 46, 54, 56, 58 workshops for assistance with, 90 See also Model maker; Working model (prototype) Business, information sources on, 457-458 Business method patents, 10, 97, 98–99, 188-189, 190 claims in, 228, 229 foreign, 326 recent Supreme Court decision and, 15, 97, 189 Business name, unfair competition and, 17, 29 Business plan, 314, 315

# C

CAD (computer-aided drafting or design), 257, 259, 261, 264, 267, 268, 269 amending drawings with, 386 CAFC (Court of Appeals for Federal Circuit), 385, 392, 421, 430-431, 449-450 Canadian patent law, 326 Cancer, inventions related to, 295 Case law, 349 CASSIS (Classification and Search Support Information System), 148, 151, 157 CCPF. See Credit Card Payment Form (CCPF) CD-ROM CASSIS on, 148, 157 in patent application, 181, 188, 189, 198, 203, 276 Celebrity endorsement, 317 Certificate of Correction, 413-414 Certificate of Facsimile Transmission, 387, 397 Certificate of Mailing for amendment, 387 after extension, 397 for Issue Fee Transmittal, 390 for maintenance fee, 420 not used for continuation, 393, 403 for request for continuing examination, 404 Certificate of patentability, 431 Certificate of unpatentability, 431 Certification marks, 18 CFR (Code of Federal Regulations), 5, 92, 330. See also specific rule number, under Rule Chakrabarty case, 97 Change of address, 342 maintenance fees and, 420 Check, to Commissioner for Patents, 281 Chemical compositions drawings related to, 193 statutory class of, 100 as trade secrets, 26, 27 unobviousness of, 113 Chemical processes explaining in specification, 202 flowchart of, 193, 260

Chemicals explaining in specification, 185, 202 patentability of, 100 trademarked, used in invention, 188, 203 CIP (continuation-in-part), 400, 401, 406-408 cross-reference to, in application, 198 new embodiment and, 342 new matter and, 338, 346, 406 Citizenship, on Patent Application Declaration, 275 stateless applicant and, 343 Claim chart, 251 Claims, 225-254 in Accelerated Examination Program, 295 allowance of, 341, 385 amendments to, 183, 347, 348-349, 361, 363-365, 379, 384-385 after allowance, 389 canonical format for, 450 design changes and, 364 doctrine of equivalents and, 246, 348, 381, 423 entered for appeal, 391 file wrapper estoppel and, 423 after final Office Action, 391 First Action Interview Pilot Program and, 286, 341 format for, 365, 379, 386, 388, 450 number of claims and, 387, 389 outline of, 364-365 renumbering, 379 successful sample, 365, 366-378 suggested by examiner, 346 Supplemental Declaration and, 389, 390 voluntary, 348 attorney words to use in, 244 Boolean logic of, 140, 232, 243-244 broad, 225, 231, 232-233, 234 amendments and, 363, 364 basic principle of, 249 dependent claims and, 246 drafting of, 240-241, 242, 244, 245 canceling, 347, 379, 390, 391 in reexamination decision, 431

in request for continuing examination, 404 common misconceptions regarding, 231-232 completeness of, 236 of continuation application, 393, 403-404 copied for purpose of interference, 433 court decisions creating difficulties for, 431, 450 defined, 225 dependent. See Dependent claims designing around, 428 of design patent, 292, 294, 298 differentiation of, 245, 248 disjunctive expressions in, 237, 251 doctrine of equivalents and, 122, 233, 246, 348, 381, 423 drafting of additional sets of, 249-250 checklist for, 250, 251 dependent claims, 245-249, 251 helpful techniques for, 242-245 main claim, 240-242 novelty and, 185, 226, 227, 229, 233, 246, 250, 359 drawings in support of, 225, 238, 261, 386 examiner's writing of, 225, 234, 278, 341, 365, 385 European, 321 finaling of, 269, 270 in foreign filing, 321, 322, 330 amendments to, 379 reference numerals in, 243 format of, 227, 228, 240, 241, 251, 252 for dependent claims, 247, 249 page layout, 269, 270 functional, 235-236, 245, 248, 251 grammatical articles in, 202, 234-235, 243, 250, 251 independent. See Independent claims infringement and, 15, 151, 152, 225, 231-233, 240 dependent claims and, 240, 246, 248, 422, 429 invalidation of patent and, 432

product clearance and, 427, 428-429 reexamination and, 431 what to do in case of, 421-422, 423, 425 in interference, 394 inventor must supply at least one, 225, 234 Inventor's Commandments about, 225 Jepson claims, 227, 243 joint inventors and, 436, 437 law regarding, 226-227 limiting statements and, 180 linking, 395 for machines (apparatus), 225, 229-230, 243, 244, 246-247, 250, 251, 395 preamble to, 241 meaning of terms in, court decision on, 431 means clauses in. See Means clauses for methods (processes), 225, 228-229 with apparatus (machine) claims, 244, 246-247, 250, 251, 395 dependent, 246-247, 251 gerunds in, 244, 250 preamble to, 241 monopoly defined by, 415 for more than one embodiment, 395-396 negative limitations in, 237 number of, 227, 231, 237, 250, 350 in Accelerated Examination Program, 295 amendment and, 387, 389 fees and, 278, 281 new rules on, 3 objections to features of, 348 in Official Gazette, 153, 156 padding of, 245 as part of specification, in statutory sense, 276 patent number marking and, 415 in patent search, 141, 151, 153, 156 in PCT application, 322 precision in, 9, 234-235, 384-385 prior art and, 151, 152, 153, 155, 225, 226, 233-234, 240, 242, 250 with dependent claims, 245

professional help with, 341 prolixity in, 236, 245 in Provisional Patent Application, 61, 70-71, 72, 73, 74, 76 of reissue application, 400, 407, 408 rejection of, 183, 226, 234, 237, 238, 245 dealing with, 357-365, 381-385 defined, 348 after first amendment, 390, 391 in first Office Action, 340, 347, 348, 349, 352, 353, 356, 357 is not personal, 343-344, 350 relative terms in, 240 renumbering, 379 with request for continuing examination, 404-405 restrictions required by PTO, 395-396, 405 samples of, 227-231, 252-254 scope of, 187, 196, 202, 204-205, 225, 231, 249 in separate subclasses, 395 short, 228, 245 in software patents, 99, 228-229, 230, 236, 238-239 specification and, 185, 200, 204-205, 209, 225, 226, 227, 236, 237 in Accelerated Examination Program, 295 in continuation-in-part, 408 meaning of terms and, 225, 288, 431 means clauses and, 232-233, 236, 239, 250 Section 112 rejections and, 385 structural clauses in, 251 summary, 250 technical requirements of, 234-240 techniques for writing of, 242-245 unpatentability standard for, 288 of weak patent, 116 Claims trap, 151, 358 Classes of continuation application, 403 of your application, 394 See also Classification searches; Classification system of PTO; Statutory classes Classification Definitions, 145, 148, 150, 151, 153

Classification searches, 124, 139, 140, 142, 144–151, 153, 154, 162 hybrid approach using, 143 at PTDL, 156 PTO facilities for, 143, 144 search tips for, 166 to supplement keyword search, 163 Classification system of PTO, 144-145, 147-151, 153 CASSIS and, 148, 151, 157 computer searching and, 139, 140, 162 for designs, 148 Classified military applications, 325, 339 Closed claim, 243 Code of Federal Regulations (CFR), 5, 92, 330. See also specific rule number, under Rule Co-inventors. See Joint inventors Collective marks, 18 Color drawings or photos, 257 Colors of elements in ramifications, 205 as trademarks, 18 Combinations aggregations, 113, 237 marketability of, 86 novelty of, 107 old, 237 unobviousness and, 110, 113-116, 356, 362, 363, 365, 382, 383-384 Command, in computer searching, 141 Commercial success Declaration Under Rule 132 and, 346, 384 patentability search and, 121, 122 rarity of, 170, 177 timing in relation to patent, 86 unobviousness and, 108, 109, 112, 361 Commercial use or sale of invention manufacture/distribution by inventor, 175-176, 308, 314-317, 416 non-manufacturing patentee and, 426 one-year rule and. See One-year rule prior user's rights and, 28, 176 by someone else before you file, 288

See also Marketing of invention; Sale of patent rights; Test marketing Commercial viability evaluation on abandonment of application, 394 conclusion of, 90-91 consultation for, 87-89 fee-based services for, 88 options based on, 170-178 patentability and, 95 positive and negative factors in, 81-87, 313 purpose of, 80 research for, 87-88 starting on small scale, 81 summary, 91 See also Test marketing Commissioner of Patents and Trademarks, petitions to, 392, 409, 475 Commodities, 86 Common law, of unfair competition, 28 - 29Common law trademark, 20 Competitors choice to file patent application and, 176 marketability and, 84, 86 patent pending period and, 339-340 See also Designing around a patent; Infringement of patent; Reverse engineering; Unfair competition Components. See Machine shops; Materials; Parts of invention Compositions of matter, 95, 100 claims for, 230-231, 241 photomicrograph of, 257 "Comprising" v. "consisting," 243 Computer-aided drafting or design (CAD), 257, 259, 261, 264, 267, 268, 269 amending drawings with, 386 Computer-generated symbol, design patent for, 298 Computer printouts affixed in notebook, 53 of computer-designed invention, 56 Computer-related inventions patent application for, 188-189, 190 See also Software; Software patents Computer searching, 124, 139-143

alternative terms in, 142, 166 available resources for, 124, 140-141, 166-167, 455-456 Delphion system, 141, 143, 164 Google Patents, 140, 141, 153, 159, 162, 163 PTO system, 140, 162-166 Boolean logic in, 139, 141, 142, 163, 165, 166 combined with PTDL search, 143 of foreign patents, 124, 140, 141, 154, 162, 166 limitations of, 139, 163 by PTO examiners, 140. See also EAST of software patents, 159 terminology of, 141-142 tips for, 166 working backward and forward from, 142–143 See also Classification searches; Keyword searches; Patent search Computer simulation, as prototype, 81, 89, 309 Confidentiality in building and testing, 49 18-month publication system and, 396 email communications and, 347 with manufacturer, 311-312 with model maker, 309 of patent applications, 12, 26, 176 during pending status, 176, 284, 338, 339 with searcher, 127 See also Nondisclosure agreement (NDA); Public use or disclosure; Trade secrets; Witnesses Confirmation Number, in Electronic Filing System, 74, 286, 338, 339 Connectors, Boolean, 142, 166. See also Boolean logic "Consisting" v. "comprising," 243 Conspicuous consumption, 84 Constitution, U.S., 96 Constructive reduction to practice, 48, 103 Consultants in marketability evaluation, 87-89 model maker as, 90

Consultant's Work Agreement, 90, 309, 437 Contingent-fee intermediary, 306, 308, 316 Contingent-fee litigator, 422-423, 424, 433-434, 449 commercial viability of invention and, 87 Continuation applications, 390, 393, 400, 401, 402-404 assignment of, 441 continuation-in-part of, 407 division of, 405 new rules on, 3 Petition to Make Special in, 295 Continuation-in-part (CIP), 400, 401, 406 - 408cross-reference to, in application, 198 new embodiment and, 342 new matter and, 338, 346, 406 Continuing applications, 400. See also Extension applications Contributory infringement, 423-424 Convention. See Paris Convention Conveyance, 293 Copyright, 17, 21-25 creations covered by, 22, 30 defined, 22 infringement of, 22, 23, 24-25 of labels and instructions, 17, 24, 25, 174 overlap with patent rights, 23-24, 25 patents rarely covered by, 184 registration of, 22-23, 25 of shapes or designs, 23-24, 25 of specification or drawings, 203 summary, 32 v. design patent, 24, 25 Copyright notice, 22, 24-25 in specification or drawings, 203 Correction, Certificate of, 413-414 Correspondence address, 275, 278 Corresponding inventor, 275, 278, 281 Cost disposability of invention and, 111 marketability of invention and, 82, 83, 89 Country codes, on Information Disclosure Statement, 288 Coupons, for patent copies, 153

Court of Appeals for Federal Circuit (CAFC), 385, 392, 421, 430-431, 449-450 Cover sheet or cover letter, for Provisional Patent Application, 59, 61, 72, 73, 74, 75, 76 Creativity, techniques of, 39-41 Credit Card Payment Form (CCPF) for Provisional Patent Application, 74, 75, 76 for recording assignment, 443 for regular patent application, 280, 281 Cross-licensing, 16, 152, 416 **Cross-references** in design patent application, 294, 298 in PTO classification, 148, 151, 153, 159 in utility patent application, 196, 198, 276, 278, 405, 408 Cross-section lines, 193, 194, 262-263 Customer Number, 72, 275, 357 for eFiler, 73, 74, 284, 285 Customs and Border Protection, U.S., trademark registration system, 31, 425 CutePDF, 73, 74, 261, 285 Cybersquatting, 21

# D

Damages for false patent number marking, 415 Damages from infringer, 415, 420, 421, 424-425, 431, 449 Databases. See Computer searching, available resources for Data Sheet. See Application Data Sheet (ADS) Date of invention defined, 102-103 keeping secret from searcher, 127 prior art and, 103, 104, 106, 349, 358 Dates official, of PTO, 346 writing on incoming and outgoing papers, 256, 282, 340-341 year-month-day format for, 103 See also Deadlines; Filing date; Issue date Daydreams, creative, 40

Day job, not giving up, 170, 177 DDP (Document Disclosure Program), 56 Deadlines, 13 extensions of, 391, 397 fees for, 475 request for continued examination and, 404 foreign filing and, 325, 330 for Information Disclosure Statement, 340 for maintenance fees, 418-420 missed, reviving application after, 397-398 reference chart, 485-486 for replying to Office Actions, 342, 397 Decision chart, for inventor, 170-178 Declaration. See Patent application declaration (PAD); Supplemental Declaration Declaration in support of PTMS, 296, 297 Declaration Under Rule 132, 346, 384 Declaratory judgment action, 424 Deed, patent, 341, 389, 413, 416 checking for errors, 413-414 has no inherent value, 416 loss of, 416 reissue application and, 408 Defense Technical Information Center, 167 Defensive publication, 175, 401, 408-409 Deficiency notice, from PTO, 339 Definite articles, 202, 235 Definitions. See Glossary Delphion, 141, 143, 164 Demonstration of invention, 312-313. See also Working model (prototype) Department of Energy, research grants from, 315 Dependent claims in additional sets of claims, 249, 250 antecedents and, 235, 363 common misconceptions about, 248 - 249defined, 240, 249 depending on another dependent claim, 247 drafting of, 245-249, 251

format of, 247, 249 independently patentable, 382, 384 infringement and, 240, 246, 248, 422, 429 Inventor's Commandment about, 225 legal requirements for, 226, 231 multiple, 226, 247, 281 number of, 227, 250 reasons for, 245-246 rejected independent claim and, 348, 382 Rules of Practice for, 227 second capital in, 236 See also Claims Descriptive mark, 19, 21 Design copyright coverage of, 23-24, 25 as trademark, 17, 18 unfair competition and, 29 utility patent involving, 23-24 Design classes, 148 Designing around a patent, 155, 156, 414, 427, 428 improvements as strategy against, 39 Design patent, 10 on abandoned utility application, 394 application for, 174, 294, 297-298, 300 claims of, 292, 294, 298 as commercial alternative, 174 conversion to utility patent, 397 creations covered by, 30 divisional application on, 298 drawings for application, 292, 294, 298, 300 shading in, 262 electronic filing of, 287, 300 expedited application for, 123, 300 foreign filing of, 321 in-force period of, 13 infringement of, 425 legal requirements for, 94 numbering system for, 136 patentability and, 10, 15-16 prosecution of application for, 396-397 PTO fees for, 14, 397 sample of printed patent, 292

search of, 123, 148, 159, 162, 174 summary, 31 term of, 13, 397 unobviousness in, 111 utility patent converted to, 397 utility patent on same device, 297-298 v. copyright, 24, 25 v. trade dress, 29 See also Patent Differentiation of claims, 245, 248, 249 Digital Certificate, 73, 285, 357 Digital Millennium Copyright Act, 22 Disadvantages, in marketability assessment, 81-87 Disclosure in patent application, 185, 187-188, 196, 201 validity of patent and, 432 See also Information Disclosure Statement (IDS); Public use or disclosure Disjunctive expressions, in claims, 237, 251 Disposable invention, 111 Distributors. See Marketing of invention District Courts, 430 Divisional applications, 184, 400, 401, 405-406 calculator for expiration date of, 415 continuation-in-part of, 407 continuation of, 405 on design, 298 drawings for, 330, 405-406 in response to PTO restrictions, 395, 400, 405, 406, 409 withdrawn claim submitted in, 379 DNA exemption to monopoly for, 415 nucleotide sequence, 205 recombinant, 295 See also Biotechnology sequence; Genes Docket number, 72, 275, 276, 278 for electronic filing, 285 Doctrine of contributory infringement, 423-424 Doctrine of equivalents (DoE), 122, 233, 246, 348, 381, 416, 423 Documentation of disclosures, 49

Documentation of invention, 45-56 of building and testing, 12, 45, 46, 48, 52, 53, 56, 59, 61 Document Disclosure Program and, 56 by filing a Provisional Patent Application, 60-61 importance of following through after, 77 interference and, 395 by Invention Disclosure, 54-56, 89, 175, 184 legal rights based on, 12 legibility of handwriting, 50, 56 methods of, 49-53 model builder and, 437 purposes of, 45-47 review of, for preparing application, 183-184 summary, 77 as trade secret, 175 what to do with notebook, 54 See also Witnesses Document Disclosure Program (DDP), 56 Document kind codes, 136, 151 Domain names protection of, 21 registration of, 21 search of, 20 Double patenting (DP), 348, 400, 402, 406, 407, 409-410 DPED (Domestic Priority Establishing Document), 57 Drafting tools, 264 Draftsperson, professional, 259, 269 Drawing boards. See Bristol board Drawing objection sheet, 183, 257, 258 Drawings, 256-269 amendments to, 183, 370-371, 381-382, 385-386, 389 application with no drawings, 276 basic choices for, 256-257 claims supported by, 225, 238, 261, 386 color, 257 computer program included in, 203 of continuation application, 393 conventional symbols on, 261, 262 copyright in, 203 described in patent application, 199

descriptive matter on, 262 for design patent application, 292, 294, 298, 300 shading in, 262 for divisional application, 405-406 doing it yourself, 259-260, 264-269 fixing errors in, 183 hiring draftsperson for, 259, 269 identification on back of, 263 infringement and, 427 inspection by PTO, 183, 257, 258 keeping originals of, 257, 261, 264 in landscape orientation, 260, 263 lines on cross-section lines, 193, 194, 262-263 lead lines, 200, 207, 262, 263 PTO rules for, 261 listing of, in specification, 182 mailing of, 263, 282 for marketing, 313, 316 for model maker, 309 moving parts on, 263 for non-PCT Convention applications, 329-330 numbering of, 262 numbering of sheets with, 263 Office Action objecting to, 183, 340, 347, 351, 355, 356, 385-386 in Official Gazette, 156, 159, 191, 263 paper for, 257, 259, 260, 261, 270 patent search and in computer search systems, 139 found in search, 140, 151 provided to searcher, 127, 128, 129-131, 137 preliminary, 189, 191, 193, 205, 206, 207 in prior art, 184 of prior-art device, in your application, 191, 193, 198 for Provisional Patent Application, 61, 64, 72, 73, 74, 75, 76, 182 reference numerals for. See Reference numerals rules of PTO for, 257-259, 261-263, 269 in sample patent application, 213-214, 220-222 to scale, 264, 267 scale of, 262

of Statutory Invention Registration, 395 Dreams, creative, 36, 40, 45 Drugs foreign filing and, 326 infringement of patent for, 415, 417 orphan drugs, 30 safety and efficacy of, 101, 204 term of patent on, 13, 415

# Ε

EAPO (Eurasian Patent Organization), 320, 322 EAST (Examiner Automated Search Tool), 124, 125, 140, 143, 144, 145, 154, 158 Ecological factors, in marketability, 83 18-month publication system, 12, 26, 320-321, 339, 348 advantages and disadvantages, 396 infringement and, 426 product clearance and, 428 Elected species, 395 Electrical or electronic circuits amending claims about, 363 drawings of, 191, 260 explaining in specification, 202 statutory classes and, 100 substituted in unpatentable invention, 110 terminology for, 464-465 unusual components in, 185 Electrical signals patentability of processes and, 97, 98 transformed by patentable algorithms, 15 transitory, not patentable, 98 Electronic filing of assignment, 287, 441, 443 Electronic Filing System (EFS-Web), 72-73,256 for Accelerated Examination Program, 295 advantages of, 269 for amendment filing, 338, 347, 387, 391, 397 for continuation application, 393, 403 for continuation-in-part, 408 Data Sheet for, 285. See Application Data Sheet (ADS)

for design application, 287, 300 for divisional application, 406 for drawing replacements, 386 for filing from abroad, 274 for Information Disclosure Statement, 286, 287, 288, 340 omitted parts of application, 181, 274, 283 for patent application, 284-287 with biotechnology sequence, 188 with computer program, 188 Confirmation Number in, 286, 338 drawings in, 261 initial processing of, 183 page layout in, 269 text files in, 189, 203 for PCT application, 329 for Petition for Extension of Time, 397, 398 for Petition to Make Special, 295, 297 for Pre-Appeal Brief Request for Review, 392 procedures with, 72-74, 284-287 for Provisional Patent Application, 61, 72-74 for request for Certificate of Correction, 414 for request for continuing examination, 404 for responses during prosecution, 347 See also Registered eFiler Email communications, with PTO, 284, 347 Email scam, 418 Embedded fonts, in Electronic Filing System, 74, 286 Embodiments, 182, 184, 185, 187 advantages of, 180, 187, 204-205, 206, 217-218 alternative, 204, 205, 216 amendments to, 342 avoiding statement of preference, 180, 185, 187, 196 defined, 184 of design, 298 disclosed in specification, 351, 388 first, 196, 200, 214-216

including all possible, 187 including variations of, 196, 202 in Provisional Patent Application, 72 PTO restrictions on, 395-396 shown in drawings, 351, 388 sketches of, 191 in summary of specification, 199 See also Ramifications Employed inventor, 47, 438-441 Energy-related inventions federal research grants for, 315 need for, 37 Petition to Make Special, 293, 295 Engineering diary, 45. See also Documentation of invention Enhanced First Action Interview Pilot Program, 286, 341 Enlarged views, 207, 263 Environmental quality, 293, 295 e-Office Action service, 284 Equivalents. See Doctrine of equivalents (DoE) Ergonomics of invention, 83 Estoppel, 423, 424 Eurasian Patent Organization (EAPO), 320, 322 European Patent Office (EPO), 320, 321-322, 324 alternative approaches with, 326-332 application format and, 270 British patent agent and, 333 member states of, 324 search capabilities of, 140, 162 European patents, databases of, 140, 141, 162 Examination fee, for utility patent, 13, 278 Examiner Automated Search Tool (EAST), 124, 125, 140, 143, 144, 154, 158 Examiners. See Patent examiners; Patent Interference Examiner Examiner's Answer, 392 Examining group, 340, 342, 349, 351 of continuation case, 403 Excess Claim Fees, 278, 279, 281 Exchange theory of patents, 185 Exercise machines, marketing of, 310 Exhibiting, at trade show, 316, 326

Experimentation one-year rule and, 89, 105 to realize invention from specification, 201 See also Research Expiration of patent calculator for date of, 415 before commercial viability, 86 for nonpayment of maintenance fee, 418, 420 See also Patent, term of Expired patent, 12 infringement and, 12, 425 patent number marking and, 415 as prior art, 12, 104, 152 Exploded views, 191, 192, 199, 260, 261, 262 projection lines in, 261, 263 Express Mail for continuation application, 393, 403 for PCT application, 329 for Provisional Patent Application, 73, 75, 76 PTO's recognition of, 346 for regular patent application, 276, 282 Extension applications, 400-402 double patenting and, 400, 402, 406, 407, 409-410 parent case's filing date and, 402, 404 submarine patents and, 426 summary, 410 See also specific types of extension Extensions, buying, 391, 397 fees for, 475 request for continuing examination and, 404

#### F

False designation of origin, 19, 29 Faxing to PTO, 256, 347 of amendments, 347, 386–387, 389, 397 of assignment, 441, 443 drawing replacements and, 386 of errors in printed patent, 413 immediate faxback receipt, 387 of request for continuing examination, 404

telephone number for, 483 FBIEs (fee-based inventor-exploiters), 306, 307 FDA (Food and Drug Administration), 101, 204, 415 Federally sponsored research, 181, 198 design patent application and, 298 Fee Calculation Sheet, for international application, 329 Fees, 13-14, 473-479 for Accelerated Examination Program, 295 checking on PTO website, 278 for divisional application, 184 with Electronic Filing System, 74 for foreign applications, 325-326, 328, 329, 330, 331 of foreign patent agents, 331, 333 of patent attorneys, 125, 126-127 Fee Transmittal for continuation application, 403 for design patent application, 298 for Provisional Patent Application, 74, 75, 76, 182 for regular patent application, 278, 279, 281 Festo v. Shoketsu, 122, 246, 348, 423 Field, in database, 141 Field of invention, not mentioning, 180, 181 Figures. See Drawings File of database, 141 of patent attorney or agent, 125 File folders, 256, 282 File wrapper, 345 File wrapper estoppel, 423 Filing date of continuation application, 393, 400continuation-in-part and, 406, 407 divisional application and, 184, 393, 395, 400, 405 expiration of patent and, 13, 393, 415 of extension application, 402 on filing receipt, 339 foreign filing and, 320-321, 326, 328, 331 GATT law on, 404 infringement and, 424

instant, by Express Mail, 282 on Office Action, 351 patent search by, 162 presumption of similar inventions and, 402 prior art and, 103, 104, 105, 349, 358 Provisional Patent Application and, 57, 58, 59, 61, 75, 76, 104, 181, 276 request for continuing examination and, 404 on return postcard, 281, 284 secrecy regarding, 284, 338 of substitute application, 409 v. date of invention, 102-103 Filing deadlines. See Deadlines Filing fee, 473 for divisional application, 184 with EFS-Web system, 284, 286 for utility patent, 13, 278 Filing receipt, 284, 338-339 correcting errors on, 339 for design patent application, 300 with electronic filing, 74, 75, 286 permission for foreign filing on, 325, 339 for Provisional Patent Application, 74,75 Film. See Mylar film Finaling of patent application for EFS-Web filing, 284-287 Inventor's Commandments about, 256 inventors named in, 270, 273, 274 last-minute changes in, 270, 276 page layout in, 269, 270 for paper filing, 269-284 parts of, 274. See also specific parts summary, 300-301 Final Office Action, 341, 351, 390, 391, 394 continuation application and, 400, 402 request for continuing examination and, 404 Financing advantage of multiple patents for, 39 for manufacture of invention, 314-315 patent ownership and, 436, 437 Firmware, in patent application, 187

First Action Interview Pilot Program, 286, 341 "First to file" system, 106, 326 "First to invent" system, 46 Fitness machines, marketing of, 310 Flowcharts of chemical process, 193, 260 of computer-related process, 187, 188, 189, 190, 191, 203, 260 for exploitation of inventions, 32 for handling prior-art rejections, 359, 360 of mechanical process, 193 for patentability, 114, 117-118, 137, 138 for patent application, 185, 186 PTO rules for, 261, 262 Fonts, embedded, in Electronic Filing System, 74, 286 Food and Drug Administration (FDA), 101, 204, 415 Foreign filing, 320–333 alternative routes for, 326-332 associations of countries and, 322 claims in, 321, 322, 330 amendments to, 379 reference numerals in, 243 deadlines in, 325, 330, 398 for design patent, 321 drawings for, 329-330 European Patent Office, 320, 321-322, 324 alternative approaches with, 326-332 application format and, 270 British patent agent and, 333 member states of, 324 search capabilities of, 140, 162 expedited under Patent Prosecution Highway, 297, 332 expedited US patent application following, 297 failure to notify PTO about, 398 firm specializing in, 332 good reasons for, 325 Information Disclosure Statement and, 340 international application, 320, 322, 328-329, 330 introduction to, 320-321 Inventor's Commandment for, 320

national security and, 325 non-Convention countries, 322, 325, 328, 339 one-year rule and, 13, 94, 103, 105 page layout for, 269-270 paper size for, 257 Paris Convention, 321, 326, 327, 328 list of members, 323 PCT and, 322 PPA and, 76 patent attorneys for, 325, 332 PCT for. See PCT (Patent Cooperation Treaty) permission for, 325, 339 Petition to Make Special and, 293 prior art and, 321, 326 prosecution with PTO and, 345 Provisional Patent Application and, 60, 73, 75, 76 specific procedures, 322, 325, 328, 330, 331 publication and, 13, 26, 396 NPR, 183, 274, 276, 278, 320-321, 332 resources to assist in, 333 scams based on, 332 summary, 333 test marketing and, 80, 177 treaties governing, 320-322, 323-324 Foreign filing license, 325, 339 Foreign inventor, 274, 275 Provisional Patent Application of, 59 Foreign licensee, 325 Foreign manufacturers and distributors, 310 Foreign patent agents, 328, 330, 331, 332-333 Foreign patent law, 326, 395 Foreign patents applications for, searching of, 428 computer searches of, 124, 140, 141, 143, 162, 166 enforceable only in issuing country, 356-357 as prior art, 105, 152, 354, 356 cited in Office Action, 342, 354, 356, 361 on IDS for design patent, 300 on IDS for utility patent, 276, 287, 288, 340

in specification, 198, 210 at PTO, 144 Forfeiture of patent rights, 14, 432 Formal drawings, 257, 259, 264 filing after allowance, 341 See also Drawings Forms, 274, Appendix 7, Appendix 8 Formulas, in specification, 188 Framing of problem, 39 Fraud by fee-based inventor-exploiters, 307 Fraud on the PTO, 14, 256, 275, 287, 288, 350, 432 protest against application for, 430 Free Patents Online, 153 Functional claims, 235-236, 245, 248, 251

#### G

Gadgets, distributors for, 310, 315, 316 GATT law, 326 continuation applications and, 404 divisional applications and, 395 patent appeals and, 392 request for continuing examination and, 404 General Services Administration, 315 Generic terms, trademark law and, 19, 21 Genes required by invention, 187-188 as utility inventions, 10, 94, 100 See also Biotechnology sequence; DNA Genetically altered organisms, 100 Genius, flash of, 38 German (Jepson-type) claims, 227, 243 Gerunds, in method claims, 244, 250 Gift items, marketing of, 310 Glossary of legal terms, 466-471 of patent terms, 466-471 of technical terms, 460-465 in specification, 202-203, 209, 237 Google Patents, 140, 141, 153, 159, 162, 163, 166 Google Scholar, 167 Government agencies, marketing to, 315 Government contract, infringer operating under, 425

Government publications, 454 Government services, for inventor, 315 *Graham v. John Deere*, 108–109, 111 Grammar, checking application for, 195, 208, 269 Grammar rules, 206 Grammatical articles, 202, 234–235, 243, 250, 251 Greed, 41, 42 Greek letters, in specification, 188, 202 Group Art Unit, 288, 349, 351. *See also* Examining group

#### Η

Hammacher Schlemmer, marketing to, 310 Handwriting, legibility of, 50, 56 Hatching, in drawings, 261 Health factors, marketability and, 82 Health of inventor, and Petition to Make Special, 293, 295–297, 299 Hidden lines, 261 HIV/AIDS, inventions related to, 295 Holes reciting in claims, 243 terminology for, 463 Home improvement inventions, marketing of, 310

### 

ICANN, 21 Icon, design patent for, 298 Ideas abstract, 15, 96, 98, 238 copyright law and, 22 as inventions, 34 patentability and, 96, 98 IDS. See Information Disclosure Statement (IDS) Illegal inventions, 101 Immoral inventions, 101 Improvements to invention CIP application for, 400, 406-408 drafting of claims and, 227, 243, 250 ideas for, 41 licensing agreement and, 447 as new matter, 187 reasons to make, 39 by someone else, 16, 187-188 substitute application for, 409 withholding from market, 416

Incubator venture capitalist, 314 Indefinite articles, 202, 234, 235 Independent application, 401, 402 v. continuation-in-part, 406-407 Independent claims in addition to main claim, 249-250 antecedents in, 235, 243, 363 defined, 240, 249 drafting of, 240-245 Inventor's Commandment about, 225 legal requirements for, 226 must stand by themselves, 250 number of, 227, 250, 350 in Accelerated Examination Program, 295 Rules of Practice and, 227 See also Claims Index to the U.S. Patent Classification, 144, 145, 147, 148 India, 321 Informal drawings, 257, 259, 264. See also Drawings Information Disclosure Statement (IDS), 153, 182, 198, 256, 276, 287-291, 340 for Accelerated Examination Program, 295 for continuation application, 403 for continuation-in-part, 408 deadline for, 340 for design patent, 300 for divisional application, 405 electronic filing of, 286, 287, 288, 340 foreign filing and, 340 fraud involving, 432 if no prior art, 288 late fee for, 340 as passive citation, 429 Provisional Patent Application and, 57,75 relevance of references in, 287-288 supplemental, 340, 342, 345, 394 after foreign filing, 329 Infringement of copyright, 22, 23, 24-25 Infringement of patent, 9, 12, 420-426 arbitration of, 432 avoidance of (product clearance), 426-429

Boolean logic and, 232 claims and, 15, 151, 152, 225, 231-233, 240, 423 broadening and, 241, 242 dependent claims and, 240, 245, 246, 248, 422, 429 invalidation of patent and, 432 product clearance and, 427, 428-429 reexamination and, 431 what to do in case of, 421-422, 423-424 continuation-in-part and, 406 damages for, 415, 420, 421, 424-425, 431 defenses against accusation of, 432 of design patent, 425 duty of care to avoid, 427 expired, 12, 424 in foreign country, 326 by imported device, 415, 425 by improvement invention, 16 by independently creating inventor, 28, 47, 176, 311 insurance policies for, 434 in international trade, 415, 416, 425 jury trials for, 431–432 lawsuit by infringer, 424 lawsuit for, 9, 14, 15, 415-416, 421, 422-425, 426, 430-432 dependent claims and, 246 by licensor or licensee, 446 prior art and, 287, 288 royalties and, 339 salability of invention and, 87 lawsuit for inducement to, 416 legal options in, 420-421 legislative desiderata regarding, 449 by manufacturer you market to, 311 for method (process) abroad, 416, 425 filing date and, 423-424, 428 monitoring products to discover, 413 monopoly rights and, 415-416 notification of infringer, 414, 415 patentability search and, 123 patent number marking and, 414, 424-425, 427, 432 patent pending period and, 12, 13, 339, 396, 426

for personal use, 427 Petition to Make Special and, 295 petition to revive and, 420 PTO is never concerned with, 152, 153, 233, 357, 420 ramifications and, 204, 205 reissue patent and, 407 researching infringer's ability to pay, 422-423 by retailer or customer, 425, 429 statute of limitations for, 424-425 summary, 434 v. anticipation, 151, 152 willful, 428 Infringement of trademark, 19-20, 429 by domain name, 21 by imported goods, 31, 425 Inheritance of patent rights, 14 Injunction against infringer, 421, 428, 430 of copyright, 22 in government contract situation, 425 Innovation center, 314 Instructions, copyright coverage of, 17, 24 Insurance policies, infringement and, 434 Intellectual Capital Office Suite, 141 Intellectual property attorneys, 17, 126. See also Patent attorneys Intellectual property (IP) information sources on, 454-458 legal remedies for misappropriation of. 31 offensive rights to, 15, 16, 17, 29, 30, 31 overview of, 17-18 selecting best type of, 29, 30 summary, 31-32 See also Copyright; Patent; Trademark; Trade secrets Intent-to-use (ITU) trademark application, 20, 174 Interferences, 394-395, 433 defined, 46 documentation and, 46, 48 foreign patent laws and, 326, 395 as prior-art issue, 105 Provisional Patent Application and, 57, 59, 181

Statutory Invention Registration and, 409 term of patent and, 392, 415 International application, 320, 322, 328-329, 330. See also PCT (Patent Cooperation Treaty) International Convention for the Protection of Industrial Property. See Paris Convention International search report, 328, 330 International Trade Commission (ITC), 425 Internet for communicating with PTO, 347 for finding foreign patent agent, 333 for recording assignment, 287, 441, 443 See also Computer searching; Electronic Filing System (EFS-Web) Internet advertising, 415 Internet marketing, 315 Internet patents, 10, 99, 188, 189, 238 Internet publishing services, 409 Internet Service Providers, copyright law and, 22 Intervening rights, 407, 420 Invalid patent, 432 one-year rule and, 26, 89 recent CAFC decisions regarding, 449-450 standard of proof for, 431 See also Fraud on the PTO Inventing creativity in, 39-41 fundamental value of, 3, 34, 42 by magic, 37-38 by problem solving, 35-37 ramifying in, 38 Invention avoiding reference to, in patent application, 180, 196, 199, 204 classification of, 144-145, 147-151, 153 of consultant, 90 copying someone else's, 426-429 date of, 102-103, 104, 106, 127, 349, 358 decision chart for, 170-178 defined, 9, 34-35 defined by claims, 10

exploitation of flowchart for, 32 RESAM acronym for, 31, 32 field of, 180, 181 independently created by different inventors, 28, 46, 47, 176, 311 as intellectual property, 17 legality of, 101 legally problematic, 85 needed products, government list of, 37 "rights" periods in life of, 12 successful examples of, 35-36, 109 unpatentable, 121, 155, 156, 173-175, 345 See also Advantages of invention; Building and testing; Documentation of invention; Embodiments; Improvements to invention; Marketing of invention; Parts of invention; Ramifications Invention developers, 304, 306-308 Invention Disclosure, 54-56, 89, 184 for trade secret, 175 Invention register, 409 Inventors age 65 or greater, 293, 297 as common assignees, 105 consultant as, 90 corresponding, 275, 278, 281 deleted from continuation application, 403 from continuation-in-part, 408 from divisional application, 406 employed, 47, 438-441 foreign, 275 Provisional Patent Application of, 59 government services for, 315 health of, Petition to Make Special and, 293, 295-297, 299 independent, 34, 35, 42, 75 legislative desiderata for, 449-450 information sources for, 454-458 manufacture and distribution by, 175-176, 308, 314-317, 416 named in patent application, 270, 273, 274, 275, 293, 436-437 not interested in commercializing, 426

online forum for, 41 organizations of, 41, 306 personal status of, irrelevant, 116-117 PGL syndrome of, 41-42, 311 searching for patents of specific, 162 websites of, 409 See also Joint inventors Inventorship, 270, 274, 293, 436-437 changing on application or patent, 437 confusion of, 46, 48 priority of, 48 in foreign patent law, 326, 395 interference and, 46, 394 PPA and, 57 summary, 449 v. ownership, 293 See also Joint inventors Inventor's notebook, 49-54. See also Documentation of invention IP. See Intellectual property (IP) Isometric (perspective) views, 191, 192, 207, 260, 262 Issuance of patent, 341 foreign filing and, 321 interval after filing, 13 Issue date, 389, 413, 427 calculator for expiration date and, 415 patent number and, 427 patent search by, 162 Issue fee, 183, 341, 389, 390, 474 checklist for, 390 for design patent, 14, 397 for divisional application, 184 missed deadline for, 397, 398 for plant patent, 14 for utility patent, 14 Issue fee transmittal form, 390 Issue Notification, 341, 389, 413 Italy, 323, 324, 326 ITC (International Trade Commission), 425 ITU (intent-to-use) trademark application, 20, 174

Japanese patents applying for, 323, 324, 326, 329 databases of, 140, 141

licensing and, 428 Jepson claims, 227, 243 John Deere case, 108-109, 111 Joint inventors, 436-437 consultant and contractor, 90 named in patent application, 270, 273, 274, 275, 293, 436-437 Provisional Patent Application and, 75 PTO correspondence with, 275, 278, 281 Statement of Respective Contributions, 437 witness who thinks of ramification as, 50 Joint Owners' Agreement, 274, 283, 293, 437-438 Journal of the Patent and Trademark Office Society, 269, 346 Jury trials, 431–432

#### K

Kappos, Bilski v., 5, 96, 97, 98, 229, 238–239, 251 Keywords in classification searches, 144, 145 preparing list of alternatives, 142 Keyword searches, 124, 139–142 disadvantages of, 139, 163 on Google Patents, 159, 162 by professional searcher, 127 on PTO website, 162, 163 public facilities for, 143, 144, 154 Kind codes, 136, 151 Know-how license, 444, 445, 446 *KSR v. Teleflex*, 115

#### L

Label copyright coverage of, 17, 24, 25, 174 patentability of, 98 unfair competition law and, 17 *See also* Patent number marking Lab notebook, 49–54. *See also* Documentation of invention Laches, 424 Landscape orientation, 260, 263 Large-entity fees, 13 for maintenance, 420 Large-entity status, changes in, 342 Law. *See* Case law; Patent law; Statutes Laws of nature can't be patented, 96, 97, 98 violated by invention, 101-102 See also Perpetual motion machines; Scientific principles Lawsuit for copyright infringement, 22, 23 by employed inventor, 440 for false patent number marking, 415 for inducement to infringe, 416 by infringer, 424 for patent infringement, 9, 14, 15, 415-416, 421, 422-425, 426, 430-432 dependent claims and, 246 by licensor or licensee, 446 prior art and, 287, 288 royalties and, 339 salability of invention and, 87 for theft of invention, 46, 312 Lawyers. See Patent attorneys Lay patent searchers, 125. See also Search professional Laziness, 41, 42 Lead lines, on drawings, 200, 207, 262, 263 Legal citations, 5. See also Statutes Legalese avoided in specification, 193, 195 See also Claims Legal Instruments Examiner, 450 Legality of invention, 101 Legislation. See Statutes Letters patent. See Deed, patent LexPat, 141 Liability. See Product liability risk Library research for commercial evaluation, 88 on patentability, 143 See also Patent and Trademark **Depository Libraries (PTDLs)** Licensing, 14, 443-449 advertising of availability for, 415 asking patent owner for license, 428 before assignment, 448 contingent-fee intermediary and, 306 cross-licensing, 16, 152, 416 defined, 436 dependent claims and, 245

to foreign entity, 325, 326 future prospects for, 80 illegal practices in, 432 to infringer, 245, 424 manufacturing in absence of, 428 one-year rule and, 105 Petition to Make Special and, 295 positive factors list and, 82, 87 Provisional Patent Application and, 58,60 search results as aid to, 122 small-entity status and, 276 summary, 449 tax consequences of, 433 Universal License Agreement for, 444-447 See also Manufacturers; Marketing of invention Limiting statements examples of, 345 Inventor's Commandments and, 180, 338 in patent application, 180, 196, 199, 202, 204-205, 206, 209 in remarks portion of amendment, 380 words and phrases to avoid and, 196 Lines cross-section lines, 193, 194, 262 - 263lead lines, 200, 207, 262, 263 PTO rules for, 261 Linking claim, 395 List of Prior Art Cited by Applicant, 182 Literature search. See Library research; Patent search Litigation. See Lawsuit Logos, as trademarks, 18 Lump-sum payment, for assignment, 448

#### Μ

Machine (apparatus) claims, 225, 229–230, 243, 244, 246–247, 250, 251, 395 preamble to, 241 Machine patents, 95, 99 description of operation, 203–204 operability requirement, 101–102 sketches for, 193

for software, 98, 99 Machine shops, 309 nondisclosure agreements for, 49 receipts from, 53 See also Model maker Magazines. See Periodicals Magician's trade secrets, 26 Mailing addresses, for PTO, 482 Mailing certificate. See Certificate of Mailing Mail order distribution, 315 Mail scams, 417-418 Main claims. See Independent claims Maintenance fees, 14, 418-420, 474 for divisional application, 184 of foreign countries, 321-322, 325-326, 330 nonpayment of, 14 not applicable to design patent, 14, 397 not applicable to plant patent, 14 online calculator for, 415 patent number marking and, 415 Maintenance Fee Statement, 420 Make-of-Record Letter for Errors in Printed Patent, 413 Manual of Classification, 144, 145, 148, 149, 153 Manual of Patent Examining Procedure (MPEP), 96 claim writing and, 234, 237 prosecution and, 344-345, 349 pro se inventors and, 2 Manual processes (methods), 97, 229 Manufacture/distribution by inventor, 175-176, 308, 314-317, 416 Manufacturers available, Petition to Make Special and, 295 foreign, 310 email scam involving, 418 infringement by, 311 product clearance by, 426-429 waivers of, 172, 311-312, 314 See also Assignment; Licensing; Marketing of invention; Production of invention Manufactures (articles of manufacture), 95, 99-100 claims for, 230, 241 linked, 395

designs as, 298 sketches of, 193 unobviousness based on ease of manufacture, 116 Manufacturing processes as trade secrets, 26 unusual, detailing in application, 187 See also Method (process) claims; Method (process) patents; Production of invention Margins of amendment, 386 of application, 269, 270 of drawings, 260, 261 Marketability. See Commercial viability evaluation; Test marketing Marketing of invention, 304-317 alternative routes for, 305, 306, 308 brochures for, 259 with celebrity endorsement, 317 correspondence with prospect, 313-314 decision making for, 170-178 ease of, 86 finding manufacturers/distributors, 309-310 to government agencies, 315 Inventor's Commandments for, 304 with manufacture/distribution by inventor, 175-176, 308, 314-317, 416 need for, 80 NIH (Not Invented Here) syndrome and, 310-311 patent number marking and, 414, 424-425, 427, 432 in patent pending period, 284, 304-305, 312, 313 perseverance in, 305 as premium, 316-317 presentation to prospect, 312-313 publicity and, 315-316, 413 simultaneous, to several companies, 313 summary, 317 timing of, 304–305 venture capitalist and, 314-315 waiver of manufacturer, 172, 311-312, 314

working model for, 308-309, 312-313, 314, 315, 316 See also Assignment; Commercial use or sale of invention; Licensing; Manufacturers; Sale of patent rights; Test marketing Marketing research firm, 308, 316 Market novelty, 173 Markush group claims, 237, 251 Mask work notice, 203 Materials alternative embodiments or ramifications and, 184, 205 level of detail about, in specification, 201 means clauses and, 236 terms for, 464 trademarked, 188, 203 unusual or novel, 187, 201, 209, 250 See also Parts of invention Means clauses, 235-236 in additional set of claims, 250 broad claims containing, 232-233, 241, 242, 245 dependent claims and, 245, 246, 248 labeling of means in, 244-245 law regarding, 226, 236 minor ramifications and, 205 require combination of elements, 233 response to Office Action and, 359 support in specification for, 233, 236, 239, 250 Media exposure, 316, 413 Mediation of disputes, with licensee, 447 Medical devices, 204, 415, 417 contingent-fee broker for, 306 explaining in specification, 202 need for, 37 royalties for, 448 Medical procedures, 97, 416-417 Meditation, to stimulate creativity, 36, 40 Mental processes, patentability and, 15,98 Metal parts. See Machine shops Method (process) claims, 225, 228-229 with apparatus (machine) claims, 244, 246-247, 250, 251, 395 dependent, 246-247, 251

gerunds in, 244, 250 preamble to, 241 Method (process) patents, 95, 96, 97-99 embodiments of, 184 flowcharts for, 193 infringement of abroad, 416, 425 filing date and, 423-424, 428 machine patents and, 99 novelty of, 106-107 prior user's rights and, 28, 176 ramifications of, 184 recent court decision on, 15, 96, 97, 98 specification for, 200 See also Business method patents; Software patents Metric dimensions, 209 Microfilm, in PTDL search, 159, 160 Microorganisms, 100, 187-188. See also Bacteria MicroPatent, 140, 141, 154, 166 Military applications, 325, 339 Mindware, 40 Model maker, 49, 90, 308-309 as co-inventor, 436, 437 See also Building and testing; Machine shops; Scale model; Working model (prototype) Molecular diagrams, 193 Money order, to Commissioner for Patents, 281 Monopoly from exclusive license, 443, 444, 448 under patent law, 415-416, 436 See also Intellectual property (IP) Morality of invention, 101 MPEP (Manual of Patent Examining Procedure), 96 claim writing and, 234, 237 prosecution and, 344-345, 349 pro se inventors and, 2 Multiple dependent claims, 226, 247, 281 Mylar film, 257, 261, 264 amending drawings on, 386

#### Ν

NAFTA (North American Free Trade Agreement), 103 Nanotechnology, 37 N/A (Notice of Allowance), 183, 341, 386, 389, 390 passive citation of prior art prior to, 429 NASA declarations, 396 National defense infringement by device used in, 425 military inventions, 325, 339 nuclear weapons, 102 Naturally occurring phenomena, 15, 96, 97, 98, 99-100 design patents and, 10 NDA. See Nondisclosure agreement (NDA) Negative doctrine of equivalents, 423 New and unexpected result. See Unobviousness New matter, in patent application, 187, 259, 276, 346, 348, 356, 365 drawings and, 238, 386 substitute specification and, 365 New-use inventions, 95, 100, 107 claims for, 231, 241 unobviousness of, 110 NIH (Not Invented Here) syndrome, 310-311 Non-Convention countries, 322, 325, 328, 339 Nondisclosure agreement (NDA) for building and testing, 49 for consultants, 89 for employees, 28, 175 limitations on value of, 49 for persons who see invention, 89 during prosecution, 364 for trade secret, 175 for venture capitalist, 315 for witnesses to documentation, 47 Nonlinear thinking, 39-40 Nonobviousness. See Unobviousness Non-patent Literature (NPL) on Information Disclosure Statement, 286, 287, 340 on sample specification, 210 search of, 143, 166-167 Nonpublication Request (NPR), 26, 183, 276, 278 advantages and disadvantages, 276, 278, 396 in electronic filing, 274, 276, 285

foreign filing and, 183, 274, 276, 278, 320-321, 332 offensive rights and, 339 rescission of, 183, 278, 320-321, 332 to recover for infringement, 426 for trade secret, 175, 176 See also Publication of patent application Notarization of notebook, 54 of verified showing, 393 Notebook, 49-54. See also Documentation of invention Notice of Abandonment, 394 Notice of Allowability, 341, 389 Notice of Allowance (N/A), 183, 341, 386, 389, 390 passive citation of prior art prior to, 429 Notice of Appeal, 392 Notice of Draftsperson's Patent Drawing Review, 258, 355, 356 Notice of Patent Expiration, 420 Notice of Patent Term Adjustment, 389 Notice of References Cited, 351, 354, 356, 358 Not Invented Here (NIH) syndrome, 310-311 Novelty, 10, 94, 95, 96, 102-107 claim drafting and, 185, 226, 233, 246, 250, 359 with Jepson-type claims, 227 whereby clause and, 229 copyright and, 23 discussed in specification, 185, 196, 201, 209 entered in notebook, 50, 51 examiner's determination of, 116 marketability and, 80, 83, 173 one-year rule and, 103 in patentability flowchart, 114, 117 patentability search and, 121, 122 response to Office Action and, 346, 359, 360, 365, 385 scope of patent coverage and, 154-155 single document rule and, 107 sources of supply and, 185 three types of, 106-107 See also Prior art NPL. See Non-patent Literature (NPL)

NPR. See Nonpublication Request (NPR) Nuclear weapons, 102 Nucleotide sequence. See Biotechnology sequence; DNA

#### 0

OA. See Office Action (OA) OAPI (Organisation Africaine de la Propriété Intellectuelle), 320, 322 Object code, 187, 188, 189 Objections compared to rejections, 348-349 to drawings, 183, 340, 347, 353, 355, 356, 385-386 initial, 183 to specification, 183, 340, 347, 353, 356 "Objects," avoiding reference to, 199 Obviousness, 110-111 by analogy, 110, 115 discussion of prior art and, 198 prima facie case of, 110, 383 rejections based on, 359, 360, 361-362, 363 double patenting and, 348 See also Unobviousness Offensive rights, 15, 16-17 summary chart, 29, 30 Office Action (OA), 183, 340-341 availability to respond, 345 deadlines for reply to, 342, 397 dealing with, 357-365 clear language issues, 363, 384-385 See also Amendments by email, 284 final, 341, 351, 390, 391, 394 continuation application and, 400, 402 RCE and, 404 First Action Interview Pilot Program and, 286, 341 form paragraphs in, 347-348 increased delays in receiving, 349 mistakes in, 342, 343 objections to drawings in, 183, 340, 347, 353, 355, 356, 385-386 objections to specification in, 183, 340, 347, 353, 356 obviousness rejections in, 348, 359, 360, 361-362, 363

official date of, 351 Petition to Make Special and, 297 procrastination in dealing with, 349 Request for Clarification of, 342 requiring election of embodiment, 395-396 response to each point in, 347 sample, 350-357 second, 341, 390, 391, 393 summary, 398 Whack-a-Mole Rejections by, 349-350, 350 Official Gazette (OG), 153, 156, 159 application status information in, 340, 342, 349 drawings in, 156, 159, 161, 191, 263 lapsed patents listed in, 420 Statutory Invention Registration in, 395, 408-409 website of, 156 your patent listed in, 413 Official letter. See Office Action **OIPE** (Office of Initial Patent Examination), 284, 339 Old combination, 237 Ombudsman Pilot Program, 351 One-year rule, 27, 48, 81, 89, 94, 103, 104, 105 foreign filing and, 13, 94, 103, 105 test marketing and, 80-81, 105, 109, 177 Online information as prior art, 104 See also Computer searching; Internet Open claim, 243 Operability feasibility evaluation of, 81, 85 required for machine patent, 101-102 Options, decision chart for, 170-178 Orphan drugs, 30 Overestimation of success, 42 Ownership. See Assignment; Inventorship; Sale of patent rights

#### Ρ

Packaging commercial success and, 81, 84–85, 86 copyright coverage of, 24, 174

ease of, 86 unfair competition and, 17, 29 PAD. See Patent application declaration (PAD) PAIR (Patent Application Information Retrieval), 278, 284, 340, 342, 349, 357 Paper, 257, 259, 260, 261, 269, 270 erasable, 387 for international application, 328, 329 Paper patent, 362, 383 Paper patent records, no longer searchable, 124 Paper trail, of disclosures, 49 Paragraph numbers, in patent application, 270 amended version, 365, 386 Paranoia, of inventor, 41-42, 89, 311 Parent application, 400, 401 Parent claims. See Independent claims Paris Convention, 321, 326, 327, 328 list of members, 323 PCT (Patent Cooperation Treaty) and, 322 Provisional Patent Application and, 76 Partial assignment, 441 Parts of invention avoiding designation as essential, 180 descriptions of, 185, 187, 199-201, 202, 203, 209 names of, 191, 199, 200-201, 203, 208 operation of, 203-204 ramifications of, 184, 205 sources of supply, 184-185, 201 See also Drawings; Materials; **Reference** numerals Passive citation, of prior art, 429 Patent breaking of, 428, 432 common misconceptions about, 16 copies of, 153-154, 159, 163, 166, 357 of your own patent, 341, 389, 413 cross-reference to, in application, 196, 198 defined, 9 eligibility to apply for, 9, 436 foreign. See Foreign patents information sources on, 454-458

infringement of. See Infringement of patent invalid. See Invalid patent issuance of, 13, 321, 341. See also Issue date; Issue fee numbering system for, 136, 144, 151 issue dates and, 427 number of your patent, 389, 413 marking with, 414, 424-425, 427, 432,446 as offensive weapon, 15, 16, 17, 30 ownership of. See Assignment; Inventorship; Sale of patent rights as personal property, 416, 436, 449 as prior art, 12, 15, 104, 105 cited in Office Action, 340, 353, 356, 357, 358 expired patent, 12, 104, 152 filing date and, 349 Information Disclosure Statement and, 198, 276 plagiarizing from, 184 PPA filing date and, 58 in specification, 198, 210 today's demanding standards and, 206 your earlier patent, 348 See also Foreign patents, as prior art prior art cited against, 429-430 rights provided by. See Patent rights scope of, 154-156, 187, 196, 202, 204-205, 225 licensing agreement and, 446 reasons for allowance and, 389 See also Claims, scope of submarine, 426 terminology about, 466-471 term of, 12, 13, 348, 415 appealing to extend, 393 continuation-in-part and, 408 for design patent, 397 filing date and, 393 GATT and, 392 notice of adjustment, 389 online calculator for, 415 three types of, 9-10 trade secrets and, 26-27 unenforceable, 432 See also Design patent; Plant patent; Utility patent

Patentability, 94-118 certificate of, 431 commercial success and, 346 design patent and, 10, 15-16 disclosure of information material to, 287-288, 345 examiner's determination of, 116 examiners' varying standards of, 343 excluded categories, 15-16, 98 flowchart for, 114, 117-118, 137, 138 inventor's qualifications, irrelevance of, 116-117 legal requirements for, 95-96 MPEP chapter on, 349 novelty and, 94, 95, 102-107, 114, 116, 117 PCT search report and, 330 positive factors list and, 82 of processes, Bilski decision and, 97 PTO's high standard of, 350 publication of application and, 278 relevance of prior art to, 287-288 scope of coverage and, 154-156 searcher's opinion on, 127, 139 search report and, 127, 139 statutory classes and, 95, 96-100, 114, 117 summary, 118 trademark rights and, 19 unobviousness and, 95-96, 107-116, 114, 117-118 utility and, 95, 100-102, 114, 117 v. commercial viability, 95 See also Novelty; Unobviousness Patent agents, 125-127 change of examiners and, 404 foreign, 328, 330, 331, 332-333 for foreign filing, U.S.-based, 332 for help with claims, 234 Patent and Trademark Depository Libraries (PTDLs) CD-ROM products at, 148, 157 EAST terminals at, 157, 158 finding inventors' groups at, 41 PubWEST terminals at, 154, 156, 157, 158 searching at, 124, 148, 151, 154, 156-159 Patent and Trademark Office (PTO), 14 addresses of, 482

agents licensed by, 125-127 attorneys licensed by, 17, 126-127 classification system of, 144-145, 147-151, 153 CASSIS and, 148, 151, 157 computer searching and, 139, 140, 162 for designs, 148 complaints to, about inventorexploiters, 307 correspondence with, importance of, 2 delays caused by, 13, 389 electronic filing with. See Electronic Filing System (EFS-Web) email communications with, 284, 347 faxing papers to. See Faxing to PTO forms of, 274, Appendix 7, Appendix 8 frustrations of dealing with, 344, 350 international application filed with, 320, 322, 328-329, 330 mistakes by, 342, 343, 344 monetary penalties of, 256 official dates on documents in, 346 online publications of, 145 photocopying charge of, 387 search facilities at, 143-144 searching at, 124, 143-151, 153-154 telephone numbers of, 483 trademark registration with, 20 trademark search at website of, 20 website of, 140, 162-166 classifications on, 145 patent agents and attorneys on, 126 searches on, 163-165 See also Patent examiners Patent application abandonment of. See Abandonment amendments to. See Amendments assembly of, 282, 283 assignment of. See Assignment attorney for preparation of, 2-3, 206 nondisclosed prior art and, 288 commercialization of invention and, 27, 89 computer program for preparation of, 177

confidentiality of, 12, 26, 176 as constructive reduction to practice, 48 contents of, 181-183 conversion to PPA, 58 conversion to SIR, 395 decision to proceed with, 170, 171, 172-173, 176 deficiency in, notice of, 284, 339 defined, 9 for design patent, 174, 294, 297-298, 300 electronic filing of. See Electronic Filing System (EFS-Web) extensions of, 400-410. See also specific type of extension final checklist for, 283, 284 finaling of. See Finaling of patent application flowchart for, 185, 186 foreign. See Foreign filing after foreign filing, expedited, 297 four main considerations for, 181 hand delivered to PTO, 181 on improvements. See Improvements to invention initial processing of, by PTO, 183 interference and with another application, 105 with issued patent, 394-395 See also Interferences international, 320, 322, 328-329, 330 Inventor's Commandments for, 180 inventors named on, 270, 273, 274, 275, 293, 436-437 keeping original of, 282 by lay inventor, 181 limiting statements in, 180, 196, 199, 202, 204-205, 206, 209 words and phrases to avoid, 196 lost in mail, 281, 282 mailing of, 282, 283 marketing use of, 313 multiple inventions in, 76-77, 184 multiple PPAs prior to, 76 new matter may not be added, 187, 259, 276, 346, 348, 356, 365 in drawings, 238, 386 substitute specification and, 365 number filed per year, 15

paragraph numbers in, 270, 365, 386 parts of, 274. See also specific parts patentability search prior to, 121 patent distinguished from, 9 Petition to Make Special, 282, 293, 295-297, 299 plagiarizing prior-art patents, 184 for plant patent, 300 PPA prior to, 56-61, 72, 75, 76-77, 181 PPA referred to in, 196, 198, 276, 278 preliminary preparation for, 183-185 as prior art, 198, 210 prior art cited against, 429-430 by examiner, 340, 342, 347, 348, 349, 353, 354, 356, 357-365 by public, 396 prosecution of. See Prosecution of patent application protest against, 429-430 provisional. See Provisional Patent Application (PPA) publication of. See Publication of patent application published, as prior art, 210 receipt from PTO for. See Filing receipt restrictions imposed by PTO, 395-396, 400, 405, 406, 409 revival of, 332, 397-398 after Statutory Invention Registration, 409 searching of, 124, 141, 145, 151, 162 selling your invention in, 180, 181, 199, 204, 206, 217-218, 229 serial number of. See Serial number of application status of, finding out, 340, 342, 347, 349 summary of drafting process, 206 test marketing and, 80-81 timing of from filing to issuance, 183 See also One-year rule transferring ownership of, 440-443 what happens after filing, 338-341 See also Abstract; Claims; Drawings; Patent pending status; Specification

Patent application declaration (PAD), 182, 271-273, 275-276 Application Data Sheet and, 182 for continuation application, 403 for design patent application, 271-272, 298, 300 for divisional application, 405 PCT filing date and, 331 See also Supplemental Declaration Patent Application Information Retrieval (PAIR), 278, 284, 340, 342, 349, 357 Patent Application Transmittal, 276-278 for continuation application, 403 for continuation-in-part, 408 for divisional application, 405 for PCT application, 329 Petition to Make Special and, 297 "Patent Applied For," 339 Patent attorneys, 17, 125, 126-127 for appeals, 392 for breaking a patent, 428 changing examiners and, 404 for claims assistance, 234, 350 claims terminology of, 244 contingent-fee, 87, 421, 422-423, 424, 433-434 for extensions of application, 406, 408 fees of, 125, 126-127 for foreign filing, 325, 332 for infringement case, 424 for interference proceeding, 394 for interviewing examiner, 343, 344 Joint Owner's Agreement and, 438 of large companies, 309 licensed to practice before PTO, 17, 126-127 of licensee or buyer, 58 linking claims and, 395 manufacturer's waiver and, 312 military applications and, 325 for ownership and licensing issues, 436, 441, 443, 448 for preparing application, 2-3, 206 nondisclosed prior art and, 288 for prosecution phase, 341-342, 343, 344, 345 for reexamination procedures, 430 for reissue filing, 408

suggested by PTO, 357 for terminal disclaimer, 410 unwise actions of, 2 Patent Cooperation Treaty. See PCT (Patent Cooperation Treaty) Patent deed. See Deed, patent Patent Document Kind Codes, 136, 151 PatentEase computer program, 177 Patent examiners, 143 appeals and, 343, 344, 392, 393 assistance from, 143-144, 153, 343 authorities binding on, 349 bureaucratic attitudes of, 342-343 calls or visits to, 342, 344, 345-346, 350, 385 about proposed amendment, 345, 363, 389 after "final" action, 391 changing, for continuation case, 403-404 claims written by, 225, 234, 278, 341, 365, 385 by European examiner, 321 EAST search tool used by, 124, 125, 140, 143, 144, 145, 154, 158 of European Patent Office, 321, 330 First Action Interview Pilot Program and, 286, 341 inexperienced, 343, 344, 350 international search report by, 328 mistakes by, 342, 343, 349 negotiating with, 345-346 extension of patent term and, 393 after "final" action, 391 Ombudsman Pilot Program and, 351 overwhelmed, 349 piecemeal rejections by, 349-350 rejection of claims by, 183, 226, 234, 237, 238, 245 dealing with, 357-365 defined, 348 after first amendment, 390, 391 in first Office Action, 340, 347, 348-349, 349, 352, 353, 356, 357 is not personal, 343-344, 350 respectful attitude toward, 380 review of application by, 183 showing working model to, 183, 346, 384 thanking or praising, 381

turnover of, 349 unobviousness determination by, 116 varying standards of patentability, 343 See also Office Action (OA) Patent Fetcher, 153, 357, 389 PatentIn, for sequence listing, 188 Patent Interference Examiner, 394 Patent law desiderata for, 449-450 incorrect assumptions about, 118 See also Case law; Statutes PatentMax, 141 Patent number marking, 414-415, 424-425, 427, 432 false, 415, 432 by licensee, 446 Patent pending notice, 176, 339 illegal use of, 176, 339 Patent pending status, 12, 339 of design patent, 298 electronic information retrieval during, 342, 357 Express Mail and, 282 filing receipt and, 284, 339 in foreign countries, 396 infringement and, 12, 13, 339, 396, 426 marketing of invention during, 284, 304-305, 312, 313 product clearance and, 428 Provisional Patent Application and, 57, 58, 59, 339 public disclosure during, 284 secrecy during, 176, 284, 338, 339 "Patent profanity," 196, 209 Patent professionals, 125-127. See also Patent agents; Patent attorneys Patent Prosecution Highway, 297, 332 Patent rights, 14-15, 16, 415-416 "extended" by trademark, 19 loss of, 14, 432 overlap with copyright, 23-24 sale of. See Assignment; Sale of patent rights summary, 434 See also Property rights, of patent owner Patents.com, 141 Patent search, 121-167

for Accelerated Examination Program, 295 of applications, 124, 141, 145, 151, 162 to avoid infringement, 123, 427-428 to break patent, 428 by computer. See Computer searching for design patents, 123, 148, 159, 162, 174 do-it-yourself in PTO, 124, 143-151, 153-154 of foreign applications, 428 foreign filing and, 322, 328, 329, 330 relevant prior art found in, 287 of foreign patents, 124, 140, 141, 154, 162, 166 list of resources for, 455-456 paper records and, 124 for patents that cite your patent, 417 Petition to Make Special and, 295 professional searchers for, 123-124, 125-127, 128, 139 analyzing the report, 127, 132-135, 137-139 opinions on patentability, 127, 139 preparation of, 127 at PTDL, 124, 148, 151, 154, 156-159 PTO's request for information from, 345 purposes of, 121-123 quality of, 124-125 skipping the search, 123 summary, 167 supplemented by non-patent literature, 143, 166-167 types of searches, 124 See also Classification searches; Information Disclosure Statement (IDS); Keyword searches; Prior art Patent trolls, 426 Pat2PDF, 153 PCT-Easy software, 329 PCT (Patent Cooperation Treaty), 320, 321, 322, 324, 327, 328-330, 331-332, 333 databases of applications under, 141 fees, 329, 476 online filing, 329 scam based on application under, 332, 418

software for completing forms, 329 before U.S. application, 331 written resources about, 333 PDF (Portable Data Format) conversion utilities for, 73, 74, 261, 285 copies of searched patents in, 154 in Electronic Filing System, 72, 73, 74, 256, 284-287 for copies of non-U.S. patents, 287 for design patent application, 300 embedded fonts in, 74, 286 for PCT application, 329 rejected by server, 286 PTO drawing requirements for, 261 PTO forms in, 274 Periodicals for advertising invention, 315 as prior art, 47, 104, 151, 152, 153, 183-184, 210 for publicizing invention, 316 See also Technical articles Perjury, on patent application, 274, 275 Perpetual motion machines, 15, 34, 101-102, 183 Perspective (isometric) views, 191, 192, 207, 260, 262 Petition for Extension of Time, 397, 398 Petitions to Commissioner of Patents and Trademarks, 392, 409 fees for, 475 faxing of, 347 for filing color drawings, 257 for filing photos, 257 objections and, 348-349 to revive application, 332, 397-398 fee for, 475 to revive patent, after unpaid maintenance fee, 420 Petition to Make Special, 282, 293, 295-297, 299 PGL syndrome, 41-42, 311 Phantom lines, 261, 263 Philippines, 326, 395 PHOSITA (person having ordinary skill in the art), 108, 110, 111, 201, 240, 351, 385 Photos color, 257

digital, for use in CAD, 264, 268-269 filed with PTO, 257, 259 for marketing, 313, 316 in notebook, 53 picture-taking technique, 268-269 scanning of, 264, 268 as sketching aids, 191 tracing of, 264, 266, 267 of working model, 309 Pictures. See Drawings; Photos Piecemeal prosecution, 349-350 Planning, decision chart for, 170–178 Plant, utility patent for, 10, 94 Plant patent, 10, 30 application for, 300 legal requirements for, 94 numbering system for, 136 PTO fees for, 14 summary, 31-32 term of, 13 See also Patent Plant Variety Protection Act, 10, 30, 94 Plasmids, 187-188 Plastic products, marketing of, 310 "Plurality of," 242, 243, 359 Positive and negative factors test, 82-87, 313 Postcard, return receipt, 256 with amendment, 387 with continuation application, 403 with design patent application, 298, 300 with Information Disclosure Statement, 288 with Issue Fee Transmittal, 390 with maintenance fee, 420 Petition to Make Special and, 297 with Provisional Patent Application, 59, 61, 74, 75, 76 with regular patent application, 276, 281, 284, 338 when returned, 338 Post Office Patent, 77 Power-One v. Artesyn Tech, 240 PPA. See Provisional Patent Application (PPA) Preamble of claim, 227, 240, 241, 242, 245 in Jepson claim, 243 longer, in amendment, 363

Preamble of design patent application, 294, 298 Pre-Appeal Brief Request for Review, 350, 392 Preferred embodiment, 180 Preliminary Amendment, 348 in divisional application, 405 Premium marketing route, 316-317 Presentation to manufacturer, 312-313 Press release, 413 Prima facie obviousness, 110, 383 Prima facie unpatentability, 288 Primes in figure numbers, 191 in reference numbers, 200, 262 Printed matter patentability of, 98 as prior art, 104 See also Copyright; Publication Prior art, 102-106 age of, 357 antedating a reference, 46-47, 57 breaking a patent and, 428 cited against patent, 429-430 cited against patent application, 429-430 by examiner, 340, 342, 347, 348, 349, 353, 354, 356, 357-365 by public, 396 claims and, 151, 152, 153, 155, 225, 226, 233-234, 240, 242, 250 dependent, 245 closest known, in notebook, 53 combination of references as, 113-116, 382, 383-384 continuation application and, 393 defensive publication and, 175 defined, 102 discovered after filing, 342 discussed in specification, 180, 181, 198, 209, 210-212 important tip for, 201 doctrine of equivalents and, 423 drawings in, 184 drawings of, in your patent application, 191, 193, 198 duty to inform PTO of, 182, 275, 287, 342, 345, 429 effective date of, 358 PPA and, 104 failure to disclose, 14, 288

field of invention and, 181 foreign filing and, 321, 326 formatted as table, 198, 210 infringement suit and, 288, 432 never make admissions about, 345, 379-380 novelty and, 95 online, 104 orderly file of, 282 patent as. See Patent, as prior art problems with, already known, 180, 198 Provisional Patent Application and, 47, 57, 59 publication of application and, 396 published patent application as, 198, 210 reexamination based on, 430, 431 relevance to patentability, 287-288 review of, for preparing application, 183-184, 185 on software inventions, 159 Statutory Invention Registration as, 408-409 summary, 106 unobviousness and, 107-108, 108, 113-116 See also Information Disclosure Statement (IDS); Novelty; Patent search Priority date, foreign filing and, 321, 330 Priority of inventorship, 48 in foreign patent law, 326, 395 interference and, 46, 394 Provisional Patent Application and, 57 Prior user's rights, 28, 176 Private PAIR, 278, 284, 340, 342, 349, 357 Problem solving by inventing, 35-37 marketing success and, 85 unobviousness and, 112 Process claims. See Method (process) claims Processes, manufacturing as trade secrets, 26 unusual, detailing in application, 187 See also Production of invention

Process patents. See Method (process) patents Product claims linked to process claims, 395 See also Articles of manufacture (manufactures) Product clearance, 426-429 Production of invention ease of, 83 facilities for, 85 See also Manufacturers; Manufacturing processes Product liability risk, 85 licensing agreement and, 446 Professional Inventors' Alliance, 180 Profit, alternative routes to, 305, 306, 308 Profitability of invention, 85 Programs. See Software; Software patents Projection lines, 261 Project team approach, 304 Prolixity of claims, 236, 245 Property rights of patent owner, 416, 436, 449 See also Patent rights Proprietary Submission Agreement, 311-312 Prosecution history estoppel, 423 Prosecution of patent application defined, 341 delays during, term of patent and, 348, 389, 393 for design patent, 396-397 after "final" Office Action, 341, 390-394 foreign filing during, 345 general considerations during, 341-351 intervals and dates during, 342 Inventor's Commandments for, 338 licensee's responsibilities for, 446 monitoring other applications during, 394 negative admissions during, 338, 345 Ombudsman Pilot Program for, 351 piecemeal, 349-350 PTO reference books and, 344-345 publicly available information on, 278

request for continuing examination and, 404 situations not covered in this book, 342-343 summary, 398 See also Amendments; Extension applications; Office Action (OA) Pro se inventors, 2 claims written by examiner for, 234 new matter added by, 346 PTO's flexibility with, 342 Prototype. See Working model (prototype) Provisional Patent Application (PPA), 13, 56-77 advantages of, 57-58, 59 assignment of, 441 basic features of, 56-57 cautions about, from PTO, 60 changes to invention after filing of, 58, 60, 76 checklist for, 76 claiming benefit of, 104, 198, 276, 278 despite different owner, 441 of multiple PPAs, 58 claims in, 61, 70-71, 72, 73, 74, 76 contents of, 182 conversion to regular patent application, 58, 61 cross-reference to, in application, 196, 198 design patents and, 14, 60, 397 disadvantages of, 58, 59, 60 drawings for, 61, 64, 72, 73, 74, 75, 76, 182 examples of, 61, 62-71 filing by mail, 61, 74-75, 76 filing electronically, 61, 72-74 foreign filing and, 60, 73, 75, 76 specific procedures, 322, 325, 328, 330, 331 full disclosure in, 185 misconceptions about, 60-61 multiple, prior to one RPA, 58, 76 multiple inventions in one PPA, 58, 72,76 one-year rule and, 80-81, 94 online system to prepare and file, 76 patent pending status and, 57, 58, 339

plant patents and, 14 preparation of, 61, 72 as prior-art reference, 47 in prosecution phase, 358 recommended uses of, 61 regular application converted to, 58 sections of, 196, 200-203, 203-204, 205 selling rights to invention and, 170, 172 showing to prospective manufacturer, 313 summary, 77 test marketing and, 80-81 uses of, 57-58 Proximity symbols, 142 PTDLs. See Patent and Trademark Depository Libraries (PTDLs) PTO. See Patent and Trademark Office (PTO) Publication defensive, 175, 401, 408-409 of patent, on issue date, 413 as prior art, 104, 106, 151, 152, 183-184 table of, in specification, 198, 210 See also Public use or disclosure Publication date, of prior art, 358 Publication fee, 183, 276, 341, 389 Publication of patent application, 183 advantages and disadvantages, 396 citation of prior art and, 349, 429 after earlier PPA, 60 18-month system, 12, 26, 320-321, 339, 348 advantages and disadvantages, 396 infringement and, 426 product clearance and, 428 offensive rights and, 15 patentability and, 278 of PCT application, 330 "provisional" rights against infringer and, 13 by SIR, 395, 401, 408-409 computer search and, 163 numbering system for, 136 Thursdays online, 413 See also Nonpublication Request (NPR) Publicity, 315-316

press release, 413 See also Advertising Public-relations firm, 316 Public use or disclosure foreign filing and, 320, 321, 322, 326 one-year rule and, 13, 89, 91, 94, 104 during patent pending period, 284 as prior art, 104-105, 106 Provisional Patent Application and, 61,76 See also Disclosure PubPA (published patent application). See Publication of patent application PubWEST, 124, 140, 154, 157, 158 Punctuation rules, 206 for claims, 9, 235, 251 Purpose of invention, in notebook, 50

## Q

QPAT, 141 Qualifier, in computer searching, 141 Quirky.com, 175

#### R

Radio publicity, 316 Ramifications, 38, 184, 187, 204 defined, 184 recorded in notebook, 50, 51, 53 in sample patent application, 218 witness's invention of, 50 See also Embodiments: Improvements to invention RCE (request for continuing examination), 350, 390, 393, 400, 401, 402, 404-405 "Read on" a device or process, 152 Recapture, 407 Receipts for loaned materials, 49 for purchases, 53 See also Filing receipt; Postcard, return receipt Recesses, reciting in claims, 243 Recipes, 110, 113 Recombinant DNA, 295. See also DNA Record, of database, 141 Recordation Form Cover Sheet, 293 Records. See Documentation of invention Reduction to practice (RTP), 48, 103 interference and, 46, 395, 433

Provisional Patent Application as, 57, 59 Reexaminations, 430, 431 numbering system for, 136 Reference numerals, 182, 198, 199-200, 204, 207, 214 in abstract, for foreign filing, 205, 219 in claims, 243 on drawings, 61, 64, 69, 72, 262, 263 suffixes or primes in, 200, 207, 262 **References** Cited on abstract page, 143, 154 in classification searching, 145 Information Disclosure Statement and, 287 Notice of, 351, 354, 356, 358 on printed patent, 182 Re-file. See Substitute application Registered eFiler, 73, 256, 284, 285, 347 amendment filing by, 338 continuation application of, 393 email correspondence with PTO, 284 errors in printed patent and, 413, 414 First Action Interview Pilot Program for, 286, 341 Information Disclosure Statement of, 286, 288 replacement drawing sheets of, 386 request for Certificate of Correction for, 414 request for continuing examination of, 404 See also Electronic Filing System (EFS-Web) Registered trademark, 20-21 Regular patent application (RPA). See Patent application Reissue applications, 400, 401, 407, 408 **Reissue** patents assignment of, 441 numbering system for, 136 in Official Gazette, 159 Remarks. See Amendments, remarks section of Republic of China (Taiwan), 321, 333 Request for continuing examination (RCE), 350, 390, 393, 400, 401, 402, 404-405

Request for Copy of Missing Reference, 342 Request for Expedited Examination, 295 Request for Expedited Examination of a Design Patent Application, 300 Request form, for PCT application, 328, 329 RESAM (Record, Evaluate, Search, Apply, Market), 31, 32 Research federally sponsored, 181, 198, 298 grants for energy-related inventions, 315 joint agreement for, 105 on marketability, 87-88 royalties or proceeds used for, 416 See also Experimentation Response, v. amendment, 341, 363 Reverse engineering, 27, 173, 175 unobviousness and, 362 Revival of application, 332, 397-398 after Statutory Invention Registration, 409 Right-brain thinking, 39-40 Rocket Docket, for design patent, 123, 300 **Royalties** contingent-fee intermediary and, 306 to employee, 440 income tax on, 433 from infringer, 421, 424 18-month publication system and, 12,339 for infringement during pendency, 13, 339, 426 to joint owners of patent, 438 from licensee, 14, 443-449 for foreign sales, 325 **Proprietary Submission** Agreement and, 311 rate of, 447-449 used for research, 416 from Quirky.com, 175 RPA (regular patent application). See Patent application RTP (reduction to practice), 48, 103 interference and, 46, 395, 433 Provisional Patent Application as, 57, 59

Rule 8, 387, 393 Rule 10, 282, 346, 393 Rule 17, 295, 397, 409 Rule 45, 270 Rule 48, 274 Rule 52(e), 188, 189, 203 Rule 53(b), 393, 403, 405, 408 Rule 56, 287 Rule 71(d), 203 Rule 71(e), 203 Rule 72, 199 Rule 73, 199 Rule 75, 227, 240 Rule 77, 182, 199 Rule 83, 238, 386 Rule 84, 260 Rule 96, 203 Rule 97, 288, 429 Rule 98(a), 288 Rule 98(d), 403, 405, 408 Rule 99, 348, 429 Rule 102, 295 Rule 105, 345 Rule 111, 344, 347, 380 Rule 113, 390 Rule 114, 393, 404 Rule 116, 390, 391 Rule 130, 409 Rule 132, Declaration Under, 346, 384 Rule 136, 332, 397 Rule 137, 397-398 Rule 181, 390 Rule 191, 390 Rule 291, 429-430 Rule 312, 389 Rule 321, 409 Rule 378, 420 Rule 501, 430 Rule 510, 430 Rule 701, 393 Rule 902, 430 Rules of Practice, of PTO, 5, 96, 344-345, 349 Russian Inventor's Certificates, 104. See also Soviet republics, former

#### S

Safety factors, marketability and, 82, 85 "Said," used as article, 202, 225, 234–235, 243, 244, 251, 356, 363 Salability. See Commercial viability evaluation Sale of patent rights, 14, 314, 436 auctioneer for, 434 future prospects for, 80 to infringer, 421 search results and, 122 tax consequences of, 433 use of proceeds for research, 416 See also Assignment; Marketing of invention SBA (Small Business Administration), 315 Scale model, 89. See also Working model (prototype) Scams, 417-418 Scanning of documents to PDF format, 73, 285, 286 of drawings to PDF format, 261 of photographs for CAD manipulation, 264, 268 of signed documents, 347 assignment, 441 Science search engine, 167 Scientific principles patentability and, 15 See also Laws of nature Scirus search engine, 167 Scope of claims, 187, 196, 202, 204-205, 225, 231, 249 Scope of patent, 154-156, 187, 196, 202, 204-205, 225 licensing agreement and, 446 reasons for allowance and, 389 Sculpture, copyright coverage of, 24, 25 SE. See Small-entity fees; Small-entity status Sealed envelope, evidentiary value of, 77 Search. See Patent search; Trademark search Search engines, 167 Searcher's Worksheet, 146 Search fee, for utility patent, 13, 278 Search professional, 123-124, 125-127, 128, 139 analyzing report of, 127, 132-135, 137-139 opinion on patentability, 127, 139

preparation of, 127

Search report, 127, 132-135, 137-139 Search term, 142. See also Keyword searches Secondary meaning, 18, 29, 426, 429 Second Office Action, 341, 351, 390, 391, 393 Secrecy. See Confidentiality Secrecy Order, from PTO, 325, 415 Section 101, etc. See Statutes Sectional views, 193, 194, 207, 262-263 Self-confidence, 41 Self-improvement, books on, 458 Selling of invention. See Commercial use or sale of invention; Sale of patent rights Separability requirement, in copyright law, 24 Sequence listing, 181, 188, 189, 198, 205, 219 transmittal letter and, 276 See also DNA; genes Serial number of application, 281, 284, 338, 339 of continuation application, 393, 403 of divisional application, 405 in Electronic Filing System, 74, 286 of international application, 330 on Office Action, 351 request for continuing examination and, 404 Service marks, 18, 21 Sexually reproducible plants, 10, 30, 94 Shading, in drawings, 262 Shapes commercial success and, 81 copyright coverage of, 23-24, 25 design patent involving, 29 discussed in specification, 205, 209 terms for, 463-464 as trademarks, 18, 429 utility patent involving, 23-24 Sharper Image, 316 Shoketsu, Festo v., 122, 246, 348, 423 Shop rights, 438, 440 Signatures acceptability of copies, 387 on Cover Sheet for PPA, 72 faxing documents with, 347 in lab notebook, 53, 54 scanning documents with, 347, 441

slash-sandwiched, 72, 450 S-signature, 72, 73, 450 Signing documents, 256, 275 Single document rule, 107 SIR (Statutory Invention Registration), 395, 401, 408-409 computer search and, 163 numbering system for, 136 Sketches for formal drawings, 264, 265-267 methods for drawing, 265-267 in notebook, 50, 51, 53 in patent application, 257, 259, 264 preliminary, 189, 191, 193, 206, 207 See also Drawings Sleep, creativity during, 36, 40, 45 Slogans advertising, 17, 21 copyright law and, 22 unfair competition and, 17, 29 Small Business Administration (SBA), 315 Small-Entity Declaration, 182 Small-entity fees, 13, 276, 278 for Provisional Patent Application, 74,75 Small-entity status cancellation of, 342 claiming, 278 criteria for, 75 Petition to Make Special for biotechnology patents, 295 Smells, as trademarks, 18 Software copyright for, 15, 17, 22, 23, 25 of material in patent application, 203 creativity-enhancing, 40 as means component of claim, 236 for preparing patent application, 177 for PCT filing, 329 as trade secret, 15, 27 Software patents, 10, 15, 23 application for, 181, 188-189, 190, 203 alternative embodiments in, 184 with CD-ROM, 181, 189, 198, 203, 276 claims in, 99, 228-229, 230, 236, 238-239 controversy about, 159

foreign, 326 marketability and, 83 patentability and, 15, 97, 98, 99, 102 Provisional Patent Application for, 72 royalty rates for, 447, 448 searching of, 159 Sounds, as trademarks, 17, 18 Source code, 187, 188, 189 Source Translation and Optimization (STO), 159 Soviet republics, former, 320. See also Russian Inventor's Certificates Species of invention, 395-396 Specification amending, 183, 348, 364, 365, 381 after allowance, 389 checklist for draft of, 206, 208-209 claims and, 185, 200, 204-205, 209, 225, 226, 227, 236, 237 in Accelerated Examination Program, 295 in continuation-in-part, 407 meaning of terms and, 225, 288, 431 means clauses and, 233, 236, 239, 250 Section 112 rejections and, 385 claims as part of, in statutory sense, 276 color drawing mentioned in, 257 computer program included in, 181, 187, 203 of continuation application, 393, 403 copyright of, 203 of design patent application, 294, 298, 300 of divisional application, 405 drafting of, 193-206 finaling of, 269-270 admonition to not fold, 263 full disclosure requirement, 185, 187, 196, 201, 351 glossary in, 202-203, 209, 237 grammatical articles in, 202 handwritten corrections to, 270, 276 limiting statements in, 180, 196, 199, 202, 204-205, 206, 209 words and phrases to avoid, 196 of method patent application, 200

most common error in, 187 negative statements in, 196 Office Action objecting to, 183, 340, 347, 353, 356 page layout of, 210-211, 269, 270 in patent search, 134, 151 of Provisional Patent Application, 73, 74, 75, 76 of reissue patent, 400, 408 reviewing draft of, 205-206 of sample patent application, 210-222 sections of, 181-182 skeleton version, to copy into word processor, 196, 197 statutory requirements for, 185, 187, 201 in statutory sense, 276 summary of, in abstract, 182, 199, 205 summary section of, 182, 199 Inventor's Commandment and, 180 in sample patent application, 212 Spelling errors, 195, 208, 269 S-signature, 72, 73, 450 SSM (statutory subject matter). See Statutory classes State laws trademarks and, 19, 20, 21 trade names and, 19 trade secrets and, 28 unfair competition and, 29 Statement of Respective Contributions, 437 State Street Bank case, 98, 99, 239 Status seeking, by purchasers of product, 84 Statutes, 96 on claims, 226 Constitutional wording that authorizes, 96 desiderata for, 449-450 of foreign countries, 326, 395 information sources on, 454, 455 legal citations, 5 prosecution phase and, 344, 345, 349 revisions being considered in Congress, 3, 180 Section 101, 95, 96, 97, 409

Section 102, 94, 95, 102, 104-106, 108, 109, 116, 117 claims writing and, 233 design patent and, 397 one-year rule in, 81 prosecution and, 349, 350, 356, 359, 360, 364, 365, 380, 382, 385 on reduction to practice, 48 Section 103, 94, 95, 107-108, 109, 116 Accelerated Examination Program and, 295 claims writing and, 233-234, 243 design patent and, 397 prosecution and, 350, 356, 359, 360, 363, 364, 380, 382, 385 wording of, 107-108 Section 112, 185, 187, 201 appeals court decisions and, 430 claims and, 226, 231, 232-233, 234, 235-236, 240, 242, 245 prosecution and, 351, 356, 363, 383, 384-385 Section 262, 274 Section 284, 421 Section 285, 421 Section 292, 415 See also Patent law Statutory classes, 95, 96-100, 114, 117 claims associated with, 225, 241 inventions that don't fit into, 99 Provisional Patent Application and, 72 Statutory Invention Registration (SIR), 395, 401, 408-409 computer search and, 163 numbering system for, 136 STO (Source Translation and Optimization), 159 Strong patent, 116, 123 commercial viability and, 87 contingent-fee litigator and, 421, 449 EAST search system and, 140 proposed revision of statutes and, 180 publication of application and, 396 Structural clauses, 251 Subclasses, 144, 145-151, 153 of continuation application, 403 for designs, 148

in PTDL search, 156 of your application, 395 See also Classification searches Subconscious problem solving, 40 Sublicensees, 446 Submarine patent, 426 Subscripts, in specification, 188, 202 Substitute applications, 400, 401, 409 Substitute specification, 365 Success. See Commercial success Summary, of specification, 182, 199 Inventor's Commandment and, 180 in sample patent application, 212 Superconductivity, 295 Supervising Patent Examiner, 351 Supplemental Amendment, 348 Supplemental cases. See Extension applications Supplemental Declaration with amended claims, 389, 390 with continuation application, 403 with request for continuing examination, 405 Supplemental Information Disclosure Statement (IDS), 329, 340, 342, 345, 394 Suppliers, 184-185, 201 Supporting Declaration, for PTMS, 296, 297 Supreme Court, U.S., 392, 430 Surgical operations, 97, 416-417 Swearing behind references, 47, 48, 349, 358 Symbols design patent for, 298 unfair competition and, 29 See also Trademark Synergism, 108, 113, 362

#### Τ

Taiwan (Republic of China), 321, 333 Talk shows, 316 Taxes, 47, 48, 433 Technical articles LexPat searching of, 141 as prior art, 104, 153 as Provisional Patent Application, 58, 59 See also Periodicals Technical diary, 45, 50. See also Documentation of invention Technical terms, 460-465 Technology Center Ombudsman, 351 Technology Centers, 340 Teleflex, KSR v., 115 Telephone numbers, for PTO, 483 Television publicity, 316 Term, in computer searching, 141 Terminal disclaimer (TD), 348, 402, 407, 409-410 Terminology on patents, 466-471 technical, 460-465 Term of patent. See Patent, term of Terrorism, inventions related to, 37, 85, 293, 295 Testing of invention. See Building and testing Test marketing, 80-81, 177 to facilitate financing, 314 foreign filing and, 80, 177 one-year rule and, 80-81, 105, 109, 177 unobviousness and, 109 warning notice on product, 177 Text files, in electronic filing, 189 Thailand, 321, 333 "The," correct use of, 202, 225, 234-235, 243, 244, 251 Theft of invention consultants and, 88-89 documentation and, 46, 48, 173 exhibited in trade show, 316 by invention broker, 306 lawsuit for, 46, 312 by manufacturer, 172, 312 one-year rule and, 94 patent application and, 172, 304 Provisional Patent Application and, 57-58,61 test marketing and, 177 See also Confidentiality; Infringement of patent; Nondisclosure agreement (NDA); Trade secrets Theoretical phenomena, 102 TIFF. See Alterna-TIFF viewer Timing. See Dates; Deadlines Title of design, 294, 298 of invention, 181, 196, 240, 241, 275 amendment of, 367

in notebook, 50, 51, 53 unfair competition and, 29 Toys marketing of, 310 royalties for, 448 Tracing, 264, 266, 267 Trade dress, 17, 29, 174 Trademark, 17, 18-21 abandonment of patent application and, 394 of chemical used in invention, 188, 203 combined with other coverage, 24 commercial success and, 81, 173-174, 175, 394 common law, 20 of components of invention, 203 creations covered by, 30 defined, 18-19 dilution of, 19 domain name and, 21 fees associated with, 478, 479 information sources, 455 infringement of, 19-20, 429 by domain name, 21 by imported goods, 31, 425 online registration of, 20 recorded with U.S. Customs and Border Protection, 31, 425 registered, 20-21 specification and, 203 summary, 32 unfair competition and, 29, 31 Trademark search, 20 Trade name, 18-19 Trade organizations, trademark registration with, 20 Trade secrets, 12, 17, 25-28 abandonment of patent application and, 394 creations covered by, 30 defined, 25-26 18-month publication system and, 396 of employer, 440 full disclosure in patent application, 201 law regarding, 17 in marketability evaluation, 87, 88-89 options for use of, 174, 175-176

patents and, 26–27 prosecution phase and, 364 summary, 32 trade dress as, 174 trademark as, 19 witnesses to records and, 47, 54 Trade shows, 310, 316 foreign patent law and, 326 Transmittal letter. *See* Patent Application Transmittal Treaties, international, 320–322, 323–324 Trolls, 426 20 questions, 41

#### U

Unfair competition, 17, 29, 30, 32 state laws, 19 trade dress and, 174 See also Competitors Universal License Agreement, 444-447 Unobviousness, 10, 13, 114, 117-118 all possible arguments for, 359, 361-362 basic concept of, 108-109 claim drafting and, 225, 226, 233-234 of combinations, 110, 113-116, 356, 362, 363, 365, 382, 383-384 design patents and, 111 discussed in patent application, 204 examiner's determination of, 116 examples of, 109-111 marketability and, 87 in patentability flowchart, 114, 117-118 patent search and, 122 response to Office Action and, 359, 360-365 scope of patent coverage and, 155, 156 secondary factors in, 108-109, 111-116, 114, 117, 118, 137, 384 See also Obviousness Unpatentability, prima facie case of, 288 Unpatentable inventions abandoning application for, 345 legality of, 155 licensing or sale to manufacturer, 173-174

making and selling it yourself, 175 marketability of, 121 submitting to Quirky.com, 175 U.S. Code of Federal Regulations (CFR), 5, 92, 330. See also specific rule number, under Rule U.S. Code (USC), 5, 96. See also Statutes U.S. Constitution, 96 U.S. District Courts, 430 U.S. Supreme Court, 392, 430 U.S.S.R. Inventor's Certificates, 104 Utility, 95, 96, 100-102, 114, 117 in Accelerated Examination Program, 295 Utility patent, 10 abstract page of, 11 conversion to design patent, 397 creations covered by, 30 design patent converted to, 397 design patent on same device, 297-298 in-force period of, 13 legal requirements for, 95-96 numbering system for, 136 for plant, 10, 94 PTO fees for, 13–14 shape or design associated with, 23-24, 102 summary, 31 v. copyright, 22-23 See also Patent

### V

Vellum, 261, 264 Venture capitalist (VC), 314–315 Verified showing, 393 Views, 262–263 enlarged, 207, 263 exploded, 191, 192, 199, 260, 261, 262, 263 isometric (perspective), 191, 192, 207, 260, 262 sectional, 193, 194, 207, 262–263 Virtual prototype, 81, 89, 309 Voluntary amendments, 348, 385–386 Voting machines, 37

#### W

Waivers, of manufacturers, 172, 311–312, 314

Weak patent, 116, 137, 139, 432 Weasel words, 242-243 Website names. See Domain names Website of inventor, 409 Website resources, 454-456. See also Internet WEST (Web-based Examiner Search Tool). See PubWest Whack-a-Mole rejections, 349-350 "Whereby" clauses, 228, 229, 230-231, 243, 244, 245 adding, in amendment, 363, 364 Whimsical inventions, 101 White pigment to correct drawings, 261 to correct typewritten lines, 270 Wild cards, 141-142, 166 Witnesses to building and testing, 46, 54, 56, 58, 59, 60

to computer printout, 53, 56 Document Disclosure Program and, 56 to Invention Disclosure, 55, 56 to items affixed in notebook, 53 to notebook, 50, 53-54, 89 ramifications invented by, 50 to trade secrets, 47, 54, 175 Words and phrases to avoid, 196 Working model (prototype) in marketing evaluation, 81, 85, 86, 88 for marketing to companies, 308-309, 312-313, 314 operability of, 81, 85 sending to prospective manufacturer, 314 showing to examiner, 183, 346, 384 showing to venture capitalist, 315

at trade show, 316 virtual, 81, 89, 309 *See also* Building and testing; Model maker Work made for hire, 22 World Intellectual Property Organization (WIPO), 140, 321, 322, 329, 330, 333 application format and, 270 World Trade Organization (WTO), 103 Writer's block, 50, 195 Writing style, for specification, 193, 195, 201–202, 205, 208


### X

X patents, 144 XRs. See Cross-references







**The Small Business Start-Up Kit** \$29.99




How to Write a **Business Plan** \$34.99




The Executor's Guide \$39.99



The Criminal Law Handbook \$39.99



**Make Your Own Living Trust** \$39.99




**Patent It Yourself** \$49.99

ORDER ANYTIME AT WWW.NOLO.COM OR CALL 800-728-3555




# Bestsellers




Form Your Own Limited Liability Company \$44.99




Plan Your Estate \$44.99




How to File for Chapter 7 Bankruptcy \$39.99



Deduct It! Lower Your Small Business Taxes \$34.99



Retire Happy \$19.99



Every Landlord's Tax Deduction Guide \$39.99

ORDER ANYTIME AT WWW.NOLO.COM OR CALL 800-728-3555

# **NOLO** Online Legal Forms

Nolo offers a large library of legal solutions and forms, created by Nolo's in-house legal staff. These reliable documents can be prepared in minutes.

#### **Create a Document**

- Incorporation. Incorporate your business in any state.
- LLC Formations. Gain asset protection and pass-through tax status in any state.
- Wills. Nolo has helped people make over 2 million wills. Is it time to make or revise yours?
- Living Trust (avoid probate). Plan now to save your family the cost, delays, and hassle of probate.
- Trademark. Protect the name of your business or product.
- **Provisional Patent.** Preserve your rights under patent law and claim "patent pending" status.

#### **Download a Legal Form**

Nolo.com has hundreds of top quality legal forms available for download—bills of sale, promissory notes, nondisclosure agreements, LLC operating agreements, corporate minutes, commercial lease and sublease, motor vehicle bill of sale, consignment agreements and many, many more.

#### **Review Your Documents**

Many lawyers in Nolo's consumer-friendly lawyer directory will review Nolo documents for a very reasonable fee. Check their detailed profiles at Nolo.com/lawyers.

# Nolo's Bestselling Books




The Inventor's Notebook A Patent It Yourself Companion \$24.99

### How to Make

Patent Drawings A Patent It Yourself Companion \$29.99





#### **Profit From Your Idea**

How to Make Smart Licensing Deals \$34.99



Patent Pending in 24 Hours \$34.99

Every Nolo title is available in print and for download at Nolo.com.

# **A NOLO** *Lawyer Directory*

## Find an Intellectual Property Attorney



- Qualified lawyers
- In-depth profiles
- A pledge of respectful service

When you want help protecting your intellectual property, you don't want just any lawyer—you want an expert in the field, who can give you and your family up-to-the-minute advice. You need a lawyer who has the experience and knowledge to answer your questions, whether they're about provisional patents, trademark, patent, copyright or trade secret law.

**Nolo's Lawyer Directory** is unique because it provides an extensive profile of every lawyer. You'll learn about not only each lawyer's education, professional history, legal specialties, credentials and fees, but also about their philosophy of practicing law and how they like to work with clients.

All lawyers listed in Nolo's directory are in good standing with their state bar association. Many will review Nolo documents, such as a will or living trust, for a fixed fee. They all pledge to work diligently and respectfully with clients—communicating regularly, providing a written agreement about how legal matters will be handled, sending clear and detailed bills and more.

### www.nolo.com

The photos above are illustrative only. Any resemblance to an actual attorney is purely coincidental.

# **NOLO** Keep Up to Date

Go to Nolo.com/newsletters to sign up for free newsletters and discounts on Nolo products.

- Nolo Briefs. Our monthly email newsletter with great deals and free information.
- **Nolo's Special Offer.** A monthly newsletter with the biggest Nolo discounts around.
- **BizBriefs.** Tips and discounts on Nolo products for business owners and managers.
- Landlord's Quarterly. Deals and free tips just for landlords and property managers, too.

Don't forget to check for updates at Nolo.com. Under "Products," find this book and click "Legal Updates."

# Let Us Hear From You



Register your Nolo product and give us your feedback at Nolo.com/book-registration.

- Once you've registered, you qualify for technical support if you have any trouble with a download or CD (though most folks don't).
- We'll also drop you an email when a new edition of your book is released—and we'll send you a coupon for 15% off your next Nolo.com order!

PAT15

# A NOLO and USA TODAY

Cutting-Edge Content, Unparalleled Expertise



The Busy Family's Guide to Money by Sandra Block, Kathy Chu & John Waggoner • \$19.99

#### **The Work From Home Handbook**

Flex Your Time, Improve Your Life by Diana Fitzpatrick & Stephen Fishman • \$19.99

#### **Retire Happy**

What You Can Do NOW to Guarantee a Great Retirement by Richard Stim & Ralph Warner • \$19.99

# The Essential Guide for First-Time Homeowners

Maximize Your Investment & Enjoy Your New Home by Ilona Bray & Alayna Schroeder • \$19.99

#### **Easy Ways to Lower Your Taxes**

Simple Strategies Every Taxpayer Should Know by Sandra Block & Stephen Fishman • \$19.99

#### **First-Time Landlord**

Your Guide to Renting Out a Single-Family Home by Attorney Janet Portman, Marcia Stewart & Michael Molinski • \$19.99

#### **Stopping Identity Theft**

10 Easy Steps to Security by Scott Mitic, CEO, TrustedID, Inc. • \$19.99

#### The Mom's Guide to Wills & Estate Planning

by Attorney Liza Hanks • \$21.99

#### **Running a Side Business**

How to Create a Second Income by Attorneys Richard Stim & Lisa Guerin • \$21.99

#### **Nannies and Au Pairs**

Hiring In-Home Child Care by Ilona Bray, J.D. • \$19.99

#### The Judge Who Hated Red Nail Polish

& Other Crazy But True Stories of Law and Lawyers by Ilona Bray, Richard Stim & the Editors of Nolo • \$19.99

Prices subject to change

ORDER ANYTIME AT WWW.NOLO.COM OR CALL 800-728-3555

#### **About the Author**

David Pressman is a member of the California and Patent and Trademark Office bars. He's had over 45 years' experience in the patent profession, as a patent examiner for the U.S. Patent Office, a patent attorney for Philco-Ford Corp., Elco Corp., and Varian Associates, as a columnist for *EDN* Magazine and Entrepreneur.com, and as an instructor at San Francisco State University. He contributed the Patent, Trademark and Copyright entries to the World Book Encyclopedia. He's also an inventor, with two patents issued. When not writing, dabbling in electronics, programming, inventing, or playing his trumpet, he practices as a patent lawyer in San Francisco. Originally from Philadelphia, he has a BS in Electrical Engineering from Pennsylvania State University. He spent his first year in law school at the University of Pennsylvania and completed his second and third years at George Washington University, where he served on the Law Review and received a Juris Doctor degree. He is also active in the general semantics and vegetarian movements. His mother, Mildred Phillips, was also a writer, having composed lyrics for numerous published songs, including Bill Haley's "Mambo Rock."